

## **Evidence of Progress Monitoring**

#### School District of Indian River County #SDIRCStrongerTogether

| Date:  | 10/5/2020  |
|--|--|
| School/Department:   | Oslo Middle  |
| Action Step #<br>and Description:<br>(If more than one action<br>step is evidenced here,<br>please include all action<br>step #'s and a brief<br>description of each.) | Action Step 1.6 - Extended Learning Opportunities for Remediation and Enrichment   |
| Explanation of<br>Evidence:  | In order to extend learning opportunities for remediation and enrichment, Oslo is<br>offering before school, during school, and after school options to students in need<br>of intervention or enrichment. These include before school tutoring for ESE<br>students during Oslo's "home base" period before the instructional day begins,<br>targeted data-driven support in classrooms through differentiation and TA support,<br>virtual tutoring, and after school tutoring for math, reading, ELA, science, and civics<br>provided by certified Oslo teachers as well as Feed the Lambs after school tutoring. |
| Results of Action<br>Taken:  | The expected outcomes of our extended learning opportunities for remediation and<br>enrichment include increased performance in class, on daily assignments, Unit<br>Assessments, and other formative assessments.   |
| Reflection:  | Increased focus on specific areas for academic improvement and targeted support<br>for identified students contributes to a climate of success and growth at Oslo. While<br>not all students will perform exactly the same, ALL students can continue to grow<br>and be challenged academically. With this mindset embedded in the daily fabric of<br>our school, students and teachers are driven to succeed.   |

# FREE Afterschool Program



Tuesday – Wednesday-Thursday Oslo Middle School 480 20<sup>th</sup> Ave SW, Vero, FL 32962 3:00pm-5:00pm

Feed the Lambs Enrichment Program is now accepting applictions for their Afterschool program. The program has two sites located at Oslo Middle School. On September 14th at 6:00 p.m. will be registration & orientation at Oslo Middle School in the cafeteria. Please bring progress report. There will be a mandatory late fee of \$1.00 a minute if you are not there to pick child at 5:00pm. Your children must have homework or need help in improving grades. If not we will not allowed them to participate in the program. Tutoring will start on September 15<sup>th</sup> at Oslo Middle School. Please be advised that the dates are subject to be change and you will be notified of the changes.

For more information Call Kenya May 772 404-9955 or John May 772-501-2617 \*Availability will be limited to capacity of sites\*

# Planning for Differentiated Instruction Worksheet

|                                 | <b>Step 1.</b> Identify Data | <b>Step 2.</b> Analyze Data | <b>Step 3.</b> Begin Plan | ning |
|---------------------------------|------------------------------|-----------------------------|---------------------------|------|
| Group Name:                     |                              |                             |                           |      |
| Who?                            |                              |                             |                           |      |
| Students                        |                              |                             |                           |      |
|                                 |                              |                             |                           |      |
|                                 |                              |                             |                           |      |
|                                 |                              |                             |                           |      |
|                                 |                              |                             |                           |      |
| What?                           |                              |                             |                           |      |
| Instructional<br>Priorities and |                              |                             |                           |      |
| Essential Skills                |                              |                             |                           |      |
|                                 |                              |                             |                           |      |
|                                 |                              |                             |                           |      |
| How and When?                   |                              |                             |                           |      |
| Resources and                   |                              |                             |                           |      |
| Schedule                        |                              |                             |                           |      |
|                                 |                              |                             |                           |      |
|                                 |                              |                             |                           |      |
|                                 |                              |                             |                           |      |

This page can be duplicated to create additional groups.





Tutoring is offered for face to face and virtually through Microsoft Teams appointments.

Sign up by contacting your teacher or guidance counselor.



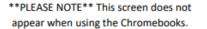
# Oslo Virtual Tutoring Directions

You will start with your Outlook email.

(either from the app in Classlink or from Office 365 in Classlink)

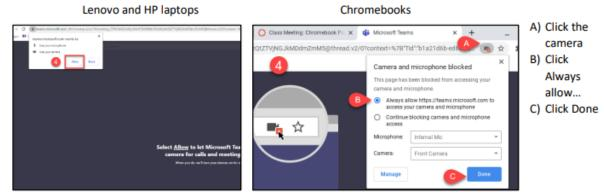
There will be an email from the tutor in your inbox. Follow these directions exactly.

- 1) Click on the meeting link.
- 2) Click Cancel
  - Click Continue on this browser



| 3) Click Continue on this browser   | Qean Kharandi Handi Higi, Vanachima Markin Amarika Markina Mar |
|---|--|
| Class Meeting   | Commission of the Workson app<br>The fire dealings app for the best of requirements  |
| Class Meeting Wednesday:<br>Join Test Class Meeting /Microsoft Teams Meetjoot 0<br>Or Join by dialing +1 830-991-8689<br>Conference ID: 222096635 | How do you want to join<br>your Teams meeting?   |

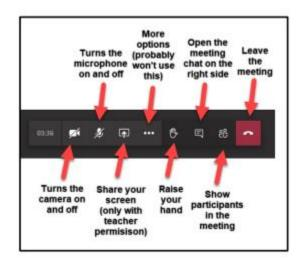
 If this screen comes up (it may not) be sure to click "Allow" for the computer to use your microphone and camera.



5) Enter your name and Click "Join Now". Your teacher will have to "admit" you to the meeting. Wait patiently until he/she admits you. Once your teacher admits you, you will see his/her face or screen, and you are in the meeting.

# Oslo Virtual Tutoring Directions

## Helpful hints about all the options in Teams:



## Troubleshooting:

#### Camera and/or microphone

If you are having trouble with your sound, microphone, or camera, click on the lock at the upper left corner of your browser, and make sure your camera and microphone are set to "Allow".

| Lenovo or HP Laptops   |       |     |  |  |  |  |  |
|--|-------|-----|--|--|--|--|--|
| sams.microsoft.com/_#/pre-join-calling/19:meeti  |       |     |  |  |  |  |  |
| Connection is secure   | ×ze   |     |  |  |  |  |  |
| Your information (for example, passwords or credit<br>card numbers) is private when it is sent to this site.<br>Learn more |       |     |  |  |  |  |  |
| Camera   | Allow | •   |  |  |  |  |  |
| Microphone   | Allow | • n |  |  |  |  |  |
| Certificate (Valid)  |       | 're |  |  |  |  |  |
| 🚯 Cookies (17 in use)  |       |     |  |  |  |  |  |
| Site settings  |       |     |  |  |  |  |  |



#### Can't hear? Make sure the volume is turned up

### Lenovo or HP Laptops



