School District of Indian River County



Joint Plan

District Progress Update – Action Steps & Artifacts January 2021 – March 2021

Joint Plan District Progress Update – Action Steps & Artifacts January 2021 – March 2021



Table of Contents

Joint Plan Section I - Establishment of the Equity Committee	3
Joint Plan Section II - Mentoring of New Teachers and Instructional Staff	39
Joint Plan Section III - Strategies for Recruitment of African American Teachers	99
Joint Plan Section IV - Representation of African American Teachers and Instructional Staff	197
Joint Plan Section V - Partial Unitary Status and Continued Plan Supervision	223
Joint Plan Section VI - African American Student Achievement / Resource Allocation	229
Joint Plan Section VII - Student Assignments	353
Joint Plan Section VIII – Transportation	537
Joint Plan Section IX – Extracurricular	545

Joint Plan Section I – Establishment of the Equity Committee

Joint Plan – District Progress Update – Action Steps & Artifacts January 2021 - March 2021

Joint Plan Section I – Establishment of the Equity Committee

Required Goal: Create an Equity Committee that reports directly to the School Board and shall be responsible for monitoring and documenting compliance with the [August 2018] Desegregation Order and for making recommendations to the Board. *Joint Plan Section I Page 1*

Action Steps

- Advertise a call for applicants to serve as district representatives on the Equity Committee.
- Include the selection of Equity Committee district representatives on a Board meeting agenda.
- Advertise a call for applicants for Equity Committee Chair.
- Include the selection of Equity Committee Chair on the agenda for the first 2021 Equity Committee meeting.

Staff Responsible

D. Moore, Superintendent N. Esplen, Executive Assistant to the School Board

Considerations for Monitoring Progress

- Did the District ensure that the needed district representatives were placed to serve on the Equity Committee?
- Did the District provide support for the advertisement and selection of the Equity Committee Chair?

Artifacts of Actions Taken: Applications for the Equity Committee district representatives, meeting agenda for the selection of Equity Committee district representatives, advertisement for Equity Committee Chair, meeting agenda for selection of Equity Committee Chair, list of individuals serving on the Equity Committee.

Progress Update

The Equity Committee was established following advertisements for applicants to serve as district representatives and the chair for the 2021 Equity Committee. During the Board Business Meeting that took place on Tuesday, January 26, 2021, the two district representatives for the 2021 Equity Committee were appointed. At the scheduled Equity Meeting that took place on February 16, 2021, the chair for the 2021 Equity Committee was appointed by the four Equity Committee representatives and the 2021 Equity Committee was fully established.

The following individuals comprise the 2021 Equity Committee:

- Mr. Kevin Browning, Chair
- Dr. Carol Bristol, NAACP Representative
- Ms. Carol Pindor, NAACP Representative
- Ms. Attaaba Patterson, School District Representative
- Ms. LaVonne Walker, School District Representative

The next Equity Committee meeting is scheduled for Tuesday, March 2, 2021.



Joint Plan Explanation of Artifacts for Action Steps

School District of Indian River County #SDIRCStrongerTogether

Date:	2/17/2021
Office/Department(s)	Office of the School Board Office of the Superintendent Department of Strategic Initiatives & Systems Compliance
Report generated by:	Dr. Christina Jacobs, Director of Strategic Initiatives & Systems Compliance
Action Step (please include the description provided in the District Progress Update Joint Plan):	 Joint Plan Section I – Establishment of the Equity Committee Action Steps: Advertise a call for applicants to serve as district representatives on the Equity Committee. Include the selection of Equity Committee district representatives on a Board meeting agenda.
Explanation of Evidence:	The attached evidence shows the date and information advertising a call for applications for district representatives to serve on the Equity Committee. This call for applications was sent through the District "Collaborator". Additionally, the Superintendent's Workshop Agenda and

Business Meeting agendas for January 26, 2021 in which Equity Committee applications were reviewed and then appointments to the Equity Committee were made are attached.

Results of ActionTwo individuals submitted applications to serve as Equity Committee representatives for the
District. These applications were provided to Board Members for review and consideration
for appointment to the Equity Committee. One new district representative was appointed to
the Committee and one of the district representatives who served on 2020 the Equity
Committee will continue to serve on the 2021 Equity Committee. The two district
representatives serving on the 2021 Equity Committee meeting are Ms. Ataaba Patterson and
Ms. LaVonne Walker.

Reflection/Next Steps: The 2021 Equity Meeting representatives will be selecting an individual to serve as the 2021 Equity Committee Chair at an upcoming meeting.

Equity Committee 2021 Volunteer Application

Office of Strategic Planning & Support Services

Category: General Information

Action Date:

Post Date: 01/07/2020

Focus Area: Focus Area 2: Equity, Culture, & Climate

Department: Department of Strategic Initiatives & Systems Compliance

Contact: Jacobs, Christina

Purpose: Provides district employees the opportunity to apply to serve on the Equity Committee. The application deadline is January 18, 2021.

Briefing:

This notice serves as a request for applications for individuals who wish to serve as district representatives on the Equity Committee. Two employees of the District will be selected to serve as representatives. Please use the attached application below to apply to be a representative on the Equity Committee. All applications should be submitted to Nancy Esplen, Executive Assistant to the Board, no later than 1/18/2021.

The Equity Committee is comprised of representatives selected by the School District of Indian River County and Indian River Chapter of the NAACP. The Equity Committee is responsible for providing oversight and evaluating the progress of the District's implementation of the Joint Plan, as well as making recommendations to the Board to support the achievement of Unitary Status related to the [August 2018] desegregation order. For additional information, the Joint Plan can be accessed at the following link: https://go.boarddocs.com/fl/ircs/Board.nsf/files/BHFRM36E9924/Sfile/IRC-NAACP-Joint-Plan-FINAL-with-signatures.pdf

Has Attachments? True

True = Yes; False = No

Link to WB-239: Equity Committee 2021 Volunteer Application



Tuesday, January 26, 2021 Superintendent's Workshop

District School Board of Indian River County, FL 6500 - 57th Street Vero Beach, FL 32967

Room: Joe N. Idlette, Jr., Teacher Education Center (TEC)

Time: 1:00 p.m.

If a person decides to appeal any decision made by the Board with respect to any matter considered at these meetings, he will need to ensure that a verbatim record is made which includes the testimony and evidence upon which the appeal is to be made.

Governor DeSantis' Executive Order 20-69 expired November 1, 2020. As a result of the public health emergency that exists in the State of Florida arising out of the coronavirus; and in light of the guidelines established by the Centers for Disease Control and the local/state Department of Health for the protection of all members of the community; and in order to continue to perform essential functions in a manner consistent with law and School Board policy, all persons are invited to participate in the following meetings by watching the meetings live-streamed at https://www.youtube.com/schooldistrictofindianrivercounty. For those without internet access, you may come to the meeting location to attend the meetings in person. The meeting room will be set up in compliance with the CDC recommendations that space will be provided based upon social distancing. Additional areas outside the meeting room will be available to watch the meetings on video screens. All individuals attending the meetings in person are encouraged to wear face coverings.

1. MEETING OPENING

A. Call Workshop to Order

2. PURPOSE OF THE WORKSHOP

A. Purpose of the Workshop

3. PRESENTATIONS

- A. Review of The Jimmy Graves Sports Complex Land Donation Mr. Fagan
- B. School Calendar Review Mr. Myhre
- C. Review of Palm Garden Nursing Clinical Agreement Mr. Myhre
- D. Overview of 4th Joint Plan Status Report Dr. Moore
- E. SDIRC Equity Member Application Review Dr. Moore
- F. Review of Equity Committee Chairperson Applications Dr. Moore
- G. UPDATED Review of the Proposed District Foundation Policy Dr. Moore

4. ADJOURNMENT

5. DISCLOSURE

A. Legal Disclosures

6. ADDITIONAL MATERIAL

A. Additional Material from Meeting



Tuesday, January 26, 2021 Business Meeting Agenda

District School Board of Indian River County, Florida 6500 57th Street Vero Beach, FL 32967

If a person decides to appeal any decision made by the Board with respect to any matter considered at these meetings, he will need to ensure that a verbatim record is made which includes the testimony and evidence upon which the appeal is to be made.

INVOCATION: Shortly before the opening gavel that officially begins a School Board meeting, the Chairman will introduce the Invocation Speaker. No person in attendance is or shall be required to participate in this observance and the personal decision of each person regarding participation will have no impact on his or her right to actively participate in the School Board's business meeting.

Time: Immediately following the Review of the Joint Plan Meeting Room: Joe N. Idlette, Jr. Teacher Education Center (TEC)

Governor DeSantis' Executive Order 20-69 expired November 1, 2020. As a result of the public health emergency that exists in the State of Florida arising out of the coronavirus; and in light of the guidelines established by the Centers for Disease Control and the local/state Department of Health for the protection of all members of the community; and in order to continue to perform essential functions in a manner consistent with law and School Board policy, all persons are invited to participate in the following meetings by watching the meetings live-streamed at https://www.youtube.com/schooldistrictofindianrivercounty. For those without internet access, you may come to the meeting location to attend the meetings in person. The meeting room will be set up in compliance with the CDC recommendations that space will be provided based upon social distancing. Additional areas outside the meeting room will be available to watch the meetings on video screens. All individuals attending the meetings in person are encouraged to wear face coverings.

1. MEETING OPENING

- A. Call Meeting to Order
- B. Pledge of Allegiance to the Flag
- C. Adoption of Orders of the Day

2. PRESENTATIONS

- A. Shining Star Award
- B. SRO Appreciation Presentation
- C. Casual for a Cause Salvation Army

3. CITIZEN INPUT

- A. Guidelines for Citizen Input
- B. Citizen Input Form

C. Speakers

4. CONSENT AGENDA

A. Approval of Consent Agenda Items

5. CONSENT AGENDA - Superintendent

A. Approval of the 2021-01-12 School Board Member Discussion Session Minutes

B. Approval of the 2021-01-12 Business Meeting Minutes

6. CONSENT AGENDA - Curriculum & Instruction

A. Approval of Agreement with Palm Garden Assisted Living

7. CONSENT AGENDA - Finance/Purchasing/Technology/Risk Management

- A. Approval of a Donation/Grant 01/26/21
- B. Approval of Financial Statements for the month ending November 30, 2020
- C. Approval of Budget Amendments #3 for the period ending November 30, 2020
- D. Approval to Accept the Donation of Real Property from The Jimmy Graves Sports Complex, LLC.

8. CONSENT AGENDA - Human Resources

9. CONSENT AGENDA - Strategic Planning & Support Services/Accountability & Assessment

A. UPDATED - Approval to Set Public Hearing Date to Adopt New School Board Policy

10. CONSENT AGENDA - Operations/Security/Facility/Maintenance

11. ITEMS PULLED FROM CONSENT TO ACTION

A. New Agenda Item

12. ACTION AGENDA

- A. Review Pulled Consent Agenda Options, if Needed
- B. Approval of Appointment of Two (2) Employees to the Equity Committee
- C. Public Hearing and Adoption of School Board Policy

13. SUPERINTENDENT'S REPORT

A. Report from the Superintendent

14. DISCUSSION

A. Hold for Items

15. SCHOOL BOARD MEMBER MATTERS

A. Hold for Items

16. INFORMATION AGENDA

A. Hold for Items

17. SUPERINTENDENT'S CLOSING

A. Comments

18. ADJOURNMENT

- A. Closing
- B. Legal Disclosures

19. SIGNATURE PAGES & ADDITIONAL DOCUMENTS

A. Citizen Input Emails

School Board of Indian River County Equity Committee Volunteer Application 2021



- 1. NAME: Ataaba Patterson
- 2. ADDRESS: 5535 45th Avenue
- PLEASE INDICATE YOUR PREFERRED CONTACT NUMBERS/EMAIL ADDRESSES: Cell 772-713-8384 Office 772-564-4577 Email ataaba.patterson@indianriverschools.org
- 4. SUMMARY OF EXPERIENCE RELEVANT TO THE WORK OF EDUCATION AND EQUITY:
 - Served students in the district as a classroom teacher, interventionist, and currently serve as an instructional coach to help provide equitable education for all students.
 - Multicultural Coordinator for the past two years supporting teachers and staff in strengthening culturally responsive instruction, activities, and interactions with students.
 - Awarded FLDOE Excellence in Education 2019 for my efforts in closing student learnings gaps.
 - Appointed to the African American Task Force in 2020.
- 5. I am currently employed by the School District of Indian River County. oxtimes Yes \boxdown No
- 6. I am currently a resident of Indian River County. oxtimes Yes \Box No

OATH

"I affirm that I am a resident of Indian River County and have no personal gain regarding the volunteer position for which I am applying. I understand that I will represent the welfare of the students of the School District of Indian River County and will work in alignment with the unified mission and guiding principles outlined through the District Strategic Plan."

Ataaba Patterson

1/14/2021

Signature

NOTE: Please submit your application via mail or email by Monday January 18th, 2021 to:

Nancy Esplen, Executive Assistant to the School Board School Board of Indian River County 6500 – 57th Street Vero Beach, FL 32967 772.564.3200 nancy.esplen@indianriverschools.org

Please be aware that the first Equity Committee meeting is scheduled for Thursday, January 28th at 5:30pm.

School Board of Indian River County **Equity Committee Volunteer Application 2021**



- 1. NAME: Keandra Foster
- 2. ADDRESS: 2570 12th Square SW, Vero Beach, Florida 32968
- 3. PLEASE INDICATE YOUR PREFERRED CONTACT NUMBERS/EMAIL ADDRESSES: Cell 772-360-7545 Email Keandra.Foster@indianriverschools.org Choose an item. Click or tap here to enter text.

4. SUMMARY OF EXPERIENCE RELEVANT TO THE WORK OF EDUCATION AND EQUITY: My experience includes serving, on the district SERT committee, Multicultural Coordinator for ACE 2016-2018, Code of Conduct Committee 2015-2018, Board member for Crossover Mission, SGMS AP from 2018-current, in charge of African American Achievement Plan, overseeing Student Council and Peer Mentoring for African American students. Prior to being an AP, I serve as a Student Support Specialist at Fellsmere and ACE from 2013-2018.

5. I am currently employed by the School District of Indian River County. 🛛 Yes 🗌 No

6. I am currently a resident of Indian River County. 🛛 Yes 🗔 No

OATH

"I affirm that I am a resident of Indian River County and have no personal gain regarding the volunteer position for which I am applying. I understand that I will represent the welfare of the students of the School District of Indian River County and will work in alignment with the unified mission and guiding principles outlined through the District Strategic Plan."

1/7/2021

NOTE: Please submit your application via mail or email by Monday January 18th, 2021 to:

Nancy Esplen, Executive Assistant to the School Board School Board of Indian River County 6500 – 57th Street Vero Beach, FL 32967 772.564.3200 nancy.esplen@indianriverschools.org

Please be aware that the first Equity Committee meeting is scheduled for Thursday, January 28th at 5:30pm.



Joint Plan Explanation of Artifacts for Action Steps

School District of Indian River County #SDIRCStrongerTogether

Date:	2/17/2021
Office/Department(s)	Office of the School Board Office of the Superintendent Office of Communications Department of Strategic Initiatives & Systems Compliance
Report generated by:	Dr. Christina Jacobs, Director of Strategic Initiatives & Systems Compliance
Action Step (please include the description provided in the District Progress Update Joint Plan):	 Joint Plan Section I – Establishment of the Equity Committee Action Steps: Advertise a call for applicants for Equity Committee Chair. Include the selection of Equity Committee Chair on the agenda for the first 2021 Equity Committee meeting.
Explanation of Evidence:	The attached shows evidence of advertising for the 2021 Equity Committee Chair. This call for applications was advertised through Treasure Coast Newspapers on two occasions and on the District's website. Additionally, the Equity Committee around for Expression 2021, in which

District's website. Additionally, the Equity Committee agenda for February 16, 2021, in which the Equity Committee chair appointment was made is attached. The three applications that were submitted are attached, as well as the complete list of the 2021 Equity Committee members.

Results of ActionThree individuals submitted applications to serve as 2021 Equity Committee Chair. These
applications were provided to Equity Committee members for review and consideration for
appointment as the Equity Committee Chair. Mr. Kevin Browning was appointed as the 2021
Equity Committee Chair.

Reflection/Next Steps: The next meeting of the 2021 Equity Committee is scheduled for Tuesday, March 2, 2021.

Treasure Coast Newspapers

PART OF THE USA TODAY NETWORK Indian River Press Journal 1801 U.S. 1, Vero Beach, FL 32960 AFFIDAVIT OF PUBLICATION

SCHOOL DISTRICT OF I NDIAN RIVER COU 6500 57TH ST

VERO BEACH, FL 32967

STATE OF WISCONSIN COUNTY OF BROWN

Before the undersigned authority personally appeared, said legal clerk, who on oath says that he/she is a legal clerk of the Indian River Press Journal, a daily newspaper published at Vero Beach in Indian River County, Florida. that the attached copy of advertisement was published in the Indian River Press Journal in the following issues below. Affiant further says that the said Indian River Press Journal is a newspaper published in Vero Beach in said Indian River County, Florida, and that said newspaper has heretofore been continuously published in said Indian River County, Florida, daily and distributed in Indian River County, Florida, for a period of one year next preceding the first publication of the attached copy of advertisement; and affiant further says that she has neither paid or promised any person, firm or corporation any discount, rebate, commission or refund for the purpose of securing this advertisement for publication in the said newspaper. The Indian River Press Journal has been entered as Periodical Matter at the Post Offices in Vero Beach. Indian River County, Florida and has been for a period of one year next preceding the first publication of the attached copy of advertisement

01/28/2021

Subscribed and sworn to before on January 28, 2021

have mondered

Notary, State of WI, County of Brown

TABA MONDLOCH Notary Public State of Wisconsin

My commission expires August 6, 2021

Publication Cost. \$85,50 Ad No[,] 0004576318 Customer No[,] 1313163 PO #.

of Affidavits1

School District of Indian River County Equity Committee Chairperson

If you are interested in serving as the Chairperson of the School District of Indian River County's Equity Committee and working collaboratively with the Indian River County Branch of the National Association for the Advancement of Colored People ('Indian River NAACP') towards our shared goal of achieving a fully de segregated school system please submit a "Letter of Interest", resume, and volunteer application by Tuesday, February 9, 2021 to Nancy Esplen, Executive Assistant to the School Board at Nancy-esp len@indianriverschools.org. The volunteer application can be accessed at https://go.boar ddocs.com/fl/ircs/Board.ns//Pu blic.Prior to submitting an application, applicants are encouraged to review documents associated with the Joint Plan that can be accessed at: https://www.indianriverschools.org/departments/e quity_family__community_e ngagement. The next Equity Committee Meeting is tentatively scheduled for Tuesday, February 16, 2021 at 5 30p.m at the JA Thompson Administrative Center, Joe N Idlette, Jr TEC. Those who have submitted applications are encouraged to attend All applications will be submitted to the Equity Committee mem bers for review at the tenta tive February 16, 2021 meet ing.

Publish Jan 28, 2021 TCN4576318



Treasure Coast Newspapers

PART OF THE USA TODAY NETWORK Indian River Press Journal 1801 U.S. 1. Vero Beach, FL 32960 AFFIDAVIT OF PUBLICATION

SCHOOL DISTRICT OF I NDIAN RIVER COU 6500 57TH ST

VERO BEACH, FL 32967

STATE OF WISCONSIN COUNTY OF BROWN

Before the undersigned authority personally appeared, said legal clerk, who on oath says that he/she is a legal clerk of the Indian River Press Journal, a daily newspaper published at Vero Beach in Indian River County, Florida: that the attached copy of advertisement was published in the Indian River Press Journal in the following issues below. Affiant further says that the said Indian River Press Journal is a newspaper published in Vero Beach in said Indian River County, Florida, and that said newspaper has heretofore been continuously published in said Indian River County, Florida, daily and distributed in Indian River County, Florida, for a period of one year next preceding the first publication of the attached copy of advertisement; and affiant further says that she has neither paid or promised any person, firm or corporation any discount, rebate, commission or refund for the purpose of securing this advertisement for publication in the said newspaper. The Indian River Press Journal has been entered as Periodical Matter at the Post Offices in Vero B ach, Indian River County, Florida and has been for a period of one year next preceding the first publication of the attached copy of advertisement.

01/15/2021

Subscribed and sworn to before on January 15, 2021

BRACE HERSELLER FOR

Notary, State of WI, County of Brown

TARA MOND. OCH Horay Public state of Wisconsin

My commission expires August 6, 2021

Publication Cost \$82.08 Ad No: 0004556011 Customer No. 1313163 PO#. 02101541

of Affidavits1

School District of Indian River

School District of Indian River County Equity Committee Chairperson If you are interested in serving as the Chairperson of the School District of Indian River County's Equity Committee and working collaboratively with the Indian River County Branch of the National Associ-ation for the Advancement of Colored People ("Indian River NAACP") towards our shared goat of arhieving a fully de-segregated school system, please submit a "Letter of In-terest" and volunteer applica-tion by Friday, January 22, terest" and volunteer applica-tion by Friday, January 22, 2021 to Nancy Esplen, Execu-tive Assistant to the School Board at Nancy.esplen@indian riverschools org. The volun-teer applitation can be ac-created at: https://go.board.doc s.com/fi/trcs/Board.nsfi/Public. Prior to submitting an applica-tion, applicants are encour-aged to review documents as-sociated with the Joint Plan so lated with the Joint Plan that can be accessed at: https/ that can be accessed at: https:/ /www.indianniverschools.org/d (partmentsdepuity_family_ community engagement. The next Equity Committee Meet-ing is sheduled for Thursday, January 28, 2021 at 5:30p.m at the J A. Thompson Admin-istrative Center, Joe N. Idlette, Jr. TEC. Those who have sub-mitted applications are en-couraged to attend All appli-cations will be submitted to the Equity Committee mem-bers for review at the January 28th meeting.

Pub Jan 15, 2021 TCN4556011



Application Deadline Friday, January 22, 2021.

Accepting Letters of Interest School District of Indian River County's Equity Committee for Chairperson of the



Deadline Extended to February 9, 2021

of the School District of Indian River County's Seeking Candidates to Serve as Chairperson Equity Committee

SDIRC SDIRC to Nancy.Esplen@IndianRiverSchools.org Letter of Interest, Application, and Resume For consideration, please send your by Feb. 9, 2021.

Equity Committee Meeting Agenda J.A. Thompson Administrative Center 6500 57th Street Vero Beach, FL 32967

Date: February 16, 2021 Time: 5:30 p.m. Room: Joe N. Idlette, Jr., Teacher Education Center (TEC)

Governor DeSantis' Executive Order 20-69 expired November 1, 2020. As a result of the public health emergency that exists in the State of Florida arising out of the coronavirus; and in light of the guidelines established by the Centers for Disease Control and the local state Department of Health for the protection of all members of the community; and in order to continue to perform essential functions in a manner consistent with law and School Board policy, all persons are invited to participate in the following meetings by watching the meetings live-streamed at

https://www.youtube.com/schooldistrictofindianrivercounty. For those without internet access, you may come to the meeting location to attend the meetings in person. The meeting room will be set up in compliance with the CDC recommendations that space will be provided based upon social distancing. Additional areas outside the meeting room will be available to watch the meetings on video screens. All individuals attending the meetings in person are encouraged to wear face coverings.

The public may offer public comments by appearing in person. Such persons will be asked to maintain a distance of at least 6-feet between each individual. The public may also offer public comments by emailing comments to the following email address: EquityCommitteeInput@IndianRiverSchools.org. All emails must contain the name of the submitter. All emails received by 12:00 p.m., on February 16, 2021, will be provided to all Equity Committee members prior to the meeting and will be appended to the meeting minutes. The public is advised this email address will be used solely for obtaining public comments for the Equity Committee Meeting and should not be used for other purposes or questions.

Equity Committee Organizational Meeting Agenda

- I. Call to Order Mr. Brian M. Barefoot, Chairman of the Indian River County School Board
- II. Historical Perspective -- Mr. Anthony Brown, President, Indian River Chapter of the NAACP
- III. Selection of the Fifth Member to serve as Chair Mr. Brian M. Barefoot, Chairman of the Indian River County School Board
- IV. Overview of Sunshine Law Requirements Catherine Reischmann, Attorney
- V. Overview of Roles and Responsibilities Dr. David K. Moore, Superintendent, School District of Indian River County
 - a. Agenda development, District support, information/data sharing
 - b. Joint Plan District Progress
- VI. Scheduling of Upcoming Meetings New Equity Chair
 - a. Established Timelines
 - i. Submit Fifth Joint Status Update March 15, 2021
 - ii. Submit Sixth Joint Status Update September 15, 2021
 - iii. Presentation of Equity Committee Annual Report November 9th, 2021
 - iv. Submit Equity Committee Annual Report December 15, 2021
- VII. Adjournment New Equity Chair

All meetings are open to the public. Anyone who needs a special accommodation may contact the School District's American Disabilities Act Coordinator at 564-3000 (TTY 564-2792) at least 48-hours in advance of the meeting.

January 20, 2021

Nancy Esplen, Executive Assistant to the School Board School Board of Indian River County 6500 – 57th Street Vero Beach, FL 32967

Dear Ms. Esplen (and Equity Committee and School Board),

Please consider this letter as an application to be the Equity Committee Chairperson for the School District of Indian River County and the Indian River County Branch of the NAACP. I am a long-time resident of Indian River County, having attended schools in the county and was also an employee of the School District. As a former employee I have a command understanding of the workings of the School System as well as a command understanding of equity and what it takes to monitor the working pieces and parts of the Joint Plan (formerly the 1994 Court Ordered Sharpton Desegregation Order).

I believe that it is in the best interests of all to work together root out all vestiges of past discrimination and to meet the agreed-upon goals that will ultimately present the best learning and working environments for all students, teachers administrators and staff. My resume is attached.

Sincerely,

Kevin E. Browning

School Board of Indian River County Equity Committee Chairperson Volunteer Application 2021



- 1. NAME: KEVIN E BROWNING
- 2. ADDRESS: 1186 19TH PLACE SW, VERO BEACH FL 32962
- PLEASE INDICATE YOUR PREFERRED CONTACT NUMBERS/EMAIL ADDRESSES: Cell 772-501-9856
 Email drbrownman42@gmail.com
 Choose an item. Click or tap here to enter text.
- SUMMARY OF EXPERIENCE RELEVANT TO THE WORK OF EDUCATION AND EQUITY: I have twenty years' experience in education that includes: sub teacher, teacher, assistant principal, HR executive director and principal. I also have additional years of HR in municipal government.
- 5. I am currently employed by the School District of Indian River County. \Box Yes \boxtimes No
- 6. I am currently a resident of Indian River County. \square Yes \square No

OATH

"I affirm that I am a resident of Indian River County and have no personal gain regarding the volunteer position for which I am applying. I understand that I will represent the welfare of the students of the School District of Indian River County and will work in alignment with the unified mission and guiding principles outlined through the District Strategic Plan."

Burn 1/20/2021 Signature

NOTE: Please submit your "Letter of Interest" and application via mail or email by Friday, January 22, 2021 to:

Nancy Esplen, Executive Assistant to the School Board School Board of Indian River County 6500 – 57th Street Vero Beach, FL 32967 772.564.3200

nancy.esplen@indianriverschools.org

Please be aware that the first Equity Committee meeting is scheduled for Thursday, January 28th at 5:30pm.

Transforming education to inspire and empower ALL students to maximize their full potential,

 $\sim S$

1186 19th Place SW Vero Beach Florida, 32962 | 772-501-9856 | drbrownman42@gmail.com

Profile

A dynamic and results-oriented professional in Human Resources with superior interpersonal communication skills and 20 years of experience in management to include government and education (12 years HR management experience), training coaching and motivating. Demonstrated capabilities in the following areas of education and human resources management:

- * Classroom Management
- * Curriculum Development
- * * Parental Participation
 - * Employment Law
 - * FMLA/ADA/EEO/WC
 - * Mediation & Advocacy
 - * HR Policies & Procedures

- * Instructional Materials
- * Special Events Management
- * Consultative and Group Instruction
- * StaffRecruitment & Retention
- * Employee Relations
- * Benefits Administration
- * HR Progran1/Project Management

Experience

HUMAN RESOURCES MANAGER - CITY OF FORT PIERCE | 12/2015 - Present Responsible for all aspects of HR to include negotiations with unions (2 Police Benevolent Association units and Teamsters General Bargaining), investigations, rules and regulations and more.

PRINCIPAL - ELEMENTARY SCHOOL | SCHOOL DISTRICT OF INDIAN RIVER COUNTY I 07/2010-07/2015

School Leader - Responsible for school instruction, operation, and budget. Responsible for all hiring of faculty and staff. Responsible for handling constituent's problems and resolutions. Creating a school environment to foster a safe place to learn and grow for students and staff.

EXECUTIVE DIRECTOR OF HUMAN RESOURCES | SCHOOL DISTRICT OF INDIAN RIVER COUNTY | 07/2003 -07/2010

Extensive background in HR Management affairs, (overseeing 2000 employees and 17,000 students) including experience in employee recruitment and retention, staff development, mediation, conflict resolution, benefits and compensation, HR records management, HR policies development and legal compliance; recruiting and hiring of teachers and support staff. Responsible for investigating employee misconduct.

Equity Coordinator - Point of contact for complaints alleging discrimination or harassment on the basis of race, color, sex, national origin, religion, age, gender, disability, military status, marital status, genetic predisposition, sexual orientation or any other consideration made unlawful by applicable federal, state or local law.

ASSISTANT PRINCIPAL-VERO BEACH IDGH SCHOOL ISCHOOL DISTRICT OF INDIAN RIVER COUNTY I 07/2001-07/2003

Assist the Principal in providing leadership, direction, and oversight for the administrative and instructional functions of the school. Supervise assigned personnel, conduct annual performance appraisals, and make recommendations for appropriate employment actions.

TEACHER, MIDDLE SCHOOL GRADES 7-8 I SCHOOL DISTRICT OF INDIAN RIVER COUNTY 11995-2001

Taught a varied curriculum in Business skills, computer lab, and TV production, by preparing lesson plans and developing units for evaluation of student performance. Experience in team teaching and adapting curriculum for various learning needs of students.

Education

208 -

MASTER OF SCIENCE IN EDUCATIONAL LEADERSHIP I JUNE 30, 2000 | NOVA SOUTHEASTERN UNIVERSITY, FORT LAUDERDALE, FLORIDA

BACHELOR OF ARTS IN BUSINESS ADMNISTRATION I MAY 02, 19941

UNIVERSITY OF SOUTH FLORIDA, TAMPA, FLORIDA

Certifications and Professional Affiliations

Florida Department of Education Professional Certificate in Educational Leadership, (all Levels)

Florida Department of Education Professional Certificate in Business Education, (grades 6 - 12)

HRCI -Senior Professional in Human Resources

HRCI -Professional in Human Resources

SHRM -Certified Professional

Phi Beta Sigma Fraternity

From:	Michael Marsh
То:	Esplen, Nancy
Subject:	Equity Committee Chair Application
Date:	Friday, January 22, 2021 8:54:07 AM
Attachments:	Equity Committee Chairperson Volunteer Apolication - 2021.docx

CAUTION: This email originated from outside of the organization. Do not click links or open attachments unless you recognize the sender and know the content is safe.

My interest in this position stems from the over a decade of fighting for equity and unity here in Indian River County and abroad. I have helped champion while obtaining my MBA, justice in the shooting death of Corey Jones which fueled me to fight for body cameras on all law enforcement and was part of this implementation within multiple agencies. I served as Student Government President of Indian River State College which I was pivotal in overseeing equity within our student body. I currently chair a local not for profit called Team Success Enterprises INC in which I am bridging the gap between law enforcement and the community and making sure there's equity with all those that may society mam deem to be hopeless and we let them know that they aren't helpless. I will end with our mantra and what any team should always remember and that's we all have individual uniqueness with team cohesiveness and that it's I am, you are, we are team success!

Sincerely, Michael C. Marsh MBA

Under Florida law, e-mail address is are public records. If you do not want your e-mail address released in response to a public records request, do not send electronic mail to this entity. Instead, contact this office by phone or in writing. This communication may contain privileged and confidential information intended only for the addressee(s) named above. If you are not the intended recipient, you are hereby notified that any review, dissemination, distribution or duplication of this communication is strictly prohibited. If you are not the intended recipient, please notify the sender by reply email and destroy all copies of the original message. The School Board of Indian River County, Florida expressly prohibits bullying, including cyberbullying, by or towards any student or employee. See Policy 5517.01: Bullying and Harassment for additional information.

School Board of Indian River County **Equity Committee Chairperson Volunteer Application 2021**



- 1. NAME: Michael C. Marsh
- 2. ADDRESS: 3156 1st rd Vero Beach Florida 32968
- 3. PLEASE INDICATE YOUR PREFERRED CONTACT NUMBERS/EMAIL ADDRESSES (772) 925-5714 marsh8652@gmail.com
- SUMMARY OF EXPERIENCE RELEVANT TO THE WORK OF EDUCATION AND EQUITY:

I have served as the Student Government President for Indian River State College and also as the County PTA Secretary for Indian River County and currently I am the Founder and President of a local 501c3 Team Success Enterprises INC.

5. I am currently employed by the School District of Indian River County. \Box Yes \Box No No

6. I am currently a resident of Indian River County.
Yes
No Yes

OATH

"I affirm that I am a resident of Indian River County and have no personal gain regarding the volunteer position for which I am applying. I understand that I will represent the welfare of the students of the School District of Indian River County and will work in alignment with the unified mission and guiding principles outlined through the District Strategic Plan."

I do

01/22/21

Michael Marsh

Signature

NOTE: Please submit your "Letter of Interest" and application via mail or email by Friday, January 22, 2021 to:

Nancy Esplen, Executive Assistant to the School Board School Board of Indian River County 6500 – 57th Street Vero Beach, FL 32967 772.564.3200 nancy.esplen@indianriverschools.org

Please be aware that the first Equity Committee meeting is scheduled for Thursday, January 28th at 5:30pm.

Michael C. Marsh

Objective

A position allowing for parlay of demonstrated organization, customer service, communication, and interpersonal skills proven by 5 years of successful, gainful employment.

Profile

Motivated, personable business professional with multiple college degrees. Talent for quickly mastering technology – recently completed Microsoft Office class which included mastering Excel, Access, and Powerpoint.Served as the Student Government President for my college leading all 5 campuses Diplomatic and tactful with professionals and non-professionals at all levels. Accustomed to handling sensitive, confidential records.

Flexible and versatile – able to maintain a sense of humor under pressure. Poised and competent with demonstrated ability to easily transcend cultural differences. Thrive in deadline-driven environments. Excellent team-building skills.

Skills Summary

Office Management	
Report Preparation	
Written Correspondence	
General Office Skills	
Professional Experience	

Computer Savvy Customer Service Scheduling Marketing Front-Office Operations Overseen Employees

Communication: /Presentations/TECHNOLOGY Rapidly learn and master varied computer programs; recently completed Microsoft Office course.

Customer Service/Marketing/Problem Solving Oversee front-office operations and provide impeccable customer service:

DETAIL MASTERY & Organization Manage all aspects of day-to-day operations at the Student Affairs Office at Indian River State College Employment History

Phoenix Rising Wellness Center-Vero Beach, Florida Case Manager 2019 to Present

Kay Jewelers- Vero Beach, Florida Certified Diamontologist

Indian River State College. – Fort Pierce, Florida Institutional Aide 2011 to 2013

SteinMart – Vero Beach, Florida Customer Service & Merchandising, 2007 to 2009

Education

Florida Atlantic University- Boca Raton, Florida

Masters in Business Administration, 2015

GPA: 3.5

Indian river state college – Fort Pierce, FloridaBacherlor of Arts and Sciences, 2012GPA: 3.89/4.0(Four-year degree requiring 120 credit hours.)

Indian River State College – Fort Pierce, Florida Associate's Degree in Paralegal Studies, 2010 GPA: 3.88

Indian River State College - Fort Pierce, Florida

Associate's

P.O Box 691061 Stero Beach, FL 32969 (772) 925-4714 marsh8652@gmail.<u>.com</u> Page 1

Michael C. Marsh

Degree in Criminal Justice, 2009

GPA:3.87

JULIANNA MINOTTY



SCHOOL DISTRICT OF INDIAN RIVER COUNTY

Greetings,

I am sending this letter to make known my desire to serve as the next chair of the Indian River County Schools Equity Committee. I have a unique perspective as an educator, as well as the parent of a child of color, that would make me a tremendous asset to this committee. Additionally, I am a Vero Beach native, and well informed of the unique challenges our community faces. I would bring both expertise as well as a true passion for racial equity to the committee and I am certain under my leadership we could make a tremendous difference, and work towards ensuring fair and equal treatment for all students in this county. I look forward to attending the upcoming board meeting and learning more about this opportunity. Attached is my application as well as my resume.

Sincerely,

OBJulianna Minotty

School Board of Indian River County Equity Committee Chairperson Volunteer Application 2021



- 1. NAME: Julianna Minotty
- 2. ADDRESS: 2250 47th Ave Vero Beach FL 32966
- PLEASE INDICATE YOUR PREFERRED CONTACT NUMBERS/EMAIL ADDRESSES: Cell 773 573 8907 Email teacherjdm@gmail.com
- 4. SUMMARY OF EXPERIENCE RELEVANT TO THE WORK OF EDUCATION AND EQUITY:

I am an educator as well as the parent of a black daughter who begins kindergarten in Indian River County this fall. I have been active in social justice both locally and globally for many years. I have a deep commitment to equity and inclusion on both a personal and professional level. I have a Masters in Elementary Education and am in the process of completing a Masters in School Counseling. I am a native of Vero Beach, and spent time working in schools in Chicago, as well as Raleigh and Durham North Carolina before returning to Vero Beach in 2016.

- 5. I am currently employed by the School District of Indian River County. \Box Yes \boxtimes No
- 6. I am currently a resident of Indian River County. oxtimes Yes \Box No

OATH

"I affirm that I am a resident of Indian River County and have no personal gain regarding the volunteer position for which I am applying. I understand that I will represent the welfare of the students of the School District of Indian River County and will work in alignment with the unified mission and guiding principles outlined through the District Strategic Plan."

__Julianna Minotty____ 1/19/2021 Signature

NOTE: Please submit your "Letter of Interest" and application via mail or email by Friday, January 22, 2021 to:

Nancy Esplen, Executive Assistant to the School Board School Board of Indian River County 6500 – 57th Street Vero Beach, FL 32967 772.564.3200

Transforming education to inspire and empower ALL students to maximize their full potential!

32

nancy.esplen@indianriverschools.org

Please be aware that the first Equity Committee meeting is scheduled for Thursday, January 28th at 5:30pm

Julianna Minotty

773.573.8907

teacherjdm@gmail.com

MAT NC State University

BS Skidmore College

K-6 Certified (NC) Bilingual (Spanish/English)

Chi Sigma Iota Honor Society, National Society of Leadership and Success

The Adoption Mentor LLC Sole Proprietor

Counseled pre-adoptive and adoptive families to help them make the best choices in their adoption process. Selected as a recommended provider by Adoptive Families Magazine. Served as a staff writer for Adoption.com penning adoption-related pieces 3 to 4 times a month.

Brainfuse LLC

Part-Time Online Tutor and Editor

Edited papers for students in grades 6 through graduate school Tutored students online grades 3 through 12 in language arts, reading and writing Specialized in ESL students

Mangum Elementary Durham Public Schools 5th Grade Teacher Taught all subjects to a 5th grade class of 23 students, including several with IEPs and ESL students.

Served on the Faculty Technology Committee, helping to implement and train teachers to use a new grading software system. Voluntarily served as stage manager for annual school play.

Leesville Road Elementary Wake County Public Schools Long-Term Substitute Teacher Substituted for a 4th Grade Language Arts teacher for two months. Reviewed content and worked on test preparation skills for the EOG Language Arts Test

January-May 2014

Leesville Road Elementary Wake County Public Schools Student Teacher

Taught Language Arts to over 50 students, also taught Science and Social Studies to my homeroom class of 26 students.

Voluntarily attended the 5th Grade class trip to Washington, D.C. Created a workshop for female students and their mothers that addressed the issue of academic self-confidence. Voluntarily served as stage manager for the spring school musical.

Summer 2011 and Winter 2012

Cross Cultural Solutions Volunteer Teacher

Spent 6 weeks (cumulative) volunteering in Cartago, Costa Rica. Worked in a transitory home for Costa Rica's state child welfare agency. Taught and led educational and recreational activities for up to 15 children at a time, ages ranging from 1 to 13. Many of the children in the home had experienced severe abuse and neglect, and suffered from physical, emotional and mental disabilities as a result.

Education

1999-2003 Skidmore College Saratoga Springs, NY Bachelor of Science-Theatre

2004-2006 Columbia College Chicago, IL Master of Arts-Arts, Entertainment and Media Management Focus in Performing Arts Management

2012-2014 NC State University Raleigh, NC MAT Elementary Education K-6 Certified

2018-2020 Capella University MS School Counseling (in progress)

Additional Skills

Red Cross First Aid/CPR Certified. Early adopter of new social networking technologies, and an avid writer. Comfortable with most "smartboard" software. Loves Music, Art, Theatre And Film. Native Spanish speaker, familiar with Italian and Latin. Mac and PC proficient. Knowledgeable in Microsoft Office Suite applications including PowerPoint and Excel.

References Available Upon Request

Members of the 2021 Equity Committee Committee Membership Finalized – 02/16/21

- Mr. Kevin Browning, Chair
- Dr. Carol Bristol, NAACP Representative
- Ms. Carol Pindor, NAACP Representative
- Ms. Ataaba Patterson, School District Representative
- Ms. LaVonne Walker, School District Representative

Joint Plan Section II – Mentoring of New Teachers and Instructional Staff

Joint Plan – District Progress Update – Action Steps & Artifacts January 2021 - March 2021

Joint Plan Section II – Mentoring of New Teachers and Instructional Staff

Required Goal: The District will continue its plan and practice of welcoming and providing a professional environment for its employees, including African American employees of the School District and its schools. Each school will have a Professional Development (PD) Council representative on site who offers new teachers support, and each new teacher will be provided with a mentor who also works at his/her school, and the mentoring program will be tailored to meet the individual needs of each new teacher. *Joint Plan Section II Page 3*

Action Steps

- Electronically send a survey to all African American teachers participating in the STARR program to gather feedback on teacher needs and experiences.¹
- For surveys not returned electronically, enlist mentors of new, African American teachers in individually asking survey questions to their mentees during mentorship meetings to gather feedback.¹
- Review survey feedback from mentees as a PD Specialist Team and provide a summary of observations and any needed recommendations to mentors.²
- Conduct a New Employee Orientation at the start of the second semester for those hired after the start of the school year.
- Conduct classroom observations and provide feedback to new African American teachers.¹
- Provide professional development for new teachers based on identified needs observed in the classroom visits.

Staff Responsible

R. Myhre, Assistant Superintendent of Curriculum & Instruction C. Lord, Director of Educator Quality

T. Beckham, Professional Development Specialist

Considerations for Monitoring Progress

- What percentage of new, African American teachers provided survey feedback?
- How satisfied are new, African American teachers with their mentorship experience?
- Were any recommendations likely to positively impact mentorship supports made based upon the feedback provided?

Action steps also support the following recommendations made by the 2019 Equity Committee:

¹Documentation showing that African American teacher mentoring pairing is active and effective.

²Strategies used to ensure that mentors are culturally competent and open to diversity present.

Artifacts of Actions Taken: Mentorship Survey, Survey Results Disaggregated by Race, summary of observations and recommendations from survey feedback (summary pending).

Progress Update

The District continues to provide a new teacher mentoring program for all new teachers (0-3 years in the District) to ensure ongoing supports for new teachers. During the New Teacher Orientation that was provided on January 27, 2021, new teachers were introduced to the mentoring program, as well as information on instructional routines and equity. A total of 28 new teachers attended the New Teacher Orientation in January with 25% of the attendees being African American. Incorporated into the supports of the District's teacher mentorship program, feedback from participating African American teachers is gathered through surveys over the course of the year to tailor mentorship experiences to the needs of new, African American teachers. For the most recent mentorship survey sent during the last quarter, 68% of new, African American teachers submitted a response to the survey, as compared with 60% of non-African American teachers. Needs identified are placed on Mentor Logs to assist mentors in tailoring individual supports. Primary needs identified through the surveys revolved around continued support in building instructional skills and supporting student needs. A

general theme identified was that mentees found their mentors to be supportive and helpful. As of February 23, 2021, 100% of the new, African American teachers participating in the 2020-2021 mentorship program have been retained.

Currently, 12 African American teachers participate in the District's Professional Development Certification Program (PDCP), which represents 34% of the participants in this program. Teachers in the PDCP program are new teachers. During February 2021, the PDCP coordinator conducted classroom observations of 92% (i.e., 11 out of 12) of the participating African American teachers. Based upon these observations, feedback was provided to African American teachers to support ongoing professional growth.

		Rates for New, African An n the SDIRC New Teacher Retrieved 01/27/21	Mentoring Program	
Cohort	African American Teachers Participating (#)	African American Teachers Retained (#)	African American Teachers Retained (%)	Overall Teacher Retention Rate (%)
2019-2020	19	18	95%	90%
2020-2021*	27	27	100%	96%

*As of January 2021



Joint Plan Explanation of Artifacts for Action Steps

School District of Indian River County #SDIRCStrongerTogether

Date:	2/19/2021
Office/Department(s): Office of Curriculum and Instruction/ Department of Educator Quality
Report generated by	Colleen Lord, Ed.D. and Terri Beckham
Action Step (please include the description provided in the District Progres Update Joint Plan):	 Joint Plan Section II – Mentoring of New Teachers and Instructional Staff Action Steps: Electronically send a survey to all African America teachers participating in the STARR Program to gather feedback on teacher needs and experiences. For surveys not returned electronically, enlist mentors of new, African American teachers individually asking survey questions to their mentees during mentorship meetings to gather feedback.
Explanation of Evidence:	The data for the African American teachers has been disaggregated from the non-African American teachers. The survey link was provided to 22 African American teachers and 87 non-African American teachers. 15/22 (68%) African American teachers submitted a response within the designated timeframe. Of the non-African American teachers, 52 teachers (60%) submitted a response within the designated timeframe. Teachers were given ten days to complete the survey, and multiple reminders were given before the survey closed. For those that did not complete the survey, mentors were provided the list of questions on the survey, so that they could extrapolate that information. Needs are placed on the Mentor Log in the needs assessment box.
Results of Action Taken:	Mentors have been provided a copy of their specific mentee's survey results as to tailor individual support for his/her teacher(s). This level of support based on identified needs will allow teachers to move forward with learning best teaching practices. The STARR Program coordinator, Terri Beckham, reiterated to mentors in an email that district level support is available to them as they support their mentee(s).

Reflection/Next Steps: This survey is an effective way to stay connected to the needs of our teachers. It provides mentors with tangible information on how to support their new colleagues. Mentees are pleased with the level of support they are receiving at the school level. The support is tailored to each African American teachers' needs, and time is not wasted on content that is not pertinent to the new teacher. We will continue this practice each quarter of the school year. Mentors will be afforded an opportunity to participate in professional learning centered around how to best support and nurture their mentee before the conclusion of the school year.

White support world be to drug turner world be to drug drug upper	Nothing at the moment Nothing at the moment	We norm. Check in to make sure I don't have any questions and if there is something he thints of that may be beneficial to me to let me know.	No additional support needed	Continue to be available when I need any guidance and continued practice completing teston plans and creating rubrics. Metping come up with	new, appropriate Intervention pieces for this student.	None She gives me help	Strategies for Jugging so many different components during my class time.
What type of professional development/urpour would the bee offension your doil to prove	Nothing at the moment	Possibly just assistance with bividing them up. to the rest of the kids level. Ive been doing some due stuff like making stay after for making stay after for been very beneficial for them and me.	Professional development that deals No additional support with teaching adults meeded	PD's creating a rubric.	Kagan while social distancing.	Phonics	Regular phone/in person meetings
r Winn ar cont chiliteta i nen me yoo Ganga i an	l am not facing any challanges	My new challenges now is the new students that are coming in and the fact most of them are extremely low.	None	Attendance and student engagement (slikeping). PD's creating a rubric. 1 have a student that is extremely behind their	classmates and is not responding to intervention.	None	It is challenging trying to hats during my 30-35 minute class periods. I want to make sure im foculting on evry students needs, instruction, and classroom management. Regular phome/in all at the same time. person meetings
where a second s	I will continue to ensure that my students succeed by coming up with fun and creative weys of learning.	My area focut is porting the standards, learning goals, task, and Essential Quastion, he been getting help from the math coach and this has helped tremendously.	Incorporating more hand's on activities in lessons to facilitate student learning	Continue with our PLC, Cultural Responsive Teaching and the Brain and continue developing rubrics for the unit.		continue working on phonics	I want to work on making the most of my classroom then I want to spend time working on SEL classroom measement, formative making my lassora making ma and engaging.
Prink about the was of chose about the was of cut the bod mana weeks thow have you prown in this must	I feel that I really pushed myself to come up with a great curriculum for my students.	I don't have as many questions to asked about things because of me being to new and not really know where things are or how to do certain things.	,	I have learned how to complete a IPOP and lesson plans.	ş	Yes	I have shown Insprovement in the area of diastroom management.
05 you have a set up based outmore? If its, project scherching has outed beit.	John Martin	Yes his name is Raiph Vaughn	Latonya Ross	Annmarie White	Sharon Keeley	Sharon Keeley	Diance O'Connor
Vuhary Gaz 1 and	Marine Science/11th and 12th grade	Algebra 1/9th	Adult Education	All grades 8-12	Kündergarten	2nd	Munic K-5
tehon		VBHS/ FLC	Treasure Coast Technical college	Alternative Center for Education	Vero Beach Elementary School	VBE	Beachland Elementary
Kannok	3						
Kim	2	<u>۾</u>	Ū.	10	8	C*	2
angletion tires	509-0Z TZ/9/T	0.44.61 12/1/1	1/8/21 11:32:0	01:50:51 12/11/1	1/11/21 16:17:56	1/11/21 19:33:4	פרידיא נג/נו/ו
6		~	-	*	•	9	

instrumental in keeping up with my needs as they arise. I will continue to keep her updated and she estures to supply me	ensures to uppay me with the strategies and resources that are helpful for the particular . situation.		Helping me with differentiation so I am able to accommodate each student.	Studying and certifications	Ter 3 support	We are committing to leasing with the frequency of our weakly meetings. Right now meetings. Luct that changes daily.	She help me with everything	Ashley provides me with training during planning time and we collaborate telephonically after hours.
Differentiación	strategies and Easay writing and Reading strategies for purposes of increasing FSA scores.	Mr professional development is great right now	Tam not sure	Getting one on one assistance to test strategies and studying the GKT and Professional Development	more ESE training	Right now I cannot think leaping with the of anything, I am also frequency of our management of anythink to management of anythink but that behind the scenes work. changes daily.	helping to study for ESE. She help me with Certification everything	Breaking down the standards so that I know exactly what to teach.
	. None at this time.	No challenges	Time management	None really.	PODE	I have a new set of students for the current semester. Right now I am Starting cover in building connections with students and having more students than last semester.	Some areas i focus in is relationship building with students and having them do work for other teacher.	Getting to know the ends and outs of the standards and adhering to time frames.
I choose yo continue with the area from the last quarter. I would like to continue my education in the	Marzano protocols and deliberate practices for my upcoming evaluation expectations. None at this time.	Keeping all students engaged in activities	Differentiation	Completing my all certifications completing the ACP program or getting caught up.	continue from 2nd quarter	Modeling assignments, explaining assignments, and providing relatable examples I realized at titudents to come with previous knowledge without checking first. Once I provided an explanation and chowed an asample they understood bettee.	The area of growth I would like to focus on its scheduling and test.	Standard based Instruction and time management.
	2	I have grown substantially as a teacher with making pure all the students stay engaged in activities	I have become better with choosing resources for lessons	I have grown slightly, I am still struggling with balance between getting certified and maintaining the classroom.	Introducing my Learning continue from 2nd Targets more effectively quarter	I adjusted to the 100 minute blocks by the end of the 2nd of nine weeks. I took the PD on the different phases of the class (I Do, We Do, Yore Do), and really focused on planeing quality tessons.	I think I have grown be being more prepared for The area of growth I the leasons I have to would like to focus o teach. scheduling and text.	New teacher entering my 2nd week.
	Kathleen Wilson	Corla	Yes, Betty Barth	Yes. Robert Cuddle beck	Cherryl Hoyt	I adjusted to the minute blocks th end of the 2nd, weeks. I took th the class (I Do.) You Do.), and re focused on plan Dawn Bennett-Campbell quality tessons.	Ainsley Seeley	Achiev Bangert
	8	Elementary PE	R	8th Grade	-	Economics and African American History/ 12th Grade and 10-12	ESE 7th	Math-Science/4th
	ACE	Tressure Coast Elementary	VBE	Osio Middia School	Sebastian Elementary	Vero Beach High School	Storm Grove Middle School	Beachland Elementary

Beckham, T
erri
Thu
11/5/2020
8:47 PM
To: White, Annmarie; Wilson, Kathleen; Clement, Laura;Libby, Amanda; Hand, Sherrilynn; Kelly,
Margarett; Vollbracht, Leo; Ragley, Elaine; Hollinger, Brett; Cuddeback, Robert; Smith, Lyn; Byrd, Brandi; White
Sherry; Roux, Joanna; Cairl, Cole; Reese, Marsha; Chavers, Mary; Preziosi, Barbara; Brickles, Rose; Klein,
Sharon; Pinkney, Elizabeth; Buchweitz, Brenda;Kaser, Diane; Hall, Michael;Funnell, Michelle; Celesti,
Sandra; Holmes, Michele; Nathaniel, Shana; Coppola, John; Seeley, Ainsley; Council, Nadine; Harris,
Caitlin; Nasci, Maria; Sanders, Angela; Weese, Kimberly; Davis, Jennifer;Keeley, Sharon; Tuck, Robyn;Decker,
Roxanne; Hiller, Mary;Potter, Jennifer; Wingate, Jonnette; Martin, John; Gaddis, Linda; Vaughn,
Ralph;Hoekzema, Paula; Lewis, Richard; Bennett-Campbell, Dawn; Castillo, Danielle
Cc: Lord, Colleen

Good evening school-based mentors.

I sincerely hope you are having a wonderful week! TGIF!!!

You are receiving this emailbecause your mentee(s) did not respond to the Second Quarter New Teacher Needs Assessment Survey. At this time, the survey is closed, but your new teacher's answers are still important.

We are kindly requesting your assistance. During your next meeting with your mentee, could you please ask him/her the following questions? From there, he/she will type in their responses in the top box of the Mentor Log.

- Think about the area of growth you identified after the 1st nine weeks. How have you grown is thisarea?
- What area of growth will you focus on during the second quarter? Please describe the need in detail. You may choose to continue with the same area from last quarter.
- What are some challenges, if any, you are currently facing in the classroom?
- What type of professional development/support would be beneficial to youright now?
- What support would be helpful from your school-based mentor?

Thank you so much for supporting your colleague(s). You are making a difference!

Should you have any questions or concerns, please don't hesitate to reach out. We arehappy to help in any way we can. :)

The Department of Educator Quality

What appear similar to Petrofort from your	She is already a rock tair who guides, supports, and encourages!	Confinue support currently given	My school-based mentor is great and is ahways willing to help in anyway she can.	Examples of how she differentiates and ideas on how I can do it.	FSA prep and administraring process.	Continue to work on the use of technology in Continue to be available the disconcer	ve support. None-she is great. If I have a question I ask her.	Support in data	My mentor has been great. A continuation of the support already provided should be sufficient.
Minist Nor- of Professional Let alignment/uspatieWhat =_ppears an secontribe percentings usFacility fram your	Ther 3	it Behavior/Discipline	Teaching strategies specific to COVID or y teaching strategies to prepare us for life after COVID.	Trainings on differentiation,	FSA prep		HELP passing my business 6-12 test so 1 can obtain my professional certification and keep my job. 1	Grade and data support.	Working with Students with ditabilities
ne a) Mittarace come chair menta di angla ana sou kachegia mitia	Delegating classroom jobs	COVID protocol compliance from the students at time difficult Behavior/Discipline	COVID restrictions really limits what you can do in the classroom.	Planning for differentiation.	The only challenge i am How to best prepare my facing is the stress of students for FSA. How the scores of my to administer the FSA. students.	Addressing the different Addressing the different more interactive lessons with students returning and student to the classroom from vortual intervection.	large classes (35 kids)	Data analysis	I have a extremely high number of students with disabilities compared to General Education
What reads of growth What reads of growth well you focus to do into the hind growth read area of the set of growth you find the for the of the set of the set of the for the focus of the set of the set of the focus of the set of the set of the set of the focus of the set of the set of the set of the set of the focus of the set of the set of the set of the set of the focus of the set of th	Student Engagement	ş	I would like to try and do more group work in class, but with CDVID I don't recessarily know how to do that with all the restrictions.	Differentiation		I will be focusing on more interactive lesson and student engagement.		Deta analysis	Continue to keep engegement level up. I would like to have my newly transitioned students to make similar gains.
What are a digram of the second of a weat you obtain the area of Plana of additionation of the character you addressly the second of a second you for the 20 and the second character (some and the second you good the second of the second second the second second second second second the second secon	Taking baby steps	Continuing to develop interactive and engaging lassons for transitional classes	I have grown in my understanding of various technology formats, especially Edgenuity.	I have seen smoother transitions between classes, and have more time in the blocks.	My area of concern was creating lesson plans, I do feel file 1 a have grown in this area.	I have included online programs in my brick and montor classroom instruction.	confident	Decent	By keeping up student engagement, i have seen an increase in performence
On vour have a school based mustore if any other among high er	Kimberh Morrow	Trich Perakes	Cheryl Campbell	Teresa Baird	Rebecca Borchardt	Micole Biggs	Paula H	Mrs. Roux	Rebecca Borchardt
Suiti Serié tanel	Kindergarten	7th & 8th Science	Social Studies / 6th Grade	Science/ 8th	Pre	R	D.I.T., Marketing 1, Marketing 2	6-8 ELA	4th Math
· tood	Liberty Magnet	SAMS	Oslo Middle	Indian River Academy	Vero Beach Elementary School	Indian River Academy	VBHS FLC	Oslo Middle	Vero Beach Elementary
Country									
(mm)	19-30	19:40	21:14	1159	6272	5:55.5	6.32:	6:39:	*659
and upper participation .	1 1/6/21 19:50	2 1/6/21 19:40	3 1/6/21 21:14	4 1/6/21 21:59	5 1/6/21 22:29	6 1 <i>1/1</i> /21555	-26-3 TZ/LT 6	8 1/7/21 6:39:	-659 TZ/LY 6

Continue weekly check.		She's doing awesome	with helping me with	the things I need help with.	Tips and tricks	My mentor has been very supportive. We	and anything I need or	have a question about	she is always ready to another and economic	Continuing with her availability to guide me.		possibly-other than	that, I feel like I am off	to a good start this	semester.	l feel very well suppoted.	Continued support	when needed. She has	very fortunate to have	such an involved and	highly skilled mentor.		Meeting Monthly
	Project-Based Learning	Time management, anything relating to	dealing with difficult	students, and small group instruction	stations	I think that I would benefit from more frowledge on ESOL for must unders who as	making gains, but I	always want to know	what more can t be doine for them	Continuing with the support that I have				Art education related	GEOUSSIONS	additional time in the day to complete the Beacon course _; } 1 am SO CLOSE!				Help with	Differentiation		Engagement
e i am strugging with fitting everything into	one day.		3823 A. S.	Behavioral issues with specific students	N/N	2			time management	Attendance		÷.		110	W/M	classroom setting ti going well	None at the moment,	just trying to do better	lessons to keep the			More students in class coming from Virtual	School
	students.		f My next area is	consistent 12 instruction.	Planning with purpose	I would like to see/work for growth in time management. This is due to the fact that i tend to have to take work home with me. I would like to work on would like to work on			by wanting to get it done all in one day.	Providing deeper engagement opportunities for my students.	Continue with working	find more engaging art	projects that are	relatable to my	NUMBER OF T	Organization of leason plans and presping. Excited to be in the 3rd year. Feets like I am classroom getting a better system. going well	Differentiation is the area I will focus on in	the 3rd nine weeks. I	good differentiation	that still keeps the class	on the same timeline.	76	Engagement
I have gained more confidence with parent communication as well as with time	management.	Yes, I have grown alot in	terms of my centers and My next area is	centers time management	, şe		I believe I have grown	significantly in the area I	identified last nine weeks.	ų				Lesson clannine	Summed Lines	Have made great bonds with students!		Tes, I have found	engagement strategies	that have been	successful		Yes
00 81	Shawin Comway			Yes- Amanda Libby	Jennifer Davis				Brittary Stolumann	Angela Sanders				Lina Presti		Dr. Butter					Mrs. Roux		Alex Condejas
	ELA 3rd/5th			Fest Grade					4th grade/Neading and Writing	ESE Oth grade				Art/6-8		Nurring Assistant 11-12 Dr. Butler					6,7,8		
	Vero Seach Elementary			Feitsmare Elementary	TCE				Fellamere Elementary	SGMS				Gifford Middle School		SHBA					Otilo Middle Schoo	there thereast	
00-2-12/2/1	Part 1 19/1 /1			1/7/21 7:37:	1/7/21 7.48:				1/7/21 8:03:	1/7/18 8-32.4				1/7/21 12:05:5		1,7/71 12:59:1				and the set of	1/7/21 15:01:4	1/7/21 15-22-4	
9				Ħ	a				8	*				15		16					17	1	
																						18	

	My school based mentor is sharps reaction with my available for support, so reading endorsements. There no issues there	How to decide how high to set expectations for my students. I don't want to set the bar unrealistically high, but I don't want it too low either because I know they'll take adventage of that.	Continuing our work together, as we have been.	l only reed EXE support to help me with those kids.	A little one on one training on some technology apps
		Support with managing the behavior of trude 1 and/or disrespectful students.	Mone professional development days to plan with teams.	Right now, I need to find a way to help my ESE students to stay calm and focus.	Behavior modification
	The main challenge is to maintain a clean and hrighenic classroom during co-vid.	Overwhelmingly large class sizes. It is already difficult with a function multitude of ESQ, and Support with managi ESE in one class, let the behavior of rude alone when there are 31 and/or diverspectful students in the class. students.	Continuing to complete my requirements At times students can More professional toward my professional become unmotheted to development days to certification. try their best. plan with teams.	In the classroom, I am facing some behavior problems because I have a lot of ESE students.	Behavior management and new technology
	My growth area will be continuing from the previous quarter.	I would like to challenge the students more. I am realising they are capable of more than they want me to believe.		I will focus on the feedback because it works.	Bettar using technology and being able to prevent student outbursts and behavior in class
I have been able to	identify new educational web sites (4.8. Education.com andTeachrourmonater oread.com) and been able to incorporate them into my daily classroom activities for my students. Very Productive!	I actually utilized more of my resources to help with classroom management. In the first quarter I was too first quarter I was too but now i have actually utilized them and now i know how to and know that they work.	The been able to adjust my schedule and maximize my time with my students one-on- one and within small groups.	A fot of my students had improved because i always give them settlaset about their work. So, they always have the opportunity to 1 will focus on the fit their mittakes and feedback because learn from them. works.	2
	Margaret Graffweg	Diane faser	Debbie Smith	Brandi Byrd	Ms Browning
	Grada 6-8 ESE (IND)	JOth Grade English 2	33	7th Grade Math	6 and 8
	Gifford Middle School	Sebastian River High	8	Osio Middle School	Gifford Middle School

	My mentor has continued to provided relevant resources and is information and is available for my questions. This is all helpful support.	Continued guidance and feetback on my IEP writing skills.	Continuing weekly check-ins	Tools and or suggestions to improve student learning while managing classroom behaviors.
	l am looking forward to an upcoming professional development for AAC.	4	frail group	Classroom behavioral support.
	I do not currently have any major challenges. Weekly SLP meetings help to answer any questions and resources. support and resources.	I cant thick of any challenges at the mornert.	NONe	Student behaviors and the disruptions it is placing on student learning.
In this third quarter I will continue focusing on applying what I learn in graduate school to my daily therapy session during this quarter I will focus on specific phomological techniques during	이 같은 것이 같은 것이 같은 것이 같은 것이 같이 같이 같이 같이 같이 많이	I am going to focus on the area of digital resources for the third quarters that in in perfordiar. I have just begun at looking at math supplemental interactives that will work with my emartboard but also be equality for my stratention span.	I would like to focus an my teacher station during small group. I am wanting to try meeting with went to every day, so I want to do cus on the process and the resources I will be using.	Chastrooms management: management: the provincement betweeners and terming environment the disruptions it is amount classroom backing on student disruptions. basming.
I have continued to make growth in areas related to therapy assiston management and schedding. I have implemented different strateges for individual	students to encourage attentiveness and progress and progress and continued to have effective activities that are individualized to EP communication goals.	I identified the area of data collection. I have learned a more efficient and central way to track and recuts, and Unify results, and Ready information.		ų
	Jonnifer Schneller at Wabasso School	Laurie Fletcher	Jernifer Morrow	Mrs. Lewis
	Speech and language therapist	394 ESE	PK	6th World Cultures/7th Oves
11	Cirus Bernentary School	Siendale ELEM	Dateola Magnet School 3rd	ebastian River Middle chool

		Planning and going Harmony website Datmony website Dogsther during our weekly meet is very helpful.	My mentor is always there for me whan I need questions arswered on help with correcting. I think that if necesiving plenty of help from her.	He continues to help me with APWH.
Lattend mindset mondays, special area team meetings, art teacter meetings, art. However (theil like i need more time to meet the district. They though a Autoconter of boold		Currently I am working on implementing antiford harmony activities into my lessons. The cultural arts team at my school has also decided to has also decided to has also decided to reselv.	(would like another PD on the Achieve 3000 program.	None
As stated above i have not finished above i have not finished an many projects as I avould like to have finished by this time of vear. I need to therage my lesson/teaching style so fican finish projects in a more firmly nonner.		Some groups of students are very competitive and have a hard time showing sportumanship during game play.	One challenge i've faced It finding a consistent exekty tcheden for my students now that we are doing a and b days.	Lots of students coming back from virtual with little knowledge of US History
l am going to continue improving or changing my organizational skills		Community in the classroom		I will continue to work on APWH.
to continue improving my cognitizational skills, i think live actually gone down in my improvements in this area so my goal is to make up for this slack in the third quarter. My eccord goal was to improve classroom management and procedures. This provious week I had one of my most successful weeks with a class I lowe star of my most works at part I met with heir classroom teacher and classroom teacher and	Implemented the same behavior management procedures and i saw major positive changes happen. I felt like I really surpassed my own goal in that situation.	I think my classroom management skills have improved since the first semester. I have been able to find routines and procedures that my proceedures that proceedures that	I've grown in the area of differentiation: I've befin and to find/create assignments that are best suited each student's abilities. This was a challenge when it i will continue to work was a challenge when it i will continue to work was a challenge when it i do believe hor add tudents but I now feel that I've successfulty that I've successfulty that Pive successful	yes I am learning much more about AP World I History
	Rose Brickles-Daley	Amy D'Albora	Denielle Castilo	yes, Mr. Infanson
	ks art	Physical Education	Access Explan/9-12	Social Studies
	8	indian River Academy	fero Beach High School	ebastian River High chool
	1/9/21 16-5 <i>1</i>	×12-11 12/11/1	1/11/21 14-48-5	8:85#1 12/11/1
	2	R	2	n v
				51

Providing clear feedback, relevant recomplex, helpful resources, check-ins ()	None is needed at this time, i do beleve that December was my last meeting. I'm complexing this form because it was sent to me but I don't think its necessary to include me going forward. Thank you!	The support she already gives!	Support with allit the behind the schemes teacher stuff. How do you leave? I all straight n Nicole??!	Continue the awesome support have received a since I started Arahzing data to group
hy Anything math/science based	at 1 con't think of any at this time.	Center ideas	PD on Kinder Instruction	Lesson planning/ Continue the a Effective classroom support I have engagement techniques since I stanted Analyzing data
Not enough WG time for students to master standard(s) before Unify assessment(s), Keeping up with peoing guide.	We have little time in our room to do all the things that need to be done within the time allotted to do them. This is out of my control and i know COVID has affected this. I'd like specials to return to their classrooms so teachers can work during our planning time.	f Ensuring we wash our hands / keep hands away from masts as much as possible	Some challenges that are apparent this year are large deficits between children that tatated in August v., later in the year. Undergartners that we're present for ABC performing better than those that are trying to learn the applicate still. I be none the roome the room.	Adjusting to block schedule with lesson planning
Implementing 5G (stations) in order to provide my students with sufficient review necessary to master previous standards.	I don't remember the area I identified for growth however I do feel i have grown in my beel i have grown in my W team with leason with Mission the time. I've had small group plans or things to the time. I've had small group plans or things to the time. I've had small group that are done outside of and are on level with that are done outside of and are on level with that are done outside of and are on level with that are done outside of and are on level with that are done outside of and are on level with that are done outside of and are on level with that are done outside of and are on level with	In the third quarter I will focus on implementing new centers and small group activities for my students	1 am going to focur on my small groups and being able to manuge the class at the same time.	Time Management/Lesson Plan Development Using the new data I have: organiting
Implementing SG (stations) for spiral review	I don't remember the area I identified for growth however I do feel I have grown in my ability to teach and help my team with lesson plans or things on the "to do" fist and keep pose with all the teaching teaching	I have become stronger in classroom management by following routines daily and watching my students comfortably follow tham	I feel like I have made prowth in adapting to my students needs and I i am going to focur on have been able to my amail groups and establish better being able to manues disseroom routines and the class at the same procedures.	Yes Deciding what centers to incorporate for the week, organizing students in small group and planning small group lessons
Jessica Napler	Luarnas Levela	Kim Weess	Nicole DelTudo	Kacy Berchtold Margarett Kelly
4th Grade/Math & Science	Kindergarten	S.	Kodergarten	U.S. Hittory/8th Grade Kacy Berchhold K Margarett Kelly
515	Rosewood	22	Arus	etastian River Middle chool dian River Academy
15.45	17,460	191.91	*****	9.36.2 M4.37
SPST IZ/IT/I	984T IZ/II/I	AL-91 IZ/U/J	502-61 12/11/1	296-91 12/11/1 E-M-91 12/11/1
и	2	X	8	8 6
				52

	Classroom management 4 / differentiation	Nothing she's great	She's great. She should keep encouraging me and staving positive. Any septort she	provides is helpful! Simply being there is fine!	Continued meetings	Kelery Whelan Is Kelery Whelan Is already supporting me in so many different ways. I am unable to think of what other support I need from her right now that I am not t already receiving.	Setting up grades and daily organizational skills to try and keep me ahead.
v \$		enough time putting ourselves at risk. In person PD's seem unnecessary right now.	L I need time to plan.	Nothing specific	Something related to music less PD and more time for planning and collaborating with my	improvement of time management and behavioral management	Daily organizational skills
		and transitional at random times of the h year with no prior knowledge	Very large class sizes, even in capped subjects. A lot of new students who are behind.		Landonce in classes ance they cannot speak at lanch Lanch crasting a 'centery' distancesh distancesh	I have a great deal of behavioral challenges that I am still working with.	None at this time.
	accorners and cutomuse and transformed by block my Canvas course for an and retracth while still easier flow for students attaying up to date with and grading purposes. the current curriculum.	3rd quarter I will focus on trying to not focus on what I can't control.	I will focus on unit assessments, test prep and data-based instruction.	I'd like to continue with the tame area	version to rook on the second in classes in making more of my own they cannot speak at content for lessons lamch is am attempting creating a "center" Differentiation for approach to high scho student lammice	I plan on continuing my growth for differentiation questions and practice exercises.	uany organizational skills and clearly perpresenting expectations.
l have been able to prepare more online	my Carvas and customus my Carvas course for an easier flow for students and grading purposes.	ş	Yes. My goal was to have more engagement and interactive lessons. I have done that.	2	Yes Did not complete previous survev.	5	"New hire Q3"
	Mesghan Morales	Yes Nadine Council	Yes. Elitabeth Pinkney	Michelle Dunderdale	Berbara Preziosi Brenda Buchweaz		Danielle Castillo
	ELA/Math - Sth grade	MathyBth	ELA 10-12	Meth and Science/Sth Michelle Dunderdale	Munic ELA Stil grade	2	ESE/10th-12th
	- Feltimero Elementary	Storm Grove	Sebastian River High School	Sebastian Elementary	Sebastian Elementary Sebastian River High School	Petican Liland Elementary	Vero Beach High School
	V1	c			× 9	5	a .
	576-02 12/11/1	2,92,12,12/11/1	\$\$1.4.12/21/1	1/12/21 7:59:5	1/12/21 8:10:2	17,127,11	NE(ZECT 12/21/1
	R	8	9	19	a a	2	\$
							53

I generally need Mr. Boccit's help for on the spot issues. How can i do this, where is that what would you do in this case. I plan on this case. I plan on this case and dealing sues massive cheating issues we are dealing with		Continued support in planning, organization and behavior management.	She is already doing everything Lneed with helping me.	She already provides so much support on top of her other responsibilities	His continued support on how to indroduce new skills to the students.
	May students arriving My classes are prepared from virtual school are for pretry much the strugging to adjust. I whole year, so i can with I had more time to finally start ISOL and help them catch-up on other stuft to renew my hencional they haven't license. I would rather seen.	Maybe a PD that coaches teachers in onboarding new/transitional rew/transitional result up to speed with the rest of the class.	Continued support with flexibility and helping me with continuing to improve my KTI - lower quartile group.	Tech integration and online instruction	Physical Education based professional development programs
	CONTRACTOR OF A	Keeping organized especially towards the end of the semester. Still some behavior concerns (mostly when there are changes in the student notar or in the regular routine).	Attendance of my students.	I teach online, so there are many distractions working against me	Limit resources. Department head is unwilling to pert with funds.
I always stick to the new student book contents, but new that I know	that we cannot go through the whole bool in one year, I want to skip the uselists or too hard sections, so I can cover meaningful and usever meaningful and the chapter we woold not see otherwise	Grading, report cards, and lesson planning to be more efficient.	I would like to continue with focusing on my lower quartles. They are making gains.	Online test prep	I would like to continue to work on my clastroom management at 1 have a period that is very challenging still. I wery challenging still. I word also like to focus more on my ESE inclusion class. Incorporating more specific drifts and stratigies for my low functioning ESE functioning ESE functioning ESE functioning ESE
	Yes, I feel better prepared and I bandle the arrival of the new students in a better wear that I thought I would	Pre become much more comfortable when planning my lessors and running mail group in the time allotted (keeping to the coecine).	Į	I have learned a lot about designing work that meets the rigor of the standards	I would like to continue to work on my clastoom management clastoom management at I have a period that i for my 2nd nine week. would also like to focus however, I fee that I more on my ESE have grown in my housever, I fee that I more on my ESE have grown in my housever that I did at tratigies for my low the beginning of the thortioning ESE year.
	Salvatore Boccia	Kristi Schoffeld	Tittany Johnson	Ashley Bangert	John Coppola
	French 123	Pir Contraction of the second s	Red	Sth grade Transitional (all subjects)	Physical Education
	SHBA	Dodgertown Elementary School	Liberty Magnet Elementary	Beachland Elementary	torm Grove
x					
p.	\$1-\$1 TZ/ZT/T	1/12/21 16:58	1/13/21 8:05:	1/13/21 9:14:	1/13/21 9:56:5
	86	6	3	67	S

	 I really am feeling a lot of support from my consol-based mentor. I am sure that I will have more after I bagin teaching in the classroom. 	Continued availability to antwer quastions and deceast technisme.
	I would love modeling and another teacher or cosch watching me teach, then pring feedback. I would also like to see a a two areas of my schedule modeled, such as; how modeled, such as; how to transition smoothly from different achinise to the classroom and walking in the hallway as a class.	No additional PD - need time to abiorb all that has been presented. Just continued support from Repartment chair and mentor.
	I am facing my first day In front of students on Toesday.	Recovering (myself and the class), in a timely manney, from a students behavior issue that disrupts the class
Behavior Management It something that i want to do well so that my students will have an opportunity to learn and oriow 1 ann unfermise	with all of the terminoidgy used so meetings can be a little proverwhelming but i am sure i vall controure to learn each day. I would also like to become more time efficient freeing how to organize all the information.	Adding a bigger variety of instruction techniques
	I am a new employee completing my second weak. I'm not sure this applies to me just yet.	Some, getting a few more days aheed
	Lauryn McDaniel	9-12. Dan Dickens
	Fourth	Algebra/Geometry 9-12 Dan Dickens
	endale Elementary	¥



Joint Plan Explanation of Artifacts for Action Steps

School District of Indian River County #SDIRCStrongerTogether

Date:

2/19/2021

Office/Department(s): Office of Curriculum and	Instruction/Department of Educator Quality
office, bepartment(b). office of carried and	mor decion, Department of Eddedtor Quanty

Report generated by:	Colleen Lord, Ed.D. and Terri Beckham
Action Step (please include the description provided in the District Progres Update Joint Plan):	 Joint Plan Section II – Mentoring of New Teachers and Instructional Staff Action Steps: Conduct classroom observations and provide feedback to new African American teachers. Provide professional development for new teachers based on identified needs observed in the classroom visits.

- Explanation ofThe PDCP coordinator, Terri Beckham, created a visitation schedule of 16 schools district-Evidence:wide (public and charter) for teachers who are currently enrolled in SDIRC's State approved
PDCP program. Currently, there are a total of 35 teachers in the program, and 12 of these
teachers are African American. Thirty-four percent of the teachers currently enrolled in the
PDCP Program are African American. The attached emails provided identify the "noticings"
and "wonderings" that occurred during each of the classroom observations.
- Results of ActionDuring this three-day period, Terri Beckham was able to successfully visit 11/12 (92%)Taken:African American teachers' classrooms. Dialogue about pedagogy began between the PDCP
coordinator and each of the African American teachers to improve classroom practice as the
majority of these teachers have not been to a college of education in preparation for
teaching. The PDCP coordinator was able to see which teachers require additional
classroom support. This communication will help tailor individual teacher support and build
relationships with the African American teachers in the PDCP Program.

Reflection/Next Steps: Though the PDCP coordinator emailed each of the teachers in a timely manner to document the visit and offer support, not every teacher responded to the wonderings posed in the email. This was the first step in this process. The manageable next step would be to go back and visit five targeted teachers and initiate a coaching cycle. With this level of support and relationship building, African American teachers' individual needs would be successfully met.

Tuesday, February 9	Wednesday, February 10	Thursday, February 11
(10 teachers)	(13 teachers)	(14 teachers)
IRCHS	FLC	SRHS
Shawnna Holmes	Carolina Davila	Beth Braaksma
Firaz Motiwala	Brittany Wood Brandi Kealoha	Zachariah Gehrke
St. Peters	VBHS Main	TCTC
Victoria Santamaria	Caroline Maschhoff Jason Dunn	Takesha Brown Brian Mosblech
	Tara Powell Sarah Kelly Terry Malcolm Darrisaw Paula Robinson	
Oslo	ACE	SGMS
Nigel Schroter	Sharette Greenidge	Lisa Mangieri
Felecia Brown	Alwyn Gaines	Chandra Williams
Randall Russell		Cindy Devine Courtney Stephens
ISV	SGMS	NCCS
Valerie Girard	Hilary Lange	Jordan Neely
	24 Dec	Trish Inman Alexander Soares
VBE		SES
Heather Wolf		Chelsea Steinhauer Kvra Isler
IRA		
Katlyn Atkins		
Osceola		
Claude Pierre		1 2 2 2 1 1 1 2 1 1 1 1 1 1 1 1 1 1 1 1

ACP Classroom Support Schedule

Righlighted African American Teachers

today's visit

Beckham, Terri < Terri.Beckham@indianriverschools.org> Thu 2/11/2021 10:43 PM To:

@indianriverschools.org>

Thank you for inviting me to two of your Canvas courses. I will be sure to check in sporadically. The content is very interesting! It was a pleasure speaking with you today. I did email Tad at Literacy Solutions and cc'ed you on it. We should hear back soon. :)

Noticings: I watched the first 15 minutes of lesson 5.1 in your Nursing Assistant Canvas course. Teacher welcomed students and went over the goals for this lecture. Participants interacted in the chat. Teacher asked what does ethics/ethical means to responded in the chat. Teacher reviewed the meaning of them. and ethics and legal. Teacher asked students to turn to p. 40 in their books. Teacher asked students to come off mute to read. Several students chose to come into conferences by listen only, so the teacher asked students to go back out and then come in again. read first two bullets. read the next two bullets ead the next two bullets. (Each student got the chance to read aloud if they could do so.) For the professional boundaries section, teacher talked about older gentlemen making leud comments and what to do if that happens.

Wonderings: Do you use breakout rooms where small groups of students can get together and discuss a topic or set of questions you designed? For the Professional Boundaries slide, would it be beneficial for students to interact with the words crossing, violation, and sexual misconduct? (similarities and differences?) Do you find that vocabulary is a challenge for some students? If so, what strategies do you use to help with vocabulary?

Please let me know if you need anything. I am happy to support you! Enjoy your long weekend!

Terrí Beckham PD Specialist Department of Educator Quality 772-564-3025 (office) Follow me on Twitter @Terri Beckham



Re: today's visit

Beckham, Terri < Terri.Beckham@indianriverschools.org> Sat 2/13/2021 8:42 AM To: @@indianriverschools.org> Hi @@____,

Thank you sooooo much for getting back to me. :) I am glad to hear you are working with your coach. The mini to do list (as I call it) should help them out and save yourself from having to redirect. :) This helps hold them accountable - you can just go to the number and point to remind them. I can't wait to see your SWBST poster. I would LOVE to come in again... THANK YOU! I will email you in the next few weeks to find a time to come in. I know emails can get out of control. Would a call or text be easier for you? I am fine with whatever works best for you.

Have a great rest of the weekend!

Terri Beckham PD Specialist Department of Educator Quality 772-564-3025 (office) Follow me on Twitter @Terri_Beckham



"Let everything you do be done as if it makes a difference." - William James

From: @@indianriverschools.org> Sent: Friday, February 12, 2021 12:08 PM To: Beckham, Terri <Terri.Beckham@indianriverschools.org> Subject: Re: today's visit

Mrs. Beckham,

Thank you for stopping by! We are trying some newer things in our room, so it's nice to have a different set of eyes from time to time. My neck fan definitely comes in handy! I do get a little warm when I have visitors, but it's natural.

One thing we have been working on in math and reading is giving them slides with their tasks and picture cues, you might have saw our first math rotation slide as you were heading out. This is such an interesting year and group of students. After sitting with a coach this past Monday, we decided that this group will just always need those little reminders here and there. So we are starting to incorporate more. I also did think about an anchor chat (A huge hand) that has SWBST. I think that will help as a lot of them relate the it to their fingers. I like the idea of number steps for their tasks, and I'm going to give that a try! We've used that in the morning (Example: 1. unpack, 2. sharpen pencils, etc.).That way we don't have to sit and go over them 5 times to make sure EVERYONE understands before they start. I feel like, of course I want to hold their hands, but at some point they have to be accountable too.

As far as support goes, I wouldn't mind another visit like this one if you have the time occasionally! We love a nice, friendly face and new ideas. Also, I feel like I am a bit all over the place with my certifications. I feel like I'm always 40 emails behind.

-P.S. Thank you for the granola bar! My students wanted me to share it with them because "we all did good". HAHA. Gotta love second grade!

Sebastian Elementary School

From: Beckham, Terri <Terri.Beckham@indianriverschools.org> Sent: Thursday, February 11, 2021 10:25 PM To: @@indianriverschools.org> Subject: today's visit

Good evening,

Thank you so much for opening your classroom to me today. Your kiddos are so lucky to have you! By the way, I LOVE your neck fan. Does it work well? I have been thinking about getting one. (I hope I did not make you get warm during today's lesson.)

Noticings: There were 12 students in class today. Teacher was circulating around the classroom and spoke/interacted with the students energetically. Teacher was using Class Dojo to reward students meeting expectations. Teacher told students they were going to partner read about Rosa Parks. Students needed to find out why Rosa Parks's contributions were important. Students explained to the teacher that they should use accountable talk. Teacher reiterated that students were to finish up at 12:30 with their conversations. Teacher set timer for 3 minutes. Teacher pushed a button and called for an emergency meeting - groups speaking too loudly. Teacher reviewed the "C" in CHAMPS expectations. Students practiced a voice level 1 and 2. Partner work resumed. Students were told verbally to read the paragraph first and then talk. With one minute left, teacher added two more minutes to the timer. The timer sounded and voices went off. Teacher probed some boys to answer her question. Teacher gave three step

directions to put away their Black History worksheet. Students were asked to smile and give a thumbs up when they were ready.

Wonderings: What was the learning goal attached to this partner activity? Have you considered creating/posting a SWBST anchor chart for students to refer to during this kind of activity? Have you considered writing out a short list of expectations for the activity for your visual learners? (ex. 1. Read the passage. 2. Talk to your partner using SWBST.)

Please let me know what I can do to support you. :) Enjoy your long weekend!

Terrí Beckham PD Specialíst Department of Educator Qualíty 772-564-3025 (office) Follow me on Twitter @Terri_Beckham



"Let everything you do be done as if it makes a difference." - William James

Under Florida law, e-mail addresses are public records. If you do not want your e-mail address released in response to a public records request, do not send electronic mail to this entity. Instead, contact this office by phone or in writing. This communication may contain privileged and confidential information intended only for the addressee(s) named above. If you are not the intended recipient, you are hereby notified that any review, dissemination, distribution or duplication of this communication is strictly prohibited. If you are not the intended recipient, please notify the sender by reply email and destroy all copies of the original message. The School Board of Indian River County, Florida expressly prohibits bullying, including cyberbullying, by or towards any student or employee. See Policy 5517.01: Bullying and Harassment for additional information.

Re: today's visit

Beckham, Terri < Terri.Beckham@indianriverschools.org> Wed 2/10/2021 8:13 PM To:

@indianriverschools.org>

It's my pleasure. Please use me! Sending you nothing but the best for this Friday! :)

Terrí Beckham PD Specialist Department of Educator Quality 772-564-3025 (office) Follow me on Twitter @Terri Beckham

Curriculum Corner HERE TO SUPPORT

"Let everything you do be done as if it makes a difference." - William James

From: @indianriverschools.org> Sent: Wednesday, February 10, 2021 11:02 AM To: Beckham, Terri < Terri.Beckham@indianriverschools.org> Subject: Re: today's visit

Thank you, Terri, for helping me do better as a teacher. I really appreciate all that you do. I will let you know about the test on Friday. Promise 🐵

Oslo Middle School 480 20th Ave SW 772-564-4062 Education is for improving the lives of others and for leaving your community and world better than you found it.-Marian Wright Edelman

From: Beckham, Terri < Terri.Beckham@indianriverschools.org> Sent: Tuesday, February 9, 2021 11:34 PM

To: @indianriverschools.org>

Subject: today's visit

Good evening

https://outlook.office.com/mail/deeplink?popoutv2=1&version=20210208002.03

Thank you for the warm welcome and hug this afternoon! I appreciate you spending your lunch time with me. (I hope you got the chance to finish your lunch this afternoon.) It was great chatting with you!

Noticings: Desks were arranged in three circles. Students came in the room. Teacher asked clap if you can hear my voice. (Students clapped.) She reminded students to follow directions of taking out their laptops. Teacher thanked for the for logging in right away. They are starting chapter 11. Teacher reviewed the learning goal. Teacher realized most students did not have their earphones, so she played their Do Now video on the screen. Teacher took attendance during this time. 3/19 students put their eyes on the screen during the video.

Wonderings: How did students do answering their Do Now question? Have you thought about using the closed captions feature on the video for your visual learners?

I am here to support you. Please let me know what you need. I can't wait to hear from you on Friday! You've got this!

Terrí Beckham PD Specialíst Department of Educator Qualíty 772-564-3025 (office) Follow me on Twitter @Terri_Beckham



"Let everything you do be done as if it makes a difference." - William James

Under Florida law, e-mail addresses are public records. If you do not want your e-mail address released in response to a public records request, do not send electronic mail to this entity. Instead, contact this office by phone or in writing. This communication may contain privileged and confidential information intended only for the addressee(s) named above. If you are not the intended recipient, you are hereby notified that any review, dissemination, distribution or duplication of this communication is strictly prohibited. If you are not the intended recipient, please notify the sender by reply email and destroy all copies of the original message. The School Board of Indian River County, Florida expressly prohibits bullying, including cyberbullying, by or towards any student or employee. See Policy 5517.01: Bullying and Harassment for additional information.

Re: today's visit

Beckham, Terri < Terri.Beckham@indianriverschools.org> Thu 2/11/2021 5:08 PM To:

@irchs.org>

Sounds like a plan! Have a great long weekend!

Terrí Beckham PD Specialist Department of Educator Quality 772-564-3025 (office) Follow me on Twitter @Terri Beckham

Curriculum Corner HERE TO SUPPORT

"Let everything you do be done as if it makes a difference." - William James

From: @irchs.org> Sent: Thursday, February 11, 2021 8:03 AM To: Beckham, Terri < Terri.Beckham@indianriverschools.org> Subject: Re: today's visit

> CAUTION: This email originated from outside of the organization. Do not click links or open attachments unless you recognize the sender and know the content is safe.

Hello Terri.

I think I will just re-take that subtest for less than half the cost of the verification session. And I would like to start the next Beacon Coursework. There does not seem to be much left, so I will go ahead and try to finish those up and then do the Reading Courses after that.

On Wed, Feb 10, 2021 at 8:04 PM Beckham, Terri < Terri.Beckham@indianriverschools.org > wrote:

Thank you for the open invitation. (2) That means a lot to me.

You can do either. If you want to finish all Beacon coursework, I am fine with that. It's really up to you... Flexibility is key! Just tell me which you prefer.

As far as the testing goes, I did see that on Tuesday. I was like... DANGGGG!! So darn close! Honestly, I am not sure the \$75 charge to go in and see the test is worth it.

Especially for the essay since you will not get specific feedback on your essay. (Which completely stinks!) If you want to work with me on the essay, I am happy to help out! Just let me know!

Terri Beckham PD Specialist Department of Educator Quality 772-564-3025 (office) Follow me on Twitter @Terri_Beckham

Curriculum Corner

"Let everything you do be done as if it makes a difference." - William James

From: <u>@irchs.org</u>> Sent: Wednesday, February 10, 2021 12:29 PM To: Beckham, Terri <<u>Terri.Beckham@indianriverschools.org</u>> Subject: Re: today's visit

CAUTION: This email originated from outside of the organization. Do not click links or open attachments unless you recognize the sender and know the content is safe.

Thank You Terri,

You are always welcome to my class. I do have a couple questions:

I see after the course I just finished, it says to do the Reading Courses. Can I try to finish the rest of the beacon courses and then finish it off with the reading, or is it recommended to finish the reading courses before moving forward?

I recently passed 3 Sections of the General Knowledge Test, though I received a 7/12 (one point short) on the essay portion. I see I can request a Scoring Verification but it is \$75 whereas just retaking it is half the price. Do you have a recommendation for which course of action I should take?

Thank you,

On Tue, Feb 9, 2021 at 10:13 PM Beckham, Terri < <u>Terri.Beckham@indianriverschools.org</u>> wrote: Good evening

Thank you for your time today and speaking with me during your planning time. I am sorry to have missed seeing you in action, but I will do my best to come by this week. (Maybe even one day next week.)

I am here to support you more than just through a computer screen. 😳

Terrí Beckham PD Specialíst Department of Educator Qualíty 772-564-3025 (office) Follow me on Twitter @Terri_Beckham



"Let everything you do be done as if it makes a difference." - William James

Under Florida law, e-mail addresses are public records. If you do not want your e-mail address released in response to a public records request, do not send electronic mail to this entity. Instead, contact this office by phone or in writing. This communication may contain privileged and confidential information intended only for the addressee(s) named above. If you are not the intended recipient, you are hereby notified that any review, dissemination, distribution or duplication of this communication is strictly prohibited. If you are not the intended recipient, please notify the sender by reply email and destroy all copies of the original message. The School Board of Indian River County, Florida expressly prohibits bullying, including cyberbullying, by or towards any student or employee. See Policy 5517.01: Bullying and Harassment for additional information.





Re: today's visit

Beckham, Terri < Terri.Beckham@indianriverschools.org> Thu 2/11/2021 5:12 PM

To:

@indianriverschools.org>

Oh my gosh!!!!



Terrí Beckham PD Specialist Department of Educator Quality 772-564-3025 (office) Follow me on Twitter @Terri_Beckham

Curriculum Corner

"Let everything you do be done as if it makes a difference." - William James

From:

@indianriverschools.org>

Sent: Thursday, February 11, 2021 9:52 AM To: Beckham, Terri <Terri.Beckham@indianriverschools.org> Subject: Re: today's visit Thank you for stopping by.





From: Beckham, Terri <Terri.Beckham@indianriverschools.org> Sent: Wednesday, February 10, 2021 10:53:45 PM

@indianriverschools.org>

Subject: today's visit

To:

Good evening

Thank you for welcoming me into your classroom today! I enjoyed looking at your students' work samples plastered across the room. I think I am still jealous of your artistic abilities. lol

Please know I am here to support you - more than just through a computer screen. hope you found a water bottle and granola bar in your mailbox. Enjoy your long weekend!

Terrí Beckham PD Specialíst Department of Educator Qualíty ^{772-564-3025 (office)}

Follow me on Twitter @Terri_Beckham



"Let everything you do be done as if it makes a difference." - William James

Under Florida law, e-mail addresses are public records. If you do not want your e-mail address released in response to a public records request, do not send electronic mail to this entity. Instead, contact this office by phone or in writing. This communication may contain privileged and confidential information intended only for the addressee(s) named above. If you are not the intended recipient, you are hereby notified that any review, dissemination, distribution or duplication of this communication is strictly prohibited. If you are not the intended recipient, please notify the sender by reply email and destroy all copies of the original message. The School Board of Indian River County, Florida expressly prohibits bullying, including cyberbullying, by or towards any student or employee. See Policy 5517.01: Bullying and Harassment for additional information.

Re: today's class

Beckham, Terri < Terri.Beckham@indianriverschools.org> Thu 2/11/2021 5:07 PM To: @indianriverschools.org>

@indianriverschools.org>

Thank you so much for responding. I appreciate the clarification. Have a great weekend!

Terrí Beckham PD Specialist Department of Educator Quality 772-564-3025 (office) Follow me on Twitter @Terri_Beckham

HERE TO SUPPORT

"Let everything you do be done as if it makes a difference." - William James

From: @indianriverschools.org> Sent: Thursday, February 11, 2021 7:27 AM To: Beckham, Terri <Terri.Beckham@indianriverschools.org> Subject: Re: today's class

Hello Terri, thank you for your feedback. Usually when students are done with everything, they have for me and others are still taking tests and quizzes, I allow them to do complete work for other classes until everyone is done, or I transition to new activity. Since yesterday was the "final" day of the week for them, I give them what I call amnesty. They can make up missing work from the last two weeks. Most of the students present in class yesterday were missing Big things like Unit Assessments and the like. There are some instances in class where students can use their mobile device if they do not have a computer to access school materials. The ones you saw on the phone, are ones that didn't want to listen. I write them up at this point in the year because they know the rules. One of them rushed through the test just so he could go on his phone. He kept trying to say he didn't have anything else to do, but when he opened his computer, he had work to complete on Achieve 3000.



"Thy word is a lamp unto my feet and a light unto my path." Psalm 119: 105 "Adversity causes some [people] to break, [but] others to break records." William Arthur Ward

From: Beckham, Terri < Terri.B	eckham@indianriverschools.org>
Sent: Wednesday, February 10	0, 2021 10:12 PM
То:	Dindianriverschools.org>
Subject: today's class	

Hi

Thank you so much for welcoming me into your classroom today.

Noticings: Teacher was at her desk sharing missing work with students, and 16 students present and most were on the computer taking a test. Students who finished their online test were encouraged to finish up make up work. At 11:25, 4 students were on their cellphones. Teacher continually circulated around the room. Standards for the 10th grade were posted on the side board. Front board (left side) had their agenda for the day. Teacher was checking Focus to see who was missing vocabulary.

Wonderings: For students who finished the test(s) and make up work, was did you want for them to accomplish during your 100-minute class? Are there any student who could have benefitted from remediation or enrichment?

Please know I am here to support you and not just through a computer screen. I hope you found a water bottle and granola bar in your mailbox. Please let me know if you need anything. :)

Enjoy your long weekend!

Terri Beckham PD Specialist Department of Educator Quality 772-564-3025 (office) Follow me on Twitter @Terri_Beckham



"Let everything you do be done as if it makes a difference." - William James

Under Florida law, e-mail addresses are public records. If you do not want your e-mail address released in response to a public records request, do not send electronic mail to this entity. Instead, contact this office by phone or in writing. This communication may contain privileged and confidential information intended only for the addressee(s) named above. If you are not the intended recipient, you are hereby notified that any review, dissemination, distribution or duplication of this communication is strictly prohibited. If you are not the intended recipient, please notify the sender by reply email and destroy all copies of the original message. The School Board of Indian River County, Florida expressly prohibits bullying, including cyberbullying, by or towards any student or employee. See Policy 5517.01: Bullying and Harassment for additional information.

today's visit

Beckham, Terri < Terri.Beckham@indianriverschools.org> Thu 2/11/2021 8:43 PM

10:	@indianriverschools.org>
Hi	

Before I forget, please let me know when you can drop off your check for ACP payment (\$550). If you do it tomorrow, you can just have the receptionist put the check in my mailbox.

Thank you for the opportunity to visit you and your students today.

Noticings: Teacher passed out the worksheet packet on Greek Mythology. Some students mentioned they already started it. Teacher passed out their previous work. Prior to today, students worked with a partner outside as the computer were down that day on that same activity. Teacher asked students to turn in their books to page 212. The learning goal was to summarize the important contributions and achievements of the Greek Civilization. Determine the impact of key figures from ancient Greece. One student finished the packet, so she gave him a wordsearch. Teacher told students to finish up the packet, and if they needed help to raise their hands to ask. Teacher circulated around the room. One student finished and began deconstructing a pencil sharpener. Teacher redirected the student. As the teacher interacted with students, she asked probing questions, directed them to the paragraph from the text at could help answer the question, and related it to things today to help students gain understanding. Student asked for a pass at 9:08. She gave students 5-10 minutes warning to finish up their work. White boy in the rust shirt at the back of the room had his hand up for 4 minutes. I left the room at 9:14.

Wonderings: I noticed that students who finished early were given a word search. What academic learning goal is connected to this activity? Is there another possible choice that would help students practice the skills you want them to have? (ex. If you were a Greek living back in this time, how would you react to _____?) What process do you have in place to help you remember what you did with each class since you meet with them every other day? Have you thought about using a classroom timer to keep students moving along timewise?

Please let me know what I can do to best assist you. Have a wonderful long weekend!

Terrí Beckham PD Specialíst Department of Educator Qualíty 2/18/2021

772-564-3025 (office) Follow me on Twitter @Terri_Beckham



To:

today's visit

Beckham, Terri < Terri.Beckham@indianriverschools.org> Wed 2/10/2021 8:49 PM

@indianriverschools.org>

Thank you for allowing me the opportunity to chat about writing and such today during you and Amanda's planning time. I can't wait to hear how students respond to the writing activities you both have planned!

Please know I am here to support... more than just behind a computer screen. Thanks for your hard work. Please let me know what you need. :)

Terrí Beckham PD Specialíst Department of Educator Qualíty 772-564-3025 (office) Follow me on Twitter @Terri_Beckham



today's visit

Beckham, Terri <Terri.Beckham@indianriverschools.org> Thu 2/11/2021 9:01 PM

To:

@indianriverschools.org>

Good evening

Thanks for letting me know where to find you today. I know you are a teacher on the run. :)

Noticings: Teacher was working with two boys in math. The topic on their worksheet was perimeter. The general education teacher was teaching the whole group. **Second asked** the two students at the back table if they understood the lesson. The boy showed her his answer. Teacher asked him to show his work. Another student asked the teacher a question. Teacher referred to the textbook (semicircles). Teacher modeled one problem for the student. One other student (boy from earlier) asked for help. Teacher referred to the book and modeled about circumference for circles. Student went back to plug in the numbers. One of the original boys was sitting in his swivel seat playing with a rubber band.

Wonderings: Would your students benefit from having fewer problems on a page with more room to show their work (without the crowding)? The boy in the green sweatpants and sweatshirt did not have his work in front of him/working. What was the expectation for him today? At the end of class, what evidence of learning did you have from the students on your caseload?

I hear you are going to take the ESE test in March. :) I am excited for you! I can help so much more than just behind a screen, so please let me know what you need from me.

Have a great long weekend!

Terrí Beckham PD Specialíst Department of Educator Qualíty 772-564-3025 (office) Follow me on Twitter @Terri_Beckham




-		
Re:	VIS	11
nc.	VI.3	

Control Contro

Subject: Re: visit

Great! Thank you. I will look for it when I log into Canvas. :)



HERE TO SUPPORT

"Let everything you do be done as if it makes a difference." - William James

From:

@indianriverschools.org>

Sent: Saturday, February 13, 2021 9:19 PM To: Beckham, Terri < Terri.Beckham@indianriverschools.org> Subject: Re: visit

I sent an invite to add you to my canvas course.

From: Beckham, Terri < Terri.Beckham@indianriverschools.org> Sent: Saturday, February 13, 2021 9:09 AM To

Pindianriverschools.org>

Subject: Re: visit

Hi

Just checking back. Please see email below. :)

Terrí Beckham PD Specialist Department of Educator Quality 772-564-3025 (office) Follow me on Twitter @Terri_Beckham

Curriculum Corner

"Let everything you do be done as if it makes a difference." - William James

From: Beckham, Terri	
Sent: Wednesday, Febru	uary 10, 2021 8:56 PM
To:	Pindianriverschools.org>
Subject: visit	

Hey

I am sorry to have missed you yesterday. I learned that you are now working from home, but I would LOVE to see you in action with your kiddos. Can you please invite me to your Canvas course, so I can stop by virtually and see you in action?

Talk to you soon!

Terrí Beckham PD Specialíst Department of Educator Qualíty 772-564-3025 (office) Follow me on Twitter @Terri_Beckham



"Let everything you do be done as if it makes a difference." - William James

Under Florida law, e-mail addresses are public records. If you do not want your e-mail address released in response to a public records request, do not send electronic mail to this entity. Instead, contact this office by phone or in writing. This communication may contain privileged and confidential

Re: today's visit

Beckham, Terri < Terri.Beckham@indianriverschools.org > Thu 2/11/2021 5:22 PM

To:

@indianriverschools.org>

Thank you so much for your response. I understand this is a struggle. I am fully aware that you can only do what is in your control. Your food incentives often speak to the teen population. Bless that one child who feels unsafe at home. We just don't know what our students are going through at times. Thank you for your hard work!

Terri Beckham PD Specialist Department of Educator Quality 772-564-3025 (office) Follow me on Twitter @Terri_Beckham

urriculum Corner HERE TO SUPPORT

"Let everything you do be done as if it makes a difference." - William James

From:

@indianriverschools.org>

Sent: Thursday, February 11, 2021 11:22 AM To: Beckham, Terri <Terri.Beckham@indianriverschools.org>

Subject: Re: today's visit

Received. I am going to reply about the sleeping students. One had worked entire class and when given his second 10 min break he slept. Administration is aware of sleeping. This is why I started rewards Wednesdays and Fridays to help control. Most days the reward system works but some days it does not matter. I find the students will drop off into a hard sleep in less than 2 minutes. When this occurs it takes all the strength in the world to get them up. Staff here is waiting on the courts to permanently remove a student (the last sleeper) from his home and then we can control his sleeping because he will then be in a safe environment at night to sleep.

I have tried the movement and it does not work because the students are too lazy to get up and move with me.

More suggestions

From: Beckham, Terri <Terri.Beckham@indianriverschools.org> Sent: Wednesday, February 10, 2021 9:35 PM Pindianriverschools.org>

Subject: today's visit

Good evening

Thank you for welcoming me into your class today. I am soooo sorry the internet was down making your life harder. I wish that if I did have something so big under my control, I would give us teachers a hefty pay raise. lol

Noticings: Six students were in the room, two teachers were available to students, 3 students were sleeping, 2 students were working on Enginuity, and 1 student was hesitant to log off. Teacher praised two students for their work - winners for this week. Teacher thoroughly sanitized each of the computers after students left. Students have individual charts to monitor lessons passed in Enginuity. Based on filling up their individual charts, students then make it to the larger bulletin board. New class came in and internet went out. Teacher kept momentum by reviewing CHAMPS expectations with two of the students who did not have access to the internet. Teacher moved through each letter of CHAMPs and gave an example of what that would look like. One of the two students was unfamiliar with the classroom expectations (CHAMPS).

Wonderings: Have you considered having students get up and move every 15-20 minutes to help students stay awake?

Please know I am here to support you in any way I can. :) Enjoy your long weekend1 Terri Beckham PD Specialist Department of Educator Quality 772-564-3025 (office)

Follow me on Twitter @Terri_Beckham



"Let everything you do be done as if it makes a difference." - William James

Under Florida law, e-mail addresses are public records. If you do not want your e-mail address released in response to a public records request, do not send electronic mail to this entity. Instead, contact this office by phone or in writing. This communication may contain privileged and confidential information intended only for the addressee(s) named above. If you are not the intended recipient, you are hereby notified that any review, dissemination, distribution or duplication of this communication is strictly prohibited. If you are not the intended recipient, please notify the sender by reply email and destroy all copies of the original message. The School Board of Indian River County, Florida expressly prohibits bullying, including cyberbullying, by or towards any student or employee. See Policy 5517.01: Bullying and Harassment for additional information.

Re: today's visit

Beckham, Terri < Terri.Beckham@indianriverschools.org> Thu 2/18/2021 3:36 PM

To:

@indianriverschools.org>

That is GREAT news! I am glad to hear all is going well. Is there an afternoon I can stop by to watch you "do your thing?"

Terri Beckham PD Specialist Department of Educator Quality 772-564-3025 (office) Follow me on Twitter @Terri_Beckham

Curriculum Corner

"Let everything you do be done as if it makes a difference." - William James

From:

Dindianriverschools.org>

Sent: Thursday, February 18, 2021 3:15 PM To: Beckham, Terri <Terri.Beckham@indianriverschools.org> Subject: Re: today's visit

Hi Terry,

The plan is going well. we had developed a plan where plane leads the group in the morning, and I lead in the afternoon. I worked with the students for the past two days and will continue to pull them out for small group. For now, everything seems to be going in the right direction. Thank you for your continued support.

From: Beckham, Terri <Terri.Beckham@indianriverschools.org> Sent: Thursday, February 18, 2021 3:10 PM

@indianriverschools.org>


Subject: Re: today's visit

Hi

To:

Just wanted to follow up. How is the plan that you and Heather created? What can I do to support you?

Terrí Beckham PD Specialíst



"Let everything you do be done as if it makes a difference." - William James

From: Beckham, Terri <Terri.Beckham@indianriverschools.org> Sent: Thursday, February 18, 2021 3:04 PM To: Beckham, Terri <Terri.Beckham@indianriverschools.org> Subject: Re: today's visit

Hi

Just wanted to follow up. How is the plan that you and created? What can I do to support you?

Terrí Beckham PD Specialist Department of Educator Quality 772-564-3025 (office) Follow me on Twitter @Terri_Beckham



"Let everything you do be done as if it makes a difference." - William James

From: Beckham, Te	rri
Sent: Tuesday, Febr	uary 9, 2021 11:37 PM
To:	@indianriverschools.org>
Cc:	@indianriverschools.org>
Subject: today's vis	it

Good evening

Thank you for your time today. I apologize if my presence took you by surprise. Were you able to find my email?

It was a pleasure chatting with you today. I was able to gain a better understanding of your current reality. I will check back with you on Thursday to see how things are going

with this new plan. I am eager to hear about your success!

Please let me know if I can be of assistance. I can do more than just assist behind a computer screen. :)

Terri Beckham PD Specialist Department of Educator Quality 772-564-3025 (office) Follow me on Twitter @Terri_Beckham

Curriculum Corner

"Let everything you do be done as if it makes a difference." - William James

Under Florida law, e-mail addresses are public records. If you do not want your e-mail address released in response to a public records request, do not send electronic mail to this entity. Instead, contact this office by phone or in writing. This communication may contain privileged and confidential information intended only for the addressee(s) named above. If you are not the intended recipient, you are hereby notified that any review, dissemination, distribution or duplication of this communication is strictly prohibited. If you are not the intended recipient, please notify the sender by reply email and destroy all copies of the original message. The School Board of Indian River County, Florida expressly prohibits bullying, including cyberbullying, by or towards any student or employee. See Policy 5517.01: Bullying and Harassment for additional information.

today's visit

Beckham, Terri < Terri.Beckham@indianriverschools.org>

Wed 2/10/2021 10:51 PM

Dindianriverschools.org>

Good evening

You successfully made it through what was a rough day a year ago. I am proud of you! Thank you for welcoming me into your economics class this afternoon.

Noticings: 18 Students and 1 teacher were siting at their desks; two students were presenting at the front of the room. The girl did all of the talking for the presentation. The learning goal was to determine the characteristics, roles, and goals. Two students were on their phones with earbuds in (including the boy up front presenting). Teacher asked who else needed to present. Teacher then reviewed the rights of consumers - 4 rights. She related it to Gorilla Glue Girl. Students became more vocal during this part of the lesson. Students took a mask break before starting chapter 4 lesson 1 vocabulary.

Wonderings: For the one boy who had his Word document submitted, why did you not have him present to his classmates? Was there a rubric for this project? Is there something students who are not presenting can do /respond to while others are presenting? How did this project relate to the learning target for the day?

Please know I am here to support you in any way I can. I hope you found a granola bar and water bottle in your mailbox.

Enjoy your weekend!

I hope you found the granola bar and water in your mailbox. Enjoy your weekend!

Terrí Beckham PD Specialíst Department of Educator Qualíty 772-564-3025 (office) Follow me on Twitter @Terri_Beckham





Joint Plan Explanation of Artifacts for Action Steps

School District of Indian River County #SDIRCStrongerTogether

Date:	2/19/2021
Office/Department(s)	Office of Curriculum and Instruction/ Department of Educator Quality
Report generated by:	Colleen Lord, Ed.D. and Terri Beckham
Action Step (please include the description provided in the District Progress Update Joint Plan):	 Joint Plan Section II – Mentoring of New Teachers and Instructional Staff Action Step: Conduct a New Employee Orientation at the start of the second semester for those hired after the start of the school year.
Explanation of Evidence:	The New Teacher Orientation rosters and survey results for the Secondary and Elementary New Teacher Orientation sessions held at the Vero Beach High School Freshman Learning Center on the afternoon of January 27th are included in this documentation. All teachers hired after the first New Teacher Orientation (August 1st) were invited to this session via email and were encouraged to sign up for the session via an Office 365 form. Dr. David Moore, Superintendent of Indian River School District, and Mr. Richard Myhre, Assistant Superintendent of Curriculum and Instruction, spoke to the new hires at the start of each session. A picture has been included in the documentation. Other speakers/presenters were Dr. Colleen Lord and Terri Beckham. An agenda and the PowerPoint for the two-hour sessions are also included in the documentation. During the whole group session, participants learned about instructional routines and equity. Breakout sessions included technology assistance, answering HR, Benefits, and Payroll questions, and problem solving.
Results of Action Taken:	There was a total of 13 African American teachers hired since August 1, 2020. 28 Teachers attended the New Teacher Orientation. 25% of the attendees were African American teachers. Teachers were given a follow up email thanking them for their time and an invitation to reach out should they have any questions or concerns. As a result of the survey, additional resources were provided to new African American teachers.
Reflection/Next Steps	:Teachers were engaged in the interactive sessions which focused on District Resources and

Reflection/Next Steps: Teachers were engaged in the interactive sessions which focused on District Resources and the SDIRC Curriculum Framework. Our next steps would be to follow up with an email to check in on our new hires and continue to offer support. When planning the next New Teacher Orientation, we will host a four-hour session for each group instead of two hours.

2007002: Elementary New Teacher Orientation

Teachers, assistants, counselors, and behavioral support will learn more about SDIRC's expectations and offerings.

Audience Meeting Date(s) Location(s)	 3, 4, 5, 13, 14 #1 Jan 27 2021 2:00PM - 4:00PM Vero Beach High School Freshman Learning Center 		
Owner/Manager	Theresa Beckham - Terri.Beckham@indianriverschools.org		
Instructor(s)	Theresa Beckham		
Goal(s)	 EQUITY, CULTURE, & CLIMATE: Strategy 2.1: Expand evidence-based social-emotional and mental h TALENT DEVELOPMENT & SUPPORT: Strategy 4.3: Create and implement a plan that incorporates strat 	Hours Cost	2.00 \$ 0.00
Purpose(s)	C - Florida Educators Certificate Renewal	# Enrolled	10/75
Building(s)	• -All-		
Department(s)	• -All-		
Grade(s)	• -All-		
Program/Sponsor	District Catalog		

nsor District Catalog Contact: Gregory MacDonald

#	Name District Building	Approval Status	Hours#1	Awarded Hours	Evals
1. Dif	Pietro, Courtney 01 - GLENDALE ELEMENTARY	Complete	2.00	2.00	٢
2. Est	cobar, Oscar 41 - CITRUS ELEMENTARY	Complete	2.00	2.00	•
3. Jef	ferson, Marjorie 51 - DODGERTOWN ELEMENTARY	Complete	2.00	2.00	•
02	wan, Essence 01 - GLENDALE ELEMENTARY	Complete	2.00	2.00	•
5. Pal	acios, Erika 24 - STUDENT SERVICES	Complete	2.00	2.00	•
6. Per 01	skoff, Brittany 51 - DODGERTOWN ELEMENTARY	Complete	2.00	2.00	•
	epard, Dustin 31 - WABASSO SCHOOL FOR EXCE	Complete	2.00	2.00	٠
(8)Sla	ughter, Makilah 51 - BEACHLAND ELEMENTARY	Complete	2.00	2.00	•
QVic	kers, Darius 61 - BEACHLAND ELEMENTARY	Complete	2.00	2.00	٠
10. Zu 90	gay, Baily 10 - SUBSTITUES-POSITION CON	Complete	2.00	2.00	

Close & Exit.

2007002: Secondary New Teacher Orientation

Teachers, assistants, counselors, and behavioral support will learn more about SDIRC's expectations and offerings.

Audience	6, 7, 12, 13, 14		
Meeting Date(s)	 #1 Jan 27 2021 1:15PM - 3:15PM 		
Location(s)	Vero Beach High School Freshman Learning Center		
Owner/Manager	Theresa Beckham - Terri.Beckham@indianriverschools.org		
Instructor(s)	Theresa Beckham		
	EQUITY, CULTURE, & CLIMATE: Strategy 2.1: Expand evidence-based control operational and matching		
Goal(s)	 social-emotional and mental h TALENT DEVELOPMENT & SUPPORT: Strategy 4.3: Create and implemented and the strategy 4.3: Create and 	Hours	2.00
2	implement a plan that incorporates strat	Cost	\$ 0.00
Purpose(s)	 C - Florida Educators Certificate Renewal 	# Enrolled	18/75
Building(s)	• -All-		
Department(s)	-All-		
Grade(s)	• -All-		


Program/Sponsor D

District Catalog Contact: Gregory MacDonald

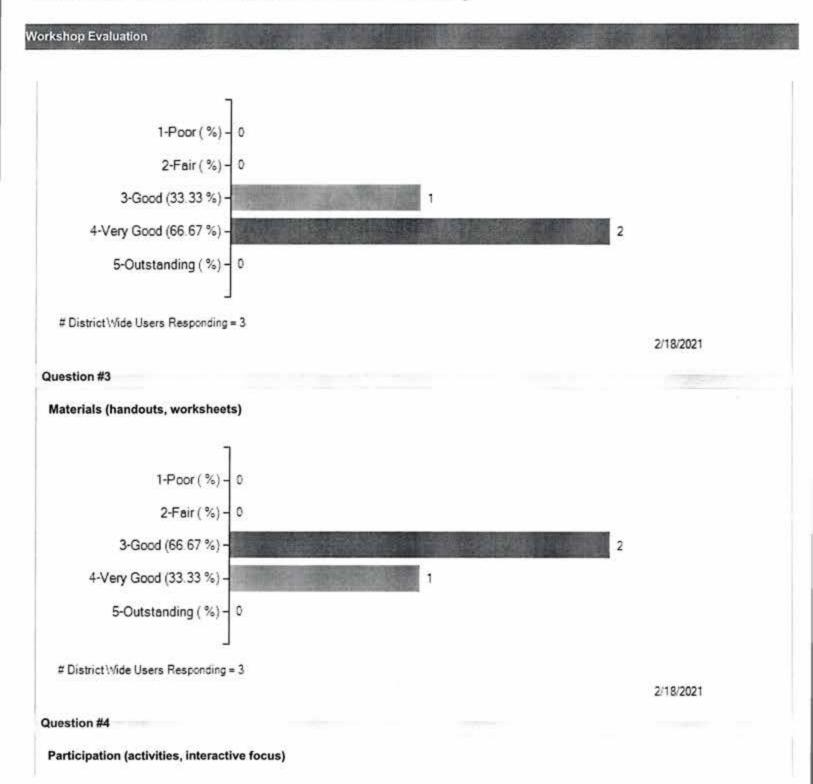
#	Name District Building	Approval Status	Hours#1	Awarded Hours	Evals
* 02	uilarHernandez, Juan 91 - SEBASTIAN RIVER HIGH SC	Complete	2.00	2.00	•
00	astasio, Lacie 31 - VERO BEACH HIGH SCHOOL	Complete	2.00	2.00	0
(3) Ba	ines, Aquaria 31 - VERO BEACH HIGH SCHOOL	Complete	2.00	2.00	Φ
4. Be	II, Ruti 91 - SEBASTIAN RIVER HIGH SC	Complete	2.00	2.00	ø
02	nyola, Joshua 71 - OSLO MIDDLE SCHOOL	Complete	2.00	2.00	۰
- 02	rter, Ariana 71 - OSLO MIDDLE SCHOOL	Complete	2.00	2.00	۰
7. Cr	owley, Anna 71 - OSLO MIDDLE SCHOOL	Complete	2.00	2.00	•
o Div	vers, Crystal 91 - SEBASTIAN RIVER HIGH SC	Complete	2.00	2.00	0
9. Fra	anzone, Stephen 71 - OSLO MIDDLE SCHOOL	Complete	2.00	2.00	•
Fu	llerRhaheed, Jacqueline 71 - OSLO MIDDLE SCHOOL	Complete	2.00	2.00	e.
11 Ho	ming, Charles 81 - GIFFORD MIDDLE SCHOOL	Complete	2.00	2.00	0
12 Kr	amm, Kelly 71 - OSLO MIDDLE SCHOOL	Complete	2.00	2.00	0
12 Lai	ne, Taylor 31 - VERO BEACH HIGH SCHOOL	Complete	2.00	2.00	0
14 Mc	Fall, Gabrielle 71 - STORM GROVE MIDDLE SCHO	Complete	2.00	2.00	•
	Lemore, Laura 31 - VERO BEACH HIGH SCHOOL	Complete	2.00	2.00	٠
16 Mo	ore, Aurelia 71 - OSLO MIDDLE SCHOOL	Complete	2.00	2.00	•
17 Ne	wcomb, Jennifer 71 - SEBASTIAN RIVER MIDDLE	Complete	2.00	2.00	٠
18 Sir	ois, Jacob 91 - SEBASTIAN RIVER HIGH SC	Complete	2.00	2.00	•

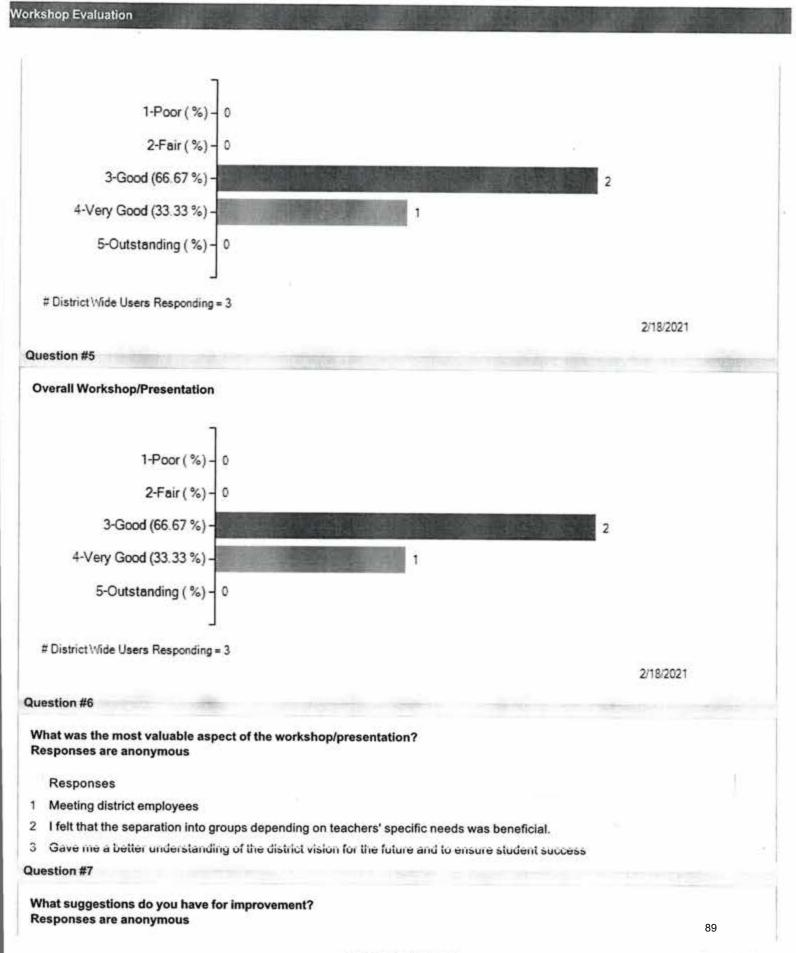
Close & Exit

Workshop Evaluation



Presentation (presenter's skills, organization)



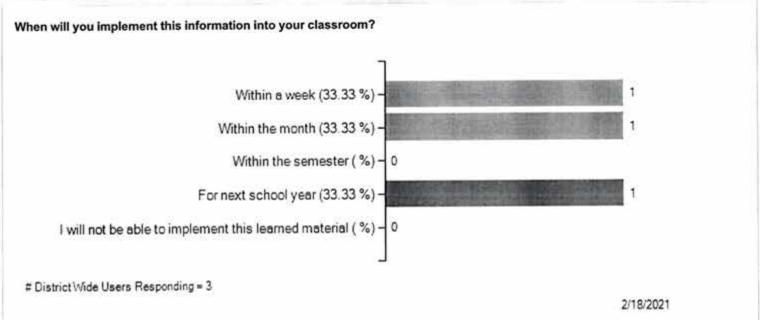


Workshop Evaluation

Responses

- 1 None, would have been better for me to attend at the beginning of the year but unfortunately I was unable to attend.
- 2 The time frame was shorted and I felt that teacher introductions took up a lot of the time when we could have seen more of the presentation.
- 3 None at this time

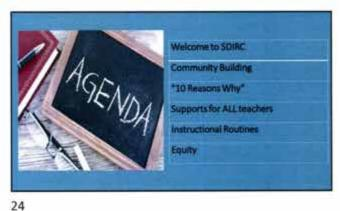
Question #7





	New Teacher Orier	ntation
	January 27, 20	21
	VBHS FLC	
	1:15 - 3:15 pm (Sec	ondary)
	2:00 - 4:00 pm (Elen	574Q
Time	Topic	Presenter
10 min.	Welcome to SDIRC	Dr. Moore
10 min.	Community Building	C&I and HR
5 min.	"10 Reasons Why"	C&I and HR
5 min.	Supports for ALL teachers	C&I
20 min.	Instructional Routines	C&I
20 min.	Equity	C&I
	Breakout - based on teacher	need
Class Lini	, Email, Frontline, & Focus	C&I
HR, Payro	oll, & Benefits	Suit, Ritch, Yeitter
iReady (K	-8 ELA or Math teachers)	Julie Green
Problem	Solving	C&I
Questions	s/Wrap Up	C&I and HR

SDIRC Instructional Staff Orientation





25

23



26



Norms

- Start and end on time
- Cell phones on vibrate/silent
- Be respectful toward colleagues
- Listen to and hear one another's viewpoints
- Come prepared
- Remain engaged
- Be positive









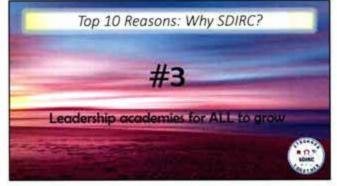











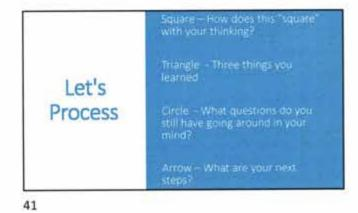












Supports for ALL Teachers

- ALL teachers new to the District receive a mentor assigned by school administration.
- New Teachers (0-3 years experience) receive a mentor for the entire school year.
- Veteran teachers (4+ years experience) receive a peer teacher for at least ½ a school year.

42

1.5

- PDC Representative teacher at each school willing and able to assist
- Instructional Coach Literacy, Math, and Science/STEM
- PD and Content Specialists Curriculum and Instruction Team

Advocate for yourself! Ask questions. Everyone is wanting to see you succeed! If you are successful, your students are successful!

43

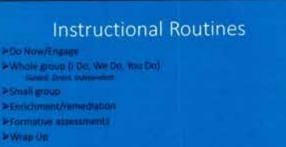
	1. Sec. 2. (2. (2.))	- I.	
11449-1	0. 4 1. 4 (m) A (m) F	- And the second second	
	entres and a product of taken and department of the second s		
-			
		1	
		-*.	


SDBC's STAR/ACP Program Manker Log


2020-2021

44

Instructional Routines What does a block of time look like with your students?










 Second Second

 Math

 Image:
 Image: Imag





Characteristics of a Well Managed Classroom

- Students are involved in work. Very little lecturing.
 Students know the expectations and follow the expectations.
- Students feel and are successful.
- •There is little to no wasted time, confusion, or disruption. Transitions are tight.
- •The classroom climate is work orientated but relaxed.

53



54

•What resonated with you after watching the video? •What are some things that we can do to help all students succeed in school? •How are belonging and equity connected?

55



56

Two educators work in a school. One is on a "job." The other is on a "mission." Their results will be dramatically different.



Breakout Rooms

•K-8 Reading/Math-Julie Green Ready (704 computer lab)

•Classlink, Focus, Frontline, and Office 365 (137 computer lab)

+IR: Payroll, & Benefits (library)

Solution Central dibrary);

Joint Plan Section III – Strategies for Recruitment of African American Teachers

Joint Plan Section III – Strategies for Recruitment of African American Teachers

Required Goal: The School District will utilize appropriate strategies in attempting to recruit and employ African American teachers and other instructional staff. *Joint Plan Section III Page 4*

Action Steps

- Ensure involvement of African American staff members in contacts with career placements offices and/or HBCUs.¹
- Create and build a recruiting program that advertises the supports and resources that are strengths of SDIRC. (WEpromise)²
- Utilize multiple methods of communication to establish and grow relationship between the District and Historically Black Colleges and Universities (HBCUs).¹
- Identify action steps and implementation timelines to address recruitment efforts for instructional vacancy needs.
- Conduct regular meeting(s) with the established Recruitment Focus Group of African American community members to identify and discuss recruitment strategies.³
- Review position vacancies to tailor identified strategies to instructional vacancy needs.
- Advertise school choice options as part of recruiting to show diversity of programs and innovation that exists in SDIRC.
- Work with IRCEA to facilitate employment of African American instructional staff.¹
- List the NAACP as a community partner on district website (continued listing).¹
- Require school-based administration to interview, whenever possible, a diverse pool of applicants.¹

Staff Responsible

S. Bass, Deputy Superintendent

B. Hofer, Director of Recruitment, Retention, & Professional Practices

Considerations for Monitoring Progress

- How many contacts did the District make with HBCUs to further relationships with HBCUs?
- How many resulting contacts were made with prospective African American teacher candidates?
- What is the racial/ethnic composition of the District Recruitment Team?
- What information was gathered from the review of instructional vacancies by the Focus Group of African American community members?
- Has there been progress in the recruitment of African American teachers?
- Were diverse pools of applicants interviewed, whenever possible?

Action steps also support the following recommendations made by the 2019 Equity Committee:

¹Submit documentation showing that strategies of Section III: A-L have been implemented. If strategy is not working, show what steps have been taken to improve or replace said strategy.

²District submits a step by step plan of how African American teachers and instructional staff are recruited.

³Partner with community organizations, fraternities and sororities, IRSC for recruitment.

Artifacts of Actions Taken: Listing of career fairs attended and contacts with HBCUs, roster of district representative participating in contacts, action steps/timelines of recruitment efforts, meeting agenda(s) of the Focus Group of African American community members, advertisement of school choice options, contacts with IRCEA, webpage with NAACP listed as a community partner, vacancy report with race/ethnicity of applicants interviewed.

Progress Update

The Department of Recruitment, Retention, and Professional Practices has established a diverse recruitment team that assist with contacts with potential candidates. Currently, 60% of the staff members on the recruitment team are African American. Due to COVID-19, contacts made with HBCUs and during career fairs have been occurring virtually or via online

platforms. To date, for the 2020-2021 academic year, the District has made contact with 16 HBCUs as part of recruitment efforts.

The District has an established recruitment plan that includes information specific to minority recruitment. Additionally, the WEpromise program is being implemented to showcase strengths of the District and support recruitment efforts. Presently, 11% of certified instructors are African American, as compared with 18% of students in the District who are identified as African American. There has been a two-percentage point increase in the percentage of African American certified instructors since Quarter 4 of 2019-2020. Despite this increase, additional recruitment efforts are needed to align the percentage of African American instructors with the overall representation of African American students in the District. To continue to increase the recruitment of African American certified instructors, the District is implementing various strategies such as registering for virtual career fairs, publicizing the Wepromise program through social media, requiring principals to interview diverse applicants when possible, meeting with the SDIRC Recruitment Focus Group of African American American and posting vacancies on platforms such as the Diversity in Education website.

Racial/Ethnic Representation of the SDIRC Recruitment Team (%) Retrieved 02/22/21						
African American	American Indian/ Alaskan Native	Asian	Hispanic	Other	White, Non-Hispanic	
60%	0%	0%	6.7%	6.7%	26.7%	

Representation of Certified Instructors by Race/Ethnicity (%) Retrieved 02/23/21						
Race/Ethnicity	Quarter 4 (19-20)	Quarter 1 (20-21)	Quarter 2 (20-21)	Quarter 3 (20-21)		
African American	9%	11%	10%	11%		
White, Non-Hispanic	84%	82%	82%	82%		



Joint Plan Explanation of Artifacts for Action Steps

School District of Indian River County #SDIRCStrongerTogether

Date:	2/19/2021
Office/Department(s):	Office of Human Capital and Operations
Report generated by:	Beth Hofer, Director of Recruitment, Retention, and Professional Practices
Action Steps 1,3,7:	 Joint Plan Section III – Strategies for Recruitment of African American Teachers Action Steps: Ensure involvement of African American staff members in contacts with career placements offices and/or HBCUs. Utilize multiple methods of communication to establish and grow relationship between the District and Historically Black Colleges and Universities (HBCUs). Advertise school choice options as part of recruiting to show diversity of programs and innovation that exists in SDIRC.
Explanation of Evidence:	The SDIRC Recruitment Team consists of 15 members. Of the 15 members, 60% are African American, 7% are Hispanic, and 27% are White, non-Hispanic. For each Virtual Career Fair, a diverse group of team members are scheduled (when possible) to interact with potential future educators. The Virtual Fair list shows the fairs already attended and the members who participated. Also provided are the individual emails or correspondence between the Director of Recruitment and the contact person for HBCUs as well as a response from a candidate from the FAMU Virtual Fair. Please note that correspondence includes the link to the SDIRC SCHOOL CHOICE BOOKLET. Also provided are a few previous contacts with HBCUs from earlier in the year. Handshake is a platform that allows SDIRC to post positions specifically targeted at schools of choice. Attached is a list of jobs posted and what school was targeted.

Results of Action Taken: Results of actions taken so far this year are that we have made contacts with the following HBCUs- FAMU, Bethune-Cookman University, Florida Memorial University, Xavier University of Louisiana, Delaware State University, Grambling State University, University of Maryland Eastern Shore, Virginia State University, Morehouse College, Tennessee State University, South Carolina State University, Norfolk State University, Howard University, North Carolina A&T University, Spellman College, and Edward Waters College. Other contacts made include University of Florida, University of Central Florida, University of South Carolina, and University of Georgia.

Reflection/Next Steps:

ps: The Director of Recruitment will continue to build relationships with HBCUs and other career placement offices. Members of the SDIRC Recruitment Team will continue to participate in virtual career fairs and any other recruiting events scheduled. School choice options have been incorporated into the WEpromise Recruiting Video as well as part of the marketing for SDIRC.

STATE	CITY	RECRUITMENT EVENT	EVENT DATE	Attended
Florida	VIRTUAL	FIU Employer Virtual Open House	September 9, 2020	1
Florida	Vero Beach	SDIRC Career Fair	TBD (March 2021)	
Florida	Orlando	Great Florida Teach In	TBD (APRIL 2021)	
Virtual Career Fair	VIRTUAL	DIVERSITY in Ed Career Fair	October 2020	~
Florida	Orlando	Florida Fund for Minority Teachers	TBD	
Florida	VIRTUAL	University of Miami- HireACane Academy: Building a Culture of Inclusion	December 9, 2021	~
Florida	VIRTUAL	FAMU	January 27, 2021	~
Georgia	VIRTUAL	UGA Virtual Spring Career and Internship Fair 2021	February 3, 2021	~
South Carolina	VIRTUAL	USC Education Fair	February 9, 2021	~
Florida	VIRTUAL	FIU Virtual Career Fair ALL MAJORS Spring 2021	February 24, 2021	
Washington DC	VIRTUAL	Howard University Spring 2021 Virtual All Majors Career Fair	February 25, 2021	
Florida	VIRTUAL	Bethune-Cookman University's Spring 2021 Virtual Graduate School and Career Fair	March 17, 2021	
North Carolina	VIRTUAL	NC A&T Education Career Fair	March 9, 2021	
Alabama	VIRTUAL	UAB Education Interview Day- Spring 2021	March 31, 2021	

STATE	Participants	RECRUITMENT EVENT	EVENT DATE	Attended
Florida	Beth Hofer	FIU Employer Virtual Open House	September 9, 2020	~
Florida	Vero Beach	SDIRC Career Fair	TBD (March 2021)	
Florida	Orlando	Great Florida Teach In	TBD (APRIL 2021)	
Virtual Career Fair	Beth Hofer, Chris Cummings	DIVERSITY in Ed Career Fair	October 2020	~
Florida	Orlando	Florida Fund for Minority Teachers	TBD	
Florida	Beth Hofer	University of Miami- HireACane Academy: Building a Culture of Inclusion	December 9, 2021	~
Florida	Beth Hofer, Germaine Johnson, Jayde Norwood	FAMU	January 27, 2021	~
Georgia	Beth Hofer, Terri Beckham	UGA Virtual Spring Career and Internship Fair 2021	February 3, 2021	~
South Carolina	Beth Hofer, Ramon Echeverria	USC Education Fair	February 9, 2021	~
Florida	VIRTUAL	FIU Virtual Career Fair ALL MAJORS Spring 2021	February 24, 2021	
Washington DC	VIRTUAL	Howard University Spring 2021 Virtual All Majors Career Fair	February 25, 2021	
Florida	VIRTUAL	Bethune-Cookman University's Spring 2021 Virtual Graduate School and Career Fair	March 17, 2021	
North Carolina	VIRTUAL	NC A&T Education Career Fair	March 9, 2021	
Alabama	VIRTUAL	UAB Education Interview Day- Spring 2021	March 31, 2021	

Hofer, Beth

From:	handshake@mail.joinhandshake.com on behalf of Office of Career Services via joinhandshake.com <handshake@mail.joinhandshake.com></handshake@mail.joinhandshake.com>
Sent:	Thursday, February 11, 2021 2:12 PM
To:	Hofer, Beth
Subject:	Please Email Your Logo

CAUTION: This email originated from outside of the organization. Do not click links or open attachments unless you recognize the sender and know the content is safe.

Good afternoon,

Thank you for registering for our Graduate School and Career Fair. In an effort to increase student interest in the fair, please email your company/department's logo to mccallj@cookman.edu to be included in a flyer.

This flyer will list the graduate schools and employers attending the fair and will be emailed to students next week.

Should you have any questions or concerns, please contact me directly at mccallj@cookman.edu or 386-481-2425.

Junell McCall, M.S.' M.Ed. Associate Director of Career Services

This email was sent to Beth Hofer from Bethune-Cookman University. <u>Unsubscribe from Bethune-Cookman University</u> • <u>Unsubscribe from all Career Centers</u> P.O. Box 40770, San Francisco, CA 94140

Under Florida law, e-mail addresses are public records. If you do not want your e-mail address released in response to a public records request, do not send electronic mail to this entity. Instead, contact this office by phone or in writing. This communication may contain privileged and confidential information intended only for the addressee(s) named above. If you are not the intended recipient, you are hereby notified that any review, dissemination, distribution or duplication of this communication is strictly prohibited. If you are not the intended recipient, please notify the sender by reply email and destroy all copies of the original message. The School Board of Indian River County, Florida expressly prohibits bullying, including cyberbullying, by or towards any student or employee. See Policy 5517.01: Bullying and Harassment for additional information.

Hofer, Beth

From: Sent: To: Subject: Tamika Lee <tlee@desu.edu> Thursday, February 11, 2021 9:01 AM Hofer, Beth RE: CAREER FAIR

CAUTION: This email originated from outside of the organization. Do not click links or open attachments unless you recognize the sender and know the content is safe.

Good morning,

Thank you for your email. Unfortunately our Spring fair is completely full and all booths have been accounted for. However we will be hosting a March Madness Mini Career Fairs specific to career fields/colleges next month. More information will be shared end of this month. I can include you in that email if you are interested?

Kind regards, Tamika

From: Hofer, Beth <Beth.Hofer@indianriverschools.org> Sent: Wednesday, February 10, 2021 10:16 PM To: Tamika Lee <tlee@desu.edu> Subject: CAREER FAIR

Good evening!

The School District of Indian River County wants to be part of your career fair. We have several employees who are graduates of Delaware State University! Please add us to the waiting list or let me know if we can join!

Thank you for your consideration.



BETH HOFER

Director of Recruitment, Retention and Professional Practices School District of Indian River County Beth.Hofer@indianriverschools.org

772-564-3148

Under Florida law, e-mail addresses are public records. If you do not want your e-mail address released in response to a public records request, do not send electronic mail to this entity. Instead, contact this office by phone or in writing. This communication may contain privileged and confidential information intended only for the addressee(s) named above. If you are not the intended recipient, you are hereby notified that any review, dissemination, distribution or duplication of this communication is strictly prohibited. If you are not the intended recipient, please notify the sender by reply email and destroy all copies of the original message. The School Board of Indian River County, Florida expressly prohibits bullying, including cyberbullying, by or towards any student or employee. See Policy 5517.01: Bullying and Harassment for additional information.

Hofer, Beth

From:	handshake@mail.joinhandshake.com on behalf of Center for Career and Professional
	Success via joinhandshake.com <handshake@mail.joinhandshake.com></handshake@mail.joinhandshake.com>
Sent:	Wednesday, February 10, 2021 4:54 PM
To:	Hofer, Beth
Subject:	Howard University Spring Break Notification

CAUTION: This email originated from outside of the organization. Do not click links or open attachments unless you recognize the sender and know the content is safe.



Greetings,

Employers, this email is being sent to notify you of the dates of the Howard University Spring Break week, scheduled for March 6 - 14, 2021. The campus will be closed to <u>all</u> activities related to career services. Please schedule any virtual Events or virtual Interviews before or after that week. Thank you, in advance, for your kind consideration of this request.

Sincerely,

The CCPS Team

"Excellence in Truth and Service"

We want to hear from you! Tell us how we are doing here.

Follow us on Facebook, Twitter, and Instagram! F @CCPSHoward | T @HowardCCPS | I howardccps



camerservices®howard.edu | careerservices.howard.edu | howard.joinhandshake.com

This email was sent to Beth Hofer from Howard University. <u>Unsubscribe from Howard University</u> • <u>Unsubscribe from all Career Centers</u> P.O. Box 40770, San Francisco, CA 94140

From: Sent: To: Subject: Handshake <handshake@notifications.joinhandshake.com> Wednesday, February 10, 2021 10:07 PM Hofer, Beth You have a new notification on Handshake

CAUTION: This email originated from outside of the organization. Do not click links or open attachments unless you recognize the sender and know the content is safe.

Handshake You're in!

Hello Beth,



Good news Beth Hofer! You have been approved to post jobs, post events at Norfolk State University

You're now well on your way to activating your university network and unlocking a world of possibilities!

If you'd no longer like to receive emails like this you can sign in to manage your notification preferences or unsubscribe.



P.O. Box 40770, San Francisco, CA 94140

From: Sent: To: Subject: Handshake <handshake@notifications.joinhandshake.com> Wednesday, February 10, 2021 11:44 PM Hofer, Beth You have a new notification on Handshake

CAUTION: This email originated from outside of the organization. Do not click links or open attachments unless you recognize the sender and know the content is safe.

Handshake You're in!

Hello Beth,



Good news Beth Hofer! You have been approved to create interview schedules, post jobs, post events at Grambling State University

You're now well on your way to activating your university network and unlocking a world of possibilities!

If you'd no longer like to receive emails like this you can sign in to manage your notification preferences or unsubscribe.



P.O. Box 40770, San Francisco, CA 94140

From:	Handshake <handshake@notifications.joinhandshake.com></handshake@notifications.joinhandshake.com>
Sent:	Thursday, February 11, 2021 6:26 AM
To:	Hofer, Beth
Subject:	You have a new notification on Handshake

CAUTION: This email originated from outside of the organization. Do not click links or open attachments unless you recognize the sender and know the content is safe.

ii Handshake You're in!

Hello Beth,



Good news Beth Hofer! You have been approved to search students, post work study jobs, post jobs, message students at <u>Morehouse College</u>

You're now well on your way to activating your university network and unlocking a world of possibilities!

If you'd no longer like to receive emails like this you can sign in to manage your notification preferences or unsubscribe.



P.O. Box 40770, San Francisco, CA 94140

From: Sent: To: Subject: Handshake <handshake@notifications.joinhandshake.com> Thursday, February 11, 2021 8:06 AM Hofer, Beth You have a new notification on Handshake

CAUTION: This email originated from outside of the organization. Do not click links or open attachments unless you recognize the sender and know the content is safe.

Handshake You're in!

Hello Beth,



Good news Beth Hofer! You have been approved to create interview schedules, post jobs, post events at Virginia State University

You're now well on your way to activating your university network and unlocking a world of possibilities!

If you'd no longer like to receive emails like this you can sign in to manage your notification preferences or unsubscribe.

Handshake

P.O. Box 40770, San Francisco, CA 94140

From: Sent: To: Subject:

Handshake <handshake@notifications.joinhandshake.com> Thursday, February 11, 2021 8:23 AM Hofer, Beth You have a new notification on Handshake

CAUTION: This email originated from outside of the organization. Do not click links or open attachments unless you recognize the sender and know the content is safe.

Handshake You're in!

Hello Beth,



Good news Beth Hofer! You have been approved to post jobs, post events at University of Maryland Eastern Shore

You're now well on your way to activating your university network and unlocking a world of possibilities!

If you'd no longer like to receive emails like this you can sign in to manage your notification preferences or unsubscribe.



P.O. Box 40770, San Francisco, CA 94140

From: Sent: To: Subject: Handshake <handshake@notifications.joinhandshake.com> Thursday, February 11, 2021 2:13 PM Hofer, Beth You have a new notification on Handshake

CAUTION: This email originated from outside of the organization. Do not click links or open attachments unless you recognize the sender and know the content is safe.

Handshake You're in!

Hello Beth,



Good news Beth Hofer! You have been approved to create interview schedules, post jobs, post events at <u>Xavier University of Louisiana</u>

You're now well on your way to activating your university network and unlocking a world of possibilities!

If you'd no longer like to receive emails like this you can sign in to manage your notification preferences or unsubscribe.



P.O. Box 40770, San Francisco, CA 94140

From: Sent: To: Subject:

Friday, February 12, 2021 5:51 AM Hofer, Beth Re: Indian River County Schools

CAUTION: This email originated from outside of the organization. Do not click links or open attachments unless you recognize the sender and know the content is safe.

Good morning Mrs. Hofer!

I apologize on the late email, for some reason I did not see this until I respond to your most recent email. Thank you so much for your very good news. I am very appreciative to be offered this opportunity in my home town school district. I will take this under deep thought and consideration and let you know my decision and also any questions. Again, thank you for this opportunity and expect to hear back from me soon!

Respectfully,

On Thu, Feb 4, 2021 at 9:07 AM Hofer, Beth < Beth.Hofer@indianriverschools.org> wrote:

Good morning Ms. Green!

I have good news and good news.

We are happy to offer you an instructional position upon graduation. Please see attached Conditional Letter of Employment for school year 2022-2023.

If you agree, please complete bottom section and return to me by email or mail.

Also, I have looked into the possibility of doing a summer 2021 internship and can offer you an opportunity to intern with a high school principal.

So, if you are interested in that opportunity, please let me know and we can set up a meeting with the principal and go over the specifics.



BETH HOFER

Director of Recruitment, Retention and Professional Practices School District of Indian River County Beth.Hofer@indianriverschools.org

Follow @recruitSDIRC on TWITTER

772-564-3148

From: Sent: To: Subject:

Friday, February 12, 2021 5:39 AM Hofer, Beth Re: WHY SDIRC?

CAUTION: This email originated from outside of the organization. Do not click links or open attachments unless you recognize the sender and know the content is safe.

Good morning Mrs. Hofer,

Thank you so much for your email and my apologies for the late response! The link sent is the link for the summer internship program correct? I just thought to ask because I don't Graduate until 2022, so I just want to make sure that I'm applying for the right thing.

Respectfully,



On Wed, Feb 10, 2021 at 6:35 PM Hofer, Beth <<u>Beth.Hofer@indianriverschools.org</u>> wrote: Good evening! Please see link below to apply for an elementary or secondary instructional position for the 2021-2022 school year. The job id#s are below.

Also, below are links to the School Choice booklet and our SDIRC Recruitment Video!

https://www.indianriverschools.org/departments/jobs

Jobs - School District of Indian River County

×

Come Work With Us! The School District of Indian River County is nestled beside the Atlantic Ocean, halfway down the east coast of Florida. Centrally located 75 miles south of the Kennedy Space Center and 135 miles north of Miami, our 543 square miles contain beautiful beaches, immaculate ocean and river front communities, and endless groves of renowned Indian River oranges and grapefruit.

www.indianriverschools.org

4

Teacher, Elementary (2021-2022)

Position Type:

Elementary School Teaching

Date Posted:

+ 2/10/2021

Location:

Human Resources

Additional Information: Show/Hide

Teacher, Secondary (2021-2022)

Position Type:

High School Teaching

Date Posted:

2/10/2021

Location:

Human Resources

Additional Information: Show/Hide

Why SDIRC? Because WE PROMISE!

https://youtu.be/HBmCeAgfpfU

School Choice Booklet! https://www.flipsnack.com/innovatesdirc/sdirc-choice-booklet/full-view.html



SDIRC Choice Booklet

Flipsnack is a digital catalog maker that makes it easy to create, publish and share html5 flipbooks. Upload a PDF or design from scratch flyers, magazines, books and more.

www.flipsnack.com

Thanks so much for meeting with SDIRC! We are so excited about your interest in Indian River County. Please let me know if you would like a virtual meeting with one of the schools or if you would like to connect about your internship!



BETH HOFER

Director of Recruitment, Retention and Professional Practices School District of Indian River County Beth.Hofer@indianriverschools.org

772-564-3148

From: Sent: To: Subject: Hofer, Beth Monday, October 12, 2020 4:08 PM 'Trina Edwards' RE: DIVERSITY in Ed Virtual Recruitment Fair Update

Thanks Trina! I am new to Handshake. So, I am trying to navigate that!



BETH HOFER

Director of Recruitment, Retention and Professional Practices School District of Indian River County Beth.Hofer@indianriverschools.org

Follow @recruitSDIRC on TWITTER 772-564-3148

Under Florida law, e-mail addresses are public records. If you do not want your e-mail address released in response to a public records request, do not send electronic mail to this entity. Instead, contact this office by phone or in writing. This communication may contain privileged and confidential information intended only for the addressee(s) named above. If you are not the intended recipient, you are hereby notified that any review, dissemination, distribution or duplication of this communication is strictly prohibited. If you are not the intended recipient, please notify the sender by reply email and destroy all copies of the original message. The School Board of Indian River County, Florida expressly prohibits bullying, including cyberbullying, by or towards any student or employee. See Policy 5517.01: Bullying and Harassment for additional information.

From: Trina Edwards <trina@diversityined.com> Sent: Saturday, October 10, 2020 2:08 PM To: Editor@DiversityinEd <editor@diversityined.com> Cc: Trina Edwards <trina@diversityined.com> Subject: DIVERSITY in Ed Virtual Recruitment Fair Update

CAUTION: This email originated from outside of the organization. Do not click links or open attachments unless you recognize the sender and know the content is safe.

Dear Diversity Recruitment Partner,

The upcoming Virtual Teacher Recruitment Fair is on October 28, so it's time to make sure everyone is prepared. <u>Please save the date: October 21, 2020 at 12pm, CST for a 30 minute virtual fair information session.</u>

Also, remember to invite candidates through Handshake. We're available should you have questions or require assistance.

Kind regards, Trina



Trina Edwards Publisher DIVERSITY in Ed Magazine & Online Service 825 Town & Country Lane, Suite 1200 Houston, TX 77024 Ph. (281) 265-2473 www.DiversityinEd.com

We know diversity!



From: Sent: To: Subject: Attachments: Hofer, Beth Monday, October 19, 2020 4:51 PM careerdevelopmentcenter@tnstate.edu Indian River County, Florida WHY SDIRC flyer.pdf; WEpromiselogo.PNG

Good afternoon,

I am the new Director of Recruitment and Retention for the School District of Indian River County, Florida.

In my new role, I am excited to share some information about our school district and our WEpromise program!

I look forward to inviting graduating education majors to see WHY SDIRC!

If you have any questions, please do not hesitate to call or email. Please follow me on Twitter @recruitSDIRC!



BETH HOFER

Director of Recruitment, Retention and Professional Practices School District of Indian River County Beth.Hofer@indianriverschools.org

Follow @recruitSDIRC on TWITTER 772-564-3148

From: Sent: To: Subject: Attachments: Hofer, Beth Monday, October 19, 2020 4:53 PM careercenter@scsu.edu Why SDIRC? WEpromiselogo.PNG; WHY SDIRC flyer.pdf

Good afternoon,

I am the new Director of Recruitment and Retention for the School District of Indian River County, Florida.

In my new role, I am excited to share some information about our school district and our WEpromise program!

I look forward to inviting graduating education majors to see WHY SDIRC!

If you have any questions, please do not hesitate to call or email. Please follow me on Twitter @recruitSDIRC!



BETH HOFER

Director of Recruitment, Retention and Professional Practices School District of Indian River County Beth.Hofer@indianriverschools.org

Follow @recruitSDIRC on TWITTER 772-564-3148

From: Sent: To: Subject: Attachments:

Hofer, Beth Monday, October 19, 2020 4:55 PM careers@morgan.edu Why Indian River County Schools? WHY SDIRC flyer.pdf; WEpromiselogo.PNG

Good afternoon!

I am the new Director of Recruitment and Retention for the School District of Indian River County, Florida.

In my new role, I am excited to share some information about our school district and our WEpromise program!

I look forward to inviting graduating education majors to see WHY SDIRC!

If you have any questions, please do not hesitate to call or email. Please follow me on Twitter @recruitSDIRC!



BETH HOFER

Director of Recruitment, Retention and Professional Practices School District of Indian River County Beth.Hofer@indianriverschools.org

Follow @recruitSDIRC on TWITTER 772-564-3148

From: Sent: To: Subject: Attachments: Hofer, Beth Monday, October 19, 2020 4:58 PM 'careerservices@vsu.edu' Why SDIRC? WEpromiselogo.PNG; WHY SDIRC flyer.pdf

Good afternoon!

I am the new Director of Recruitment and Retention for the School District of Indian River County, Florida.

In my new role, I am excited to share some information about our school district and our WEpromise program!

I look forward to inviting graduating education majors to see WHY SDIRC!

If you have any questions, please do not hesitate to call or email. Please follow me on Twitter @recruitSDIRC!



BETH HOFER

Director of Recruitment, Retention and Professional Practices School District of Indian River County Beth.Hofer@indianriverschools.org

Follow @recruitSDIRC on TWITTER 772-564-3148

 From:
 Hofer, Beth

 Sent:
 Wednesday, October 28, 2020 9:24 AM

 To:
 Echeverria, Ramon; Harris, Takeisha; Cummings, Christopher

 Subject:
 FW: DIVERSITY in Ed — PLEASE READ ENTIRE MESSAGE

 Importance:
 High

Good morning,

Hopefully you received a similar email yesterday for the Diversity in Education Virtual Fair today.

Please let me know if you are able to join me anytime between 11-2pm.



BETH HOFER

Director of Recruitment, Retention and Professional Practices School District of Indian River County Beth.Hofer@indianriverschools.org

Follow @recruitSDIRC on TWITTER 772-564-3148

Under Florida law, e-mail addresses are public records. If you do not want your e-mail address released in response to a public records request, do not send electronic mail to this entity. Instead, contact this office by phone or in writing. This communication may contain privileged and confidential information intended only for the addressee(s) named above. If you are not the intended recipient, you are hereby notified that any review, dissemination, distribution or duplication of this communication is strictly prohibited. If you are not the intended recipient, please notify the sender by reply email and destroy all copies of the original message. The School Board of Indian River County, Florida expressly prohibits bullying, including cyberbullying, by or towards any student or employee. See Policy 5517.01: Bullying and Harassment for additional information.

From: Trina Edwards <trina@diversityined.com> Sent: Tuesday, October 27, 2020 11:38 AM To: Editor@DiversityinEd <editor@diversityined.com> Subject: DIVERSITY in Ed — PLEASE READ ENTIRE MESSAGE Importance: High

CAUTION: This email originated from outside of the organization. Do not click links or open attachments unless you recognize the sender and know the content is safe.

Hello!

The October 28, 2020 (11am-4pm, CST) Virtual "Meet & Greet" Teacher Recruitment Event is tomorrow. <u>PLEASE NOTE</u> that booths are set-up by states or regions to ensure candidiates visit all schools, districts and grad schools in a timly manner.

- Here's the link to a brief virtual platform information session video https://player.vimeo.com/video/471379285
- Login URL is https://diversityined.vfairs.com (DO NOT register, just login)
- Username is your email address
- Password is Diversity1020

We are still updating the booths with information, and appreciate you patience. If you are not able to log on, please email me.

Trina



Trina Edwards Publisher DIVERSITY in Ed Magazine & Online Service 825 Town & Country Lane, Suite 1200 Houston, TX 77024 Ph. (281) 265-2473 www.DiversityinEd.com

We know diversity!



From: Sent: To: Subject: Attachments: Hofer, Beth Monday, November 2, 2020 10:08 AM cocodelbueno@gmail.com Indian River County Florida WHY SDIRC flyer.pdf

Good morning Mr. Veve!

I found your resume through Diversity in ED virtual fair.

We have a unique Dual Language Program Elementary School, Fellsmere Elementary, that I thought you might want to look into.

https://fes.indianriverschools.org/

We are always looking for creative, innovative, student-centered teachers.

Please let me know if you have any questions!



BETH HOFER

Director of Recruitment, Retention and Professional Practices School District of Indian River County Beth.Hofer@indianriverschools.org

Follow @recruitSDIRC on TWITTER 772-564-3148

From:Hofer, BethSent:Monday, November 2, 2020 10:14 AMTo:jamesghana2011@yahoo.comSubject:Indian River County SchoolsAttachments:WHY SDIRC flyer.pdf

Good morning Mr. Klutsey,

I am the new Director of Recruitment for the School District of Indian River County Schools.

I found your resume through the Diversity in Education Virtual Fair. Are you currently looking for a teacher position?

Let me know if you have any questions. I have attached a fiver with some highlights of our district.



BETH HOFER

Director of Recruitment, Retention and Professional Practices School District of Indian River County Beth.Hofer@indianriverschools.org

Follow @recruitSDIRC on TWITTER 772-564-3148

From: Sent: To: Subject: Attachments: Hofer, Beth Monday, November 2, 2020 10:18 AM jhakemian@gmail.com Indian River County Schools WHY SDIRC flyer.pdf

Good morning!

I found your resume through the Diversity in Education Virtual Fair.

Are you currently looking for a position? Our county has a growing leadership academy and a small-town family feel.

Please see flyer attached for highlights.

I would be happy to discuss your career goals and what Indian River County has to offer.



BETH HOFER

Director of Recruitment, Retention and Professional Practices School District of Indian River County Beth.Hofer@indianriverschools.org

Follow @recruitSDIRC on TWITTER 772-564-3148

 From:
 Hofer, Beth

 Sent:
 Monday, November 2, 2020 10:24 AM

 To:
 'kitta841@gmail.com'

 Subject:
 Indian River County Schools

 Attachments:
 WHY SDIRC flyer.pdf

Good morning Ms. Henry!

Are you looking to challenge yourself professionally and make a difference in the lives of children?

We are looking for innovative, student-centered educators who are looking to be leaders!

Please see attached flyer with highlights of our school district.

As the new Director of Recruitment for the School District of Indian River County Schools in beautiful Vero Beach, Florida, I am looking to bring in the best of the best!

Let me know if you have questions or a good time to speak with you!



BETH HOFER

Director of Recruitment, Retention and Professional Practices School District of Indian River County Beth.Hofer@indianriverschools.org

Follow @recruitSDIRC on TWITTER 772-564-3148

From:	Handshake <handshake@notifications.joinhandshake.com></handshake@notifications.joinhandshake.com>
Sent:	Thursday, February 11, 2021 10:29 AM
To:	Hofer, Beth
Subject:	Invoice for School District of Indian River County Employer: Registration for Bethune-
-250	Cookman University's Spring 2021 Virtual Graduate School and Career Fair at Bethune-
	Cookman University

CAUTION: This email originated from outside of the organization. Do not click links or open attachments unless you recognize the sender and know the content is safe.

Handshake Your invoice has arrived!



Hello Beth,

Invoice #547 for School District of Indian River County:

Your invoice has arrived! Bethune-Cookman University has invoiced you for your <u>'Bethune-Cookman University's Spring 2021 Virtual Graduate School and</u> <u>Career Fair</u> career fair registration. Your total comes to **\$150.00**.

Download Invoice

You can view more details about your registration at any time on Handshake.

Junell McCall says:

Thank you for your interest in our Fall Career Fair.

Should you desire to pay over the phone, call our cashier's office at 386-481-

2292 or 386-481-2289.

If you are paying by check - please make checks payable to: Bethune-Cookman University Memo: Fall Career Fair Include tax id#

Please mail to: Bethune-Cookman University Attn: Office of Career Services 640 Dr. Mary McLeod Bethune Blvd. Daytona Beach, FL 32114

Should you have any questions, feel free to contact us.

Regards, Office of Career Services 386-481-2143 or 386-481-2425

Registration Date: 02/11/2021

Employer: School District of Indian River County

Registrant: Beth Hofer

Date Attending:

Wednesday, Mar 17, 3:00 pm - 7:00 pm EDT

Please contact the career fair host for any questions:

Name: Junell McCall

Email Address: mccallj@cookman.edu

You can Pay Here using a credit card.

Bethune-Cookman University has indicated they'll be able to take payments manually for this career fair.

Please use the link above to pay by credit card or you may contact the Cashier's Office directly at 386-481-2292 or 386-481-2289 to pay over the phone.

Thank you, Bethune-Cookman University

If you'd no longer like to receive emails like this you can sign in to manage your notification preferences or unsubscribe.

Handshake

P.O. Box 40770, San Francisco, CA 94140

			Type to search	Search	Create Job (/jobs/ne	W)
Ac	tive Expired Al	Declined N	ot Posted	VIEW	BY School Je	ob
	ID ¢	Job ¢	Applicants :	School \$	Expires *	1
	4449022 (/jobs/4449022)	ESE Teacher (/jobs/4449022)	<pre> 0 (/jobs/4449022/applications? schools[]=26) </pre>	Stanford University (/jobs/4449022	6/1/2021 (/jobs/4449022)	
	4449022 (/jobs/4449022)	ESE Teacher (/jobs/4449022)	0 (/jobs/4449022/applications? schools[]=392)	Howard University (/jobs/4449022	6/1/2021 (/jobs/4449022)	ļ
	4449022 (/jobs/4449022)	ESE Teacher (/jobs/4449022)	<pre> 0 (/jobs/4449022/applications? schools[]=475) </pre>	Tuskegee University (/jobs/4449022	6/1/2021 (/jobs/4449022)	ç ñ
	4449022 (/jobs/4449022)	ESE Teacher (/jobs/4449022)	0 (/jobs/4449022/applications? schools[]=124)	University of South Carolina (/jobs/4449022	6/1/2021 (/jobs/4449022)	
	4449022 (/jobs/4449022)	ESE Teacher (/jobs/4449022)	▲ O/jobs/4449022/applications? schools[]=544)	Bethune- Cookman University (/jobs/4449022	6/1/2021 (/jobs/4449022) 2)	
	4449022 (/jobs/4449022)	ESE Teacher (/jobs/4449022)	<pre> 0 (/jobs/4449022/applications? schools[]=474) </pre>	Tennessee State University (/jobs/4449022		i i
	4449022 (/jobs/4449022)	ESE Teacher (/jobs/4449022)	0 (/jobs/4449022/applications? schools[]=267)	Alabama A&M University (/jobs/4449022	6/1/2021 (/jobs/4449022)	
	4449022 (/jobs/4449022)	ESE Teacher (/jobs/4449022)	0 (/jobs/4449022/applications? schools[]=11)	Baylor University (/jobs/4449022	6/1/2021 (/jobs/4449022)	
	4449023 (/jobs/4449023)	Elementary Teacher (2021- 2022 school year) Job ID#4912 (/jobs/4449023)	<pre>0 (/jobs/4449023/applications? schools[]=544)</pre>	Bethune- Cookman University (/jobs/4449023	6/1/2021 (/jobs/4449023) 3)	
2	4449022 (/jobs/4449022)	ESE Teacher (/jobs/4449022)	<pre> 0 (/jobs/4449022/applications? schools[]=436)</pre>	Florida Agricultural & Mechanical University (/jobs/4449022	6/1/2021 (/jobs/4449022) 2)	
	4449022 (/jobs/4449022)	ESE Teacher (/jobs/4449022)	0 (/jobs/4449022/applications? schools[]=929)	North Carolina A&T State University (/jobs/4449022	6/1/2021 (/jobs/4449022)	

2/21/2021

Jobs | Handshake

	ID \$	Job t	Applicants :	School :	Expires -	s
	4449022 (/jobs/4449022)	ESE Teacher (/jobs/4449022)	0 (/jobs/4449022/applications? schools[]=988)	Florida Memorial University (/jobs/4449022)	6/1/2021 (/jobs/4449022)	A (/
	4449022 (/jobs/4449022)	ESE Teacher (/jobs/4449022)	<pre> 0 (/jobs/4449022/applications? schools[]=165)</pre>	Spelman College (/jobs/4449022)	6/1/2021 (/jobs/4449022)	A U
	4449022 (/jobs/4449022)	ESE Teacher (/jobs/4449022)	<pre> 0 (/jobs/4449022/applications? schools[]=36)</pre>	University of Delaware (/jobs/4449022)	6/1/2021 (/jobs/4449022)	P (/
	4449022 (/jobs/4449022)	ESE Teacher (/jobs/4449022)	<pre> 0 (/jobs/4449022/applications? schools[]=17) </pre>	DePaul University (/jobs/4449022)	6/1/2021 (/jobs/4449022)	Р (/
	4449024 (/jobs/4449024)	Secondary Teacher (Middle and High School) Job ID#4913 (/jobs/4449024)	▲ 0 (/jobs/4449024/applications? schools[]=988)	Florida Memorial University (/jobs/4449024)	7/1/2021 (/jobs/4449024)	A (/
	4449024 (/jobs/4449024)	Secondary Teacher (Middle and High School) Job ID#4913 (/jobs/4449024)	<pre> 0 (/jobs/4449024/applications? schools[]=124) </pre>	University of South Carolina (/jobs/4449024)	7/1/2021 (/jobs/4449024)	P (/
D	4449024 (/jobs/4449024)	Secondary Teacher (Middle and High School) Job ID#4913 (/jobs/4449024)	▲ 0 (/jobs/4449024/applications? schools[]=165)	Spelman College (/jobs/4449024)	7/1/2021 (/jobs/4449024)	Ŷ
	4449023 (/jobs/4449023)	Elementary Teacher (2021- 2022 school year) Job ID#4912 (/jobs/4449023)	<pre> 0 (/jobs/4449023/applications? schools[]=11) </pre>	Baylor University (/jobs/4449023)	7/1/2021 (/jobs/4449023)	P
	4449023 (/jobs/4449023)	Elementary Teacher (2021- 2022 school year) Job ID#4912 (/jobs/4449023)	<pre> 0 (/jobs/4449023/applications? schools[]=26) </pre>	Stanford University (/jobs/4449023)	7/1/2021 (/jobs/4449023)	40
	4449023 (/jobs/4449023)	Elementary Teacher (2021- 2022 school year) Job ID#4912 (/jobs/4449023)	0 (/jobs/4449023/applications? schools[]=475)	Tuskegee University (/jobs/4449023)	7/1/2021 (/jobs/4449023)	40
	4449024 (/jobs/4449024)	Secondary Teacher (Middle and High School) Job ID#4913 (/jobs/4449024)	▲ 0 (/jobs/4449024/applications? schools[]=36)	University of Delaware (/jobs/4449024)	7/1/2021 (/jobs/4449024)	P (/

138

https://app.joinhandshake.com/jobs/unified_search?ajax=true&query=&category=EmployerPostings&page=1&per_page=25&sort_direction=asc&sort_...

2/21/2021

41

Jobs | Handshake

۲

Applicants :	School \$	Expires •	S
(/jobs/4449023/applications? schools[]=267)	Alabama A&M University (/jobs/4449023)	7/1/2021 (/jobs/4449023)	Â
(/jobs/4449023/applications? schools[]=988)	Florida Memorial University (/jobs/4449023)	7/1/2021 (/jobs/4449023)	AU
(/jobs/4449024/applications? schools[]=544)	Bethune- Cookman University (/jobs/4449024)	7/1/2021 (/jobs/4449024)	AU
	21-	 Alabama A&M University (/jobs/4449023/applications? schools[]=267) Alabama A&M University (/jobs/4449023) Alabama A&M University (/jobs/4449023) Florida Memorial University (/jobs/4449023) Schools[]=988) Bethune- Cookman University (/jobs/4449024/applications? schools[]=544) 	 Alabama A&M University (/jobs/4449023/applications? schools[]=267) Alabama A&M University (/jobs/4449023) Control (/jobs/4449023/applications? schools[]=988) Florida Memorial University (/jobs/4449023) Florida Memorial University (/jobs/4449023) Florida Memorial University (/jobs/4449023) Memorial University (/jobs/4449023) Memorial University (/jobs/4449023) Memorial University (/jobs/4449023) Memorial University (/jobs/4449023) Memorial University (/jobs/4449023) Memorial University (/jobs/4449024) Memorial University (/jobs/4449024) Memorial University (/jobs/4449024)

Job	S viewing all Scho	ol District of Indian	River County jobs Edit this			
			Type to search	Search	Create Job (/jobs/	new)
Ad	tive Expired	All Declined M	Not Posted	VIEW	BY School	Job
	ID :	Job \$	Applicants :	School \$	Expired -	Stat
	4251728 (/jobs/4251728)	ESE teacher (/jobs/4251728)	0 (/jobs/4251728/applications? schools[]=124)	University of South Carolina (/jobs/4251728)	2/5/2021 (/jobs/4251728)	Exp (/jot
	4251728 (/jobs/4251728)	ESE teacher (/jobs/4251728)	0 (/jobs/4251728/applications? schools[]=267)	Alabama A&M University (/jobs/4251728)	2/5/2021 (/jobs/4251728)	Exp (/jot
	4251728 (/jobs/4251728)	ESE teacher (/jobs/4251728)	<pre> 0 (/jobs/4251728/applications? schools[]=929)</pre>	North Carolina A&T State University (/jobs/4251728)	2/5/2021 (/jobs/4251728)	Exp (/jot
	4251728 (/jobs/4251728)	ESE teacher (/jobs/4251728)	0 (/jobs/4251728/applications? schools[]=165)	Spelman College (/jobs/4251728)	2/5/2021 (/jobs/4251728)	Exp (/jot
	4251728 (/jobs/4251728)	ESE teacher (/jobs/4251728)	<pre> 0 (/jobs/4251728/applications? schools[]=474) </pre>	Tennessee State University (/jobs/4251728)	2/5/2021 (/jobs/4251728)	Exp (/jot
	4251728 (/jobs/4251728)	ESE teacher (/jobs/4251728)	0 (/jobs/4251728/applications? schools[]=26)	Stanford University (/jobs/4251728)	2/5/2021 (/jobs/4251728)	Exp (/joł
	4251728 (/jobs/4251728)	ESE teacher (/jobs/4251728)	■ 0 (/jobs/4251728/applications? schools[]=544)	Bethune- Cookman University (/jobs/4251728)	2/5/2021 (/jobs/4251728)	Exp (/jot
	4251728 (/jobs/4251728)	ESE teacher (/jobs/4251728)	0 (/jobs/4251728/applications? schools[]=36)	University of Delaware (/jobs/4251728)	2/5/2021 (/jobs/4251728)	Exp (/jot
	4251728 (/jobs/4251728)	ESE teacher (/jobs/4251728)	0 (/jobs/4251728/applications? schools[]=392)	Howard University (/jobs/4251728)	2/5/2021 (/jobs/4251728)	Exp (/jot
	4251728 (/jobs/4251728)	ESE teacher (/jobs/4251728)	0 (/jobs/4251728/applications? schools[]=475)	Tuskegee University (/jobs/4251728)	2/5/2021 (/jobs/4251728)	Exp (/joł
	4251728 (/jobs/4251728)	ESE teacher (/jobs/4251728)	<pre> 0 (/jobs/4251728/applications? schools[]=988)</pre>	Florida Memorial University (/jobs/4251728)	2/5/2021 (/jobs/4251728)	Exp (/jot
	4251728 (/jobs/4251728)	ESE teacher (/jobs/4251728)	■ 0 (/jobs/4251728/applications? schools[]=436)	Florida Agricultural & Mechanical University (/jobs/4251728)	2/5/2021 (/jobs/4251728)	Exp (/jot

https://app.joinhandshake.com/jobs/unified_search?ajax=true&query=&category=EmployerPostings&page=1&per_page=25&sort_direction=desc&sort...

2/21/2021

Jobs | Handshake

ID \$	Job \$	Applicants :	School :	Expired +	Stat
4142088 (/jobs/4142088)	Teacher, Intermediate Elementary (/jobs/4142088)	<pre> 0 (/jobs/4142088/applications? schools[]=435) </pre>	AUGUSTA UNIVERSITY (/jobs/4142088)	11/6/2020 (/jobs/4142088)	Exp (/jot
4142088 (/jobs/4142088)	Teacher, Intermediate Elementary (/jobs/4142088)	<pre> 0 (/jobs/4142088/applications? schools[]=76) </pre>	Michigan State University (/jobs/4142088)	11/6/2020 (/jobs/4142088)	Exp (/jot
4142088 (/jobs/4142088)	Teacher, Intermediate Elementary (/jobs/4142088)	0 (/jobs/4142088/applications? schools[]=124)	University of South Carolina (/jobs/4142088)	11/6/2020 (/jobs/4142088)	Exp (/jot
4142088 (/jobs/4142088)	Teacher, Intermediate Elementary (/jobs/4142088)	0 (/jobs/4142088/applications? schools[]=81)	University of Colorado Denver (/jobs/4142088)	11/6/2020 (/jobs/4142088)	Exp (/jot
4142088 (/jobs/4142088)	Teacher, Intermediate Elementary (/jobs/4142088)	<pre> 0 (/jobs/4142088/applications? schools[]=16) </pre>	The University of Michigan (/jobs/4142088)	11/6/2020 (/jobs/4142088)	Exp (/jot
4142088 (/jobs/4142088)	Teacher, Intermediate Elementary (/jobs/4142088)	<pre> 0 (/jobs/4142088/applications? schools[]=18)</pre>	Western Michigan University (/jobs/4142088)	11/6/2020 (/jobs/4142088)	Exp (/jot
4142088 (/jobs/4142088)	Teacher, Intermediate Elementary (/jobs/4142088)	<pre> 0 (/jobs/4142088/applications? schools[]=2) </pre>	Eastern Michigan University (/jobs/4142088)	11/6/2020 (/jobs/4142088)	Pen (/jot
4142088 (/jobs/4142088)	Teacher, Intermediate Elementary (/jobs/4142088)	0 (/jobs/4142088/applications? schools[]=943)	University of Alabama at Birmingham (/jobs/4142088)	11/6/2020 (/jobs/4142088)	Exp (/jot
4142088 (/jobs/4142088)	Teacher, Intermediate Elementary (/jobs/4142088)	0 (/jobs/4142088/applications? schools[]=276)	University of North Carolina - Chapel Hill (/jobs/4142088)	11/6/2020 (/jobs/4142088)	Exp (/jot
4142088 (/jobs/4142088)	Teacher, Intermediate Elementary (/jobs/4142088)	0 (/jobs/4142088/applications? schools[]=544)	Bethune- Cookman University (/jobs/4142088)	11/6/2020 (/jobs/4142088)	Exp (/jot
4142088 (/jobs/4142088)	Teacher, Intermediate Elementary (/jobs/4142088)	<pre> 0 (/jobs/4142088/applications? schools[]=436)</pre>	Florida Agricultural & Mechanical University (/jobs/4142088)	11/6/2020 (/jobs/4142088)	Exp (/joł
4142088 (/jobs/4142088)	Teacher, Intermediate Elementary (/jobs/4142088)	0 (/jobs/4142088/applications? schools[]=988)	Florida Memorial University (/jobs/4142088)	11/6/2020 (/jobs/4142088)	Exp (/jot
4142088 (/jobs/4142088)	Teacher, Intermediate Elementary (/jobs/4142088)	<pre> 0 (/jobs/4142088/applications? schools[]=646)</pre>	UNC Greensboro (/jobs/4142088)	11/6/2020 (/jobs/4142088)	Exp (/jot

141



Joint Plan Explanation of Artifacts for Action Steps

School District of Indian River County #SDIRCStrongerTogether

Date:	2/19/2021	
Office/Department(s):	Office of Human Capital and Operations	
Report generated by:	Beth Hofer, Director of Recruitment, Retention, and Professional Practices	
Action Step:	Joint Plan Section III – Strategies for Recruitment of African American Teachers Action Step:	
	 Create and build a recruiting program that advertises the supports and resources that are strengths of SDIRC. 	

- **Explanation of Evidence:** The WEpromise Program is the new initiative for showcasing the strengths of the district. The program highlights that SDIRC promises to listen, support, make inclusion and equity a priority, build instructional leaders, and work stronger together. This program was created to increase awareness of the support systems built into SDIRC for the recruitment and retention of instructional staff. Please see the WEpromise Program flyer that has been advertised on the District website, as well as listed in the SDIRC Recruitment Plan. On page 4 of the attached SDIRC Recruitment Plan, information specific to minority recruitment is provided. Also attached is the 2nd version of the flyer that is sent to candidates after a virtual fair, and a copy of the SDIRC Recruitment Plan. A snip from the home page of the district website as well as the RECRUITMENT page showing the advertising of the WEpromise recruiting video is provided, as well as a link to the video. Feedback from a participant about the final version of the video is also shared.
- **Results of Action Taken:** As a result of creating the WEpromise Program, SDIRC has been able to clearly define and focus the supports and resources needed for new teachers. The new SDIRC Recruiting Video showcases not only the beauty and convenience of location of Indian River County, but also highlights all aspects of the WEpromise Program and how SDIRC is able to provide support and resources above other districts. The WEpromise program flyer has been sent to future educators that have participated in a virtual fair, as well as contacts made outside of virtual fairs. The program is also advertised on social media. The Director of Recruitment has reviewed the program with each school administration team. The SDRIC Recruitment Team has also received updated information about the program and prior to a team member participating in a Virtual Fair, the program aspects are discussed, and each section is explained.
- **Reflection/Next Steps:** Next steps are to continue advertising the WEpromise program at virtual fairs and administrative meetings. The continued growth of the program will help draw a diverse group of applicants to SDIRC.



WEpromise to listen

- 1. Check-ins with NEW instructional staff
- 2. Feedback from surveys to drive recruitment and retention strategies
- 3. Feedback from community

WEpromise to support

- 1. NEW TEACHER support from STARR program and ACP Program
- 2. Quality Professional Development catered to individual needs and district and school initiatives

3. Mentoring Program and School-based tiered support from coaches and instructional leadership

WEpromise to make inclusion and equity a priority

- 1. Cultural Competence and Trauma-Informed Care training
- 2. Hiring of African American and Hispanic instructional staff to match student population at each school (aspirational goal)
- 3. Multicultural Club and Activities
- 4. Unity through Equity training

WEpromise to build future school leaders

- 1. School-based instructional leadership professional development
- 2. Leadership Program for aspiring administrators

WEpromise to work STRONGER TOGETHER

- 1. Collaboration amongst staff at each site
- 2. Collaboration between schools and district staff
- 3. Collaboration between district and community





School District of Indian River County

6500 57th Street • Vero Beach, Florida, 32967 • Telephone: 772-564-3000 • Fax: 772-564-3054 David K. Moore, Ed.D. - Superintendent



WEpromise to listen

- 1. Check-ins with NEW instructional staff
- 2. Feedback from surveys to drive recruitment and retention strategies
- 3. Feedback from community FOCUS group

WEpromise to support

- 1. NEW TEACHER support from STARR program and ACP Program Coordinator
- 2. Quality Professional Development catered to individual needs and district and
- school initiatives
- 3. Mentoring Program and School-based tiered support from coaches and instructional leadership

Dr. Mara Schiff • Jacqueline Rosario • Dr. Peggy Jones • Teri L. Barenborg • Brian M. Barefoot District 1 District 2 District 3 District 4 District 5

Transforming education to inspire & empower ALL students to maximize their full potential. Equal Opportunity Educator and Employer

WEpromise to make inclusion and equity a priority

- 1. Cultural Competence and Trauma-Informed Care training
- 2. Hiring of African American and Hispanic instructional staff to match student

population at each school (aspirational goal)

3. Multicultural Club and Activities

4. Unity through Equity training

WEpromise to build future school leaders

1. School-based instructional leadership professional development

2. Leadership Program for aspiring administrators

WEpromise to work STRONGER TOGETHER

- 1. Collaboration amongst staff at each site
- 2. Collaboration between schools and district staff
- 3. Collaboration between district and community

We promise to provide you with the best customer service so that you can thrive in the classroom and be the role-model that every student deserves. We are dedicated to being here for you. So, do not hesitate to email or call with any questions. Here in Indian River County- we work STRONGER TOGETHER.

Beth Hofer, Director of Recruitment School District of Indian River County <u>Beth.Hofer@indianriverschools.org</u> 772-564-3148



School District of Indian River County



Office of Human Capital

Department of Recruitment, Retention, and Professional Practices

SDIRC Recruitment Plan

2020-2021

@recruitSDIRC





Introduction



In a deliberate effort to serve all students with excellence, our goal is to intentionally recruit and employ highly skilled and motivated individuals for every position. To do so, we will proactively seek the best candidates through formal and informal activities.

This will be accomplished with developed timelines for recruitment, a diverse and qualified recruitment and selection team, and continued effort to analyze the outcomes and effectiveness of recruitment sources and strategies.

Why Indian River County?



#visitindianriver

- Workforce Housing Committee
- Competitive salary and benefits package
- Voted Best Place to Work in 2017!
- One of America's Happiest Seaside Towns 2018 -Coastal Living
- Short drive to Central Florida activities (Disney etc.)
- · SDIRC CareHere! center available for employees, retirees, spouses, and dependents
- Quality and comprehensive professional development and leadership program
- Administrative advancement opportunities

Childcare in Indian River County Schools



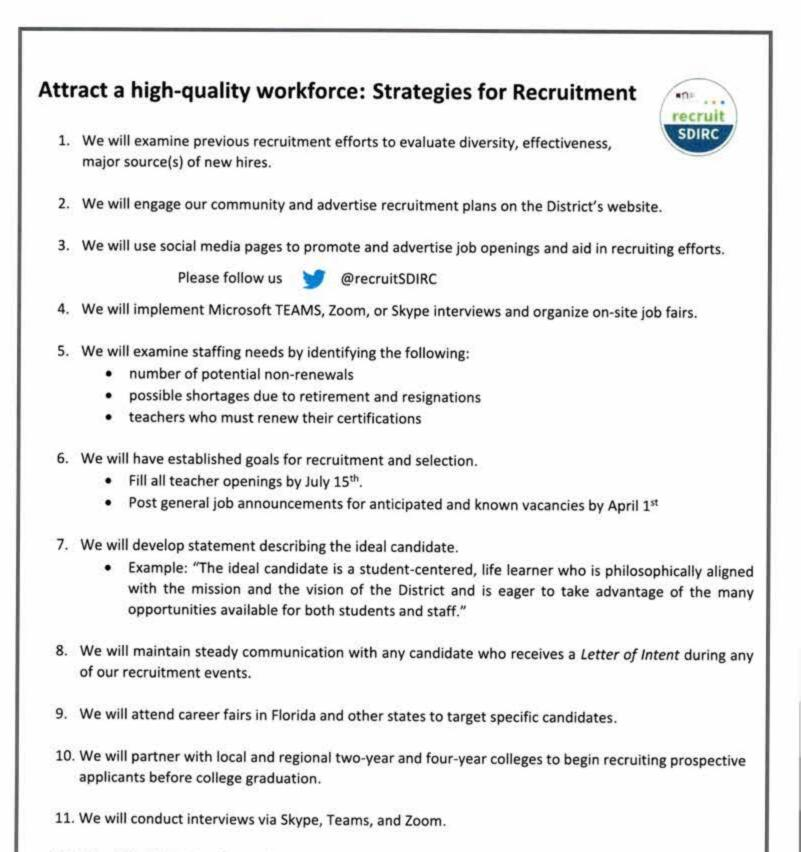
We have childcare (Extended Day) services in 13 elementary schools.

All sites are operated by SDIRC.

Centers operate from 7:00 a.m. to 6:00 p.m.

Extended Day Program Sites

eachland Elementary	
Citrus Elementary	
Dodgertown Elementary	
elismere Elementary	
Siendale Elementary	
ndian River Academy	
lberty Magnet	
Osceola Magnet	
Pelican Island Elementary	
losewood Magnet	
ebastian Elementary	
reasure Coast Elementary	
Vero Beach Elementary	



12. We will hold SDIRC Job Fairs (Teacher, Transportation, and Support Staff) – TBD and advertise our Job Fair on FLDOE website: <u>http://www.fldoe.org/teaching/recruitment/job-fairs.stml</u>

Minority Recruitment

Here are some guiding principles that we will follow to achieve our goals!

- 1. Involve current staff of diverse ethnicities in the recruitment and selection teams.
- Partner with local and/or regional Historically Black Colleges and Universities to identify potential candidates.
- 2. Explore the career sites of national organizations, such as the Hispanic Association of Colleges and Universities and the National Alliance of Black School Educators to ultimately, establish a partnership.
- 3. Tailor marketing messages and images that represent adults and children of diverse races/ethnicities as well as testimonials. Example site: <u>www.diverseeducation.com</u>
- Offer a Letter of Intent to highly needed teachers that provides a job in the District once a position becomes available.
- 5. Participate in the DIVERSITY IN ED Virtual Job Fair and post regular job openings.

African American students have a **greater** need for teachers who are also culturally competent and skilled in cross-cultural communication and culturally responsive teaching. Instructors for African American students must master essential verbal and non-verbal actions and behaviors intended to facilitate and support student learning. A child sees in a teacher so many possibilities, such as: career choice, a positive role model, options, dreams and overcoming obstacles.

*Adapted from NABSE





SDIRC

The Recruitment Team strives to promote diversity among our students by recruiting highly qualified minority teachers.

All students benefit from increased teacher diversity.

They are better prepared to participate as informed and engaged citizens in an inclusive national civic culture and increasingly complex world.

A teacher corps that reflects its students helps close achievement and opportunity gaps.

Having at least one Black teacher early on reduces a Black student's likelihood of dropping out of school by up to 39%.

When Black students have two Black elementary school teachers, they are 32% more likely to go to college.

* The Center for Black Educator Development https://www.thecenterblacked.org

Indian River County Schools Minority Recruitment Employee Referral Program



We are building this program and hope to have it active for SPRING of 2021.

For more information, contact:

Beth Hofer, M. Ed. Director of Recruitment, Retention, and Professional Practices Beth.Hofer@indianriverschools.org 772-564-3148

Building future teachers from within SDIRC! What is FFEA?

Florida Future Educators of America (FFEA) is a network of local Future Educators of America chapters consisting of middle and high school students and chapter advisors - all having a common interest of promoting the career of education to students. Phi Delta Kappa, the Professional Association in Education, is the national parent of the organization. FFEA's mission is to provide students with opportunities to explore careers in education. For more information, please visit <u>Phi Delta Kappa International</u> and <u>Florida Future</u> <u>Educators of America</u> websites!



"Since 1986, the Florida Department of Education has provided assistance to schools in forming and maintaining chapters of Florida Future Educators of America (FFEA), a pre-collegiate and collegiate teacher recruitment program. The program provides a forum for students to become aware of career opportunities in education and nurtures their interest in teaching as a career. It also provides an avenue for collegiate members to stay informed of the latest issues and advancements in the education profession. FFEA is administered through local school chapters at all grade levels - elementary through postsecondary. A teacher or faculty advisor is required to provide the leadership for each chapter." *See www.fldoe.org/teaching/recruitment/fl-future-educators-of-america/index.stml

FFEA Scholarship Program! Coming Spring 2021!

Qualified Indian River County High School Seniors and Non-Instructional Employees who want to become teachers can apply and compete for the scholarship. As a condition of accepting the scholarship, scholarship recipients agree to return to Indian River County to teach upon college graduation.

More information about FFEA chapters and the FFEA Scholarship Program in Indian River County Schools, please contact Mrs. Beth Hofer, Director of Recruitment or Dr. Colleen Lord, Director of Educator Quality.

Our SDIRC Recruitment Team

The recruitment team will consist of individuals with different perspectives and expertise who have demonstrated a commitment to diversity. The participants should be familiar with the District's staffing needs, the qualifications needed and the selection of the ideal candidate. Principals can recommend staff members they would like to be part of the recruitment team. Proposed team members are below. Professional Development sessions will be conducted for all members on recruiting, interviewing, diversity, and professional practices.

Anitra Cummings	Letitia Whitfield-Hart	Cynthia Emerson
Chadwick Bacon	Stephen Adams	Takeisha Harris
Germaine Johnson	Jayde Norwood	Ataaba Patterson
Julie Kastensmidt	Marsha Roberts	Eddie Robinson
Ramon Echeverria	Terri Beckham	Christopher Cummings







WEpr mise

WEpromise to listen

- 1. Monthly visits with NEW instructional staff
- 2. Feedback from surveys to drive recruitment and retention strategies
- 3. Feedback from community FOCUS group

WEpromise to support

1. NEW TEACHER support from STARR program and ACP Program Coordinator

2. Quality Professional Development catered to individual needs and district and school initiatives

3. Mentoring Program and School-based tiered support from coaches and instructional leadership

WEpromise to make inclusion and equity a priority

1. Cultural Competence and Trauma-Informed Care training

2. Hiring of African American and Hispanic instructional staff to match student population at each school (aspirational goal)

3. Multicultural Club and Activities

WEpromise to build future school leaders

- 1. School-based instructional leadership professional development
- 2. Leadership Program for aspiring administrators

WEpromise to work STRONGER TOGETHER

- 1. Collaboration amongst staff at each site
- 2. Collaboration between schools and district staff
- 3. Collaboration between district and community



2020-2021 Teacher Recruitment Schedule



The School District of Indian River County is seeking highly motivated, dedicated and enthusiastic educators to join our remarkable team as we continue to make incredible strides in education. The School District of Indian River County is in Vero Beach, Florida and is a great place to live, learn and work. We are an organization that educates and inspires every child to be successful.

STATE	CITY	RECRUITMENT EVENT	EVENT DATE	Attended
Florida	VIRTUAL	FIU Employer Virtual Open House	September 9, 2020	1
Florida	Vero Beach	SDIRC Career Fair	TBD (March 2021)	
Florida	Orlando	Great Florida Teach In	TBD (APRIL 2021)	
Virtual Career Fair	VIRTUAL	DIVERSITY in Ed Career Fair	October 2020	~
Florida	Orlando	Florida Fund for Minority Teachers	TBD	
Florida	VIRTUAL	University of Miami- HireACane Academy: Building a Culture of Inclusion	December 9, 2021	~
Florida	VIRTUAL	FAMU	January 27, 2021	
Georgia	VIRTUAL	UGA Virtual Spring Career and Internship Fair 2021	February 3, 2021	
North Carolina	VIRTUAL	NC A&T Education Career Fair	March 9, 2021	

JOIN US AND BE A PARTNER!



The Learning Alliance







EXCITED TO HAVE YOU JOIN US! YOUR LOGO HERE

HBCU partners

- Bethune-Cookman University
- Florida A&M University (FAMU)
- Florida Memorial University
- Edward Waters College

Please note: This SDIRC Recruitment Plan is a working document. Adjustments to the recruitment team and plan will be made as necessary to find qualified diverse candidates.

HCO revised by BMH 12/18/2020



SDIRC Recruitment Video

https://www.youtube.com/watch?v=HBmCeAgfpfU&feature=youtu.be

Come Work With Us!

The Street Device of lenses (New Cavery Internet Jealine In Alliants Covers Tarfinery (over the static case) of Paritial. Covers Parities and a static Knowed Sector Creater and 120 miles over 24 Managers miles to provide sector Covers and the Parities. Covers and covers Sector Creater and 120 miles over 24 Managers miles and states of Covers and and coversity from communities, and covers and an another and the states and grade that from used to evolve a paritie and coversities and coversity of team of documents are better point to be common evolves and grade that from used to evolve a part of a chored coversity and team of from the oversity of team of the anti-



Hofer, Beth

From: Sent: To: Subject: Moore, Aurelia Wednesday, February 10, 2021 7:04 PM Hofer, Beth Re: WHY SDIRC?

This is REALLY NICE! It looks like a professional commercial Kudos to you and your team!!

Aurelia Moore Oslo Middle School 8th Grade ELA X3942

Under Florida law, e-mail addresses are public records. If you do not want your e-mail address released in response to a public records request, do not send electronic mail to this entity. Instead, contact this office by phone or in writing. This communication may contain privileged and confidential information intended only for the addressee(s) named above. If you are not the intended recipient, you are hereby notified that any review, dissemination, distribution or duplication of this communication is strictly prohibited. If you are not the intended recipient, please notify the sender by reply email and destroy all copies of the original message. The School Board of Indian River County, Florida expressly prohibits bullying, including cyberbullying, by or towards any student or employee. See Policy 5517.01: Bullying and Harassment for additional information.

From: Hofer, Beth <Beth.Hofer@indianriverschools.org> Sent: Wednesday, February 10, 2021 5:45 PM To: Robinson, Eddie <Eddie.Robinson@indianriverschools.org>; Moore, Aurelia <Aurelia.Moore@indianriverschools.org> Cc: Hiser, Christopher <Christopher.Hiser@indianriverschools.org> Subject: WHY SDIRC?

Good afternoon! Thank you OMS and thank you Ms. Moore! We will be sharing either tomorrow or Friday but wanted you to see how it came out.

Thanks for your support!

https://youtu.be/HBmCeAgfpfU



BETH HOFER

Director of Recruitment, Retention and Professional Practices School District of Indian River County Beth.Hofer@indianriverschools.org

772-564-3148

Under Florida law, e-mail addresses are public records. If you do not want your e-mail address released in response to a public records request, do not send electronic mail to this entity. Instead, contact this office by phone or in writing. This communication may contain privileged and confidential information intended only for the addressee(s) named above. If you are not the intended recipient, you are hereby notified that any review, dissemination, distribution or duplication of this communication is strictly prohibited. If you are not the intended recipient, please notify the sender by reply email and destroy all copies of the original message. The School Board of Indian River County, Florida expressly prohibits bullying, including cyberbullying, by or towards any student or employee. See Policy 5517.01: Bullying and Harassment for additional information.



Joint Plan Explanation of Artifacts for Action Steps

School District of Indian River County #SDIRCStrongerTogether

Date:	2/19/2021
Office/Department(s):	Office of Human Capital and Operations
Report generated by:	Beth Hofer, Director of Recruitment, Retention, and Professional Practices
Action Steps:	 Joint Plan Section III – Strategies for Recruitment of African American Teachers Action Steps: Identify action steps and implementation timelines to address recruitment efforts for instructional vacancy needs. Review position vacancies to tailor identified strategies to instructional vacancy needs. Work with IRCEA to facilitate employment of African American instructional staff Listing NAACP as a community partner on district website (continued listing)
Explanation of Evidence:	The SDIRC Recruitment Plan lists strategies for Recruitment to attract a high-quality workforce (page 3). The goal is to implement all twelve strategies along with any other suggestions from the community. Strategies 1 and 2 began in July resulting in the SDIRC Recruitment Plan. Strategy 3 is being used by all schools, and we also introduced @recruitSDIRC. A snip of some posts on social media have been provided. Strategy 9 and 11 have been ongoing and have resulted in registration of eleven Career Virtual Fairs to date. Strategy 10 has been implemented with IRSC and the creation of the SDIRC Teacher Academy and FFEA Clubs at both high schools. Position vacancies are posted by the Human Resource Department in a timely fashion and all positions are marketed by the hiring school or department as well as the Human Resources Department. Please see job postings and vacancies report (as of February 1, 2021) attached. For each vacancy, postings are made on several platforms including the Diversity in Education website and the district website (www.indianriverschools.org).
Results of Action Taken:	This year we have had the opportunity to register for several virtual career fairs. Although there has been a learning curve of technology and access to candidates, SDIRC has registered for 11 (eleven) career fairs with HBCUs and other colleges or universities. Brief interviews are being conducted during these career fairs through Zoom and the Handshake platform. Career Fair discussions with candidates are tailored around available positions as well as projected open vacancies. Links to the SDIRC Mentoring Program as well as the School Choice Booklet are provided. IRCEA is a partner in recruiting. The President of IRCEA and the Director of Recruitment met and reviewed the SDIRC Recruitment Plan as well as some innovative offerings from IRCEA for Professional Development. The Vice-President of IRCEA is a member of the SDIRC

Recruitment Team and has already participated in a Virtual Fair. Recruiting strategies are embedded into all actions of the SDIRC Recruitment Team. HR along with District Leadership reviews staffing needs based on certification, renewals, shortages due to retirement and resignations, as well as potential non-renewals. The NAACP is listed as a community partner on the SDIRC website- www.indianriverschools.org.

Reflection/Next Steps: We will continue to build our relationship with IRCEA as a recruiting partner. The bigger our network of "recruiters" for SDIRC, the better the opportunity we have to hire a diverse workforce. The NAACP will continue to be listed as a community partner on the SDIRC website. We will continue to build the relationship with the NAACP members so that we can all be part of the change here in Indian River County.



Attract a high-quality workforce: Strategies for Recruitment

- We will examine previous recruitment efforts to evaluate diversity, effectiveness, major source(s) of new hires.
- 2. We will engage our community and advertise recruitment plans on the District's website.
- We will use social media pages to promote and advertise job openings and aid in recruiting efforts.



- 4. We will implement Microsoft TEAMS, Zoom, or Skype interviews and organize on-site job fairs.
- 5. We will examine staffing needs by identifying the following:
 - number of potential non-renewals
 - possible shortages due to retirement and resignations
 - teachers who must renew their certifications
- 6. We will have established goals for recruitment and selection.
 - Fill all teacher openings by July 15th.
 - Post general job announcements for anticipated and known vacancies by April 1st
- 7. We will develop statement describing the ideal candidate.
 - Example: "The ideal candidate is a student-centered, life learner who is philosophically aligned with the mission and the vision of the District and is eager to take advantage of the many opportunities available for both students and staff."
- We will maintain steady communication with any candidate who receives a Letter of Intent during any of our recruitment events.
- 9. We will attend career fairs in Florida and other states to target specific candidates.
- We will partner with local and regional two-year and four-year colleges to begin recruiting prospective applicants before college graduation.
- 11. We will conduct interviews via Skype, Teams, and Zoom.
- We will hold SDIRC Job Fairs (Teacher, Transportation, and Support Staff) TBD and advertise our Job Fair on FLDOE website: <u>http://www.fldoe.org/teaching/recruitment/jobfairs.stml</u>

INSTRUCTIONAL							KEY
Title	Location	Vacancies	Vacancies Date Vacated JOB ID		Posted	Hire Submitted	New Openings
TEACHER ELEMENTARY	Beachland	1	1/4/2021	4800 Y	٨	approved AA candidate	approved/complete
TEACHER KINDERGARTEN	Beachland	1	1/8/2021	4875	4875 Y - Per Mr. Bass	In Process	
TEACHER, READING	Alt Ed	1	12/4/2020	4846	Y - Per Mr. Bass	In Process	
TEACHER, MUSIC	Citrus	0	1/4/2021	4864	٢	approved/complete	
TEACHER GRADE 2 (LTS)	Citrus	1	2/1/2021	4898	٢		
TEACHER ADULT EDUCATION	TCTC	1	12/11/2020	4856 Y	٢	in Process	
TEACHER EXCEPTIONAL ED - VE	Rosewood	0	10/13/2020			Filled by internal transfer	
TEACHER GRADE 2	Rosewood	1	11/3/2020	4770 Y	٨		
TEACHER LANGUAGE ARTS MIDDLE	Gifford Middle	0	8/3/2020	4403 Y	*	approved/complete	
TEACHER MATH MIDDLE	Gifford Middle	0	8/3/2020	4759 Y	٢	approved/complete	
TEACHER LANGUAGE ARTS MIDDLE	Gifford Middle	1	12/18/2020	4867 Y	٢	In Process	
TEACHER EXCEPTIONAL ED - VE	Gifford Middle	1	1/22/2021	4881 Y	٨	In Process	
TEACHER GRADE 4	Fellsmere	1	8/3/2020	4638 V	٨	In Process	
TEACHER GRADE 3	Felismere	1	1/4/2021	4861 Y	٨	In Process	
TEACHER KINDERGARTEN	Fellsmere	0	11/16/2020	4815 Y	٨	approved/complete	
TITLE I RSRC (READNG)	Felismere	0	8/3/2020			Filled by internal transfer	Ţ
TEACHER EXCEPTIONAL ED - VE	Wabasoo	0	10/26/2020	4713 Y	٨	approved/complete	
TEACHER EXCEPTIONAL ED - VE	Wabasoo	1	1/22/2021	4823 Y	Υ	In Process	
TEACHER EXCEPTIONAL ED - VI	ESE	1	12/11/2020	4842 Y	٨	In Process	
SPEECH AND LANG PATH	ESE	1	1/29/2021	4866 Y	٧		
TEACHER LANG ARTS	SGMS	0	12/18/2020	4857 Y	٨	In Process/AA candidate	
TEACHER GRADE 3	Dodgertown	1	8/3/2020	4668 Y	٨	In Process	
TEACHER GRADE 3	VBE	1	8/3/2020	4360 Y	٨		
TEACHER GRADE 3	VBE	1	8/3/2020	4360 Y	~		
TEACHER INTERMEDIATE	Liberty	1	11/19/2020	4835 Y	۲	In Process	
TEACHER SOCIAL STUDIES MIDDLE	Sebastian Midd	0	11/20/2020	4788	4788 Y-per Mr. Bass	approved/complete	
TEACHER GRADE 4	Glendale	0	9/25/2020	4703	٨	approved/complete	
TEACHER GRADE 5	Glendale	1	10/5/2020	4743	۲	In Process	
TEACHER GRADE 5	Glendale	0	1/15/2021		Move to 3rd Grade	LONG TERM SUB	
TEACHER, ESE	Glendale	1	2/3/2021	4904	٨		
TEACHER, ESE	Glendale	1	1/11/2021	4874 Y	٧		
TEACHER EXCEPTIONAL ED - VE	Osio Middle	0	10/26/2020		٨	Filled by internal transfer	
TEACHER PHYISCAL EDUCATION	Oslo Middle	0	11/3/2020	4798	4798 Y-per Mr. Bass	Inprocess	
TEACHER LANGUAGE ARTS MIDDLE	Oslo Middle	0	11/16/2020	4832	*	Inprocess	
TEACHER READING	Oslo Middle	0	11/4/2020		4799 Y-per Mr. Bass	Inprocess	
TEACHER I ANGUAGE ARTS SR HIGH	Sebastian High	0	9/25/2020	4729 Y	٨	approved/complete	

TEACHER MATH SR HIGH	Sebastian High	0	8/10/2020	4728 Y	approved/complete	
TEACHER SOCIAL STUDIES SR HIGH	Sebastian High	0	8/26/2020	4695 Y	approved/complete	
TEACHER EXCEPTIONAL ED - VE	Sebastian High	0	10/9/2020	4747 Y	approved/complete	
TEACHER SOCIAL STUDIES	Sebastian High	1	1/4/2021			
TEACHER SOCIAL STUDIES	Sebastian High	1	2/12/2021			
TEACHER SOCIAL STUDIES	VBHS	1	3/1/2021	4892 Y	In Process	
TEACHER EXCEPTIONAL ED - VE	VBHS	1	11/20/2020	4807 Y		
TEACHER LANGUAGE ARTS SR HIGH	VBHS	0	11/6/2020	4736 Y	approved AA candidate	
TEACHER GRADE 4	TCE	1	10/2/2020	4781 Y		
TEACHER GRADE 3	TCE	1	11/6/2020	4787 Y		
TEACHER GRADE 4	TCE	1	1/4/2021	4835 Y		KEY
TITLE I RSRC (MATH)	TCE	0	10/2/2020	4774 Y	Filled by internal transfer	New Openings
Total		22				approved/complete

Instructional Coach K-2nd - Reading (HIRE PENDING)	Apple 1224 Didol
Position Type: Curitation and Instruction	• • • • • • • • • • • • • • • • • • •
Date Powerd: 7/2/2020	Pure Article
Location: Felannine Elementary Pfage Mendis Schood)	
Additional Information: ShemMide	Attachmimile) READING COACH edf
Instructional Coach - Math	400D 4174 A564
Possition Type: Certicident and Instruction	e 😅 🗂 🔽 🖡
Date Posted: thirtscore	Purchase
Location: Trusterry Coast Elementary	
Additional Information: ShowHide	Atsummenty) INSTRUCTIONAL COACH JOSE

Abstracts this	Perform Type: Enversion School Taacting Una Present (202003) Locating Teatures Coast Elementary Additional Information School Taaching Perform Type: Present School Taaching Present School Taaching Coasting Present School Taaching Coasting Teatures School Taaching Additional Information School Taaching Locating Additional Information School Taaching Additional Information School Taaching Additional Information School Taaching Additional Information School Taaching Coasting School Taaching Additional Information School Taaching Additional Information School Taaching Coasting School Taaching Coasting School Taaching Coasting School Taaching Coasting School Taaching	Attentional Linear Line
Litta Automento Litta	Detections (62.0.003) Leasters Treaters Additional Information Societies Additional Information Cardion Enventory UnisCoon Enventory UnisCoon Cardion Treaters UnisCoon Cardion UnisCoon Cardion Treaters Additional Information Cardion UnisCoon Cardion Treaters Additional Information Cardion UnisCoon Cardion Treaters Additional Information Cardio Cardio Car	Prot Versee Attachmental Jacks Elementary, pet Joodb 4187 Attach is and Ered Tach Freed
ette Batter J Batter	conticu: Trainte Caart Elementry didional Information: Spontfai didional Information: Spontfai Conton: Trainty Scool Tarching an Provact Trainty Scool Tarching didional Information: Spontfai didional Information: Spontfai Conton: Trainty Scool Tarching an Provact	Attachmential Jacobs Elemetiany pat Jobb 4187 2000
Accoments thathat that that that that that that that that that that that that that that that that that	difficient Information: Spatifia Parcher, Elementary Parcher, Elementary Part Provide Elementary Elementary Part Provide Part Provide P	Attachmental Jaacker, Elemetary, edf Jaacker, Elemetary, edf Jaacker Read Jaachfeed Fort Verson
tdd. tdda tdda tdda tdda tadda	Parcher, Elementary Antikun Type: Elementary School Taaching as Possad Unisc2020 Antional Marmatica Taacana Caast Elementary Antional Marmatica Taacana Caast Elementary	Addition of the control of the contr
tida adda	atiliti Type: Beneriasy School Taaching Be Powade UriEc2020 Cettor: Traacine Cast Elamentary fettoriat Information Francine Scoontfida fettoriat Information factoria School Taaching Factoria School Taaching Lamentary School Taaching Lamentary School Taaching	Lenses To A Freedom Contract Westage
Abbellie Tablelie - Jable - Jable - Jable - Jable - Modewerts -	ar Poweet V16:2020 cettors: Insurans Caraot Elementary Internet Informations: Second Elementary Internet Second Technol attern Type: Center, 3rd Grade attern Second Technol La Poweet:	End Masse
tities to mendantial territies	cation: Taxaom Coast Elimentary Attional Information: <u>Sboortida</u> Attional Information: <u>Sboortida</u> Attional Information: <u>Sboortida</u> Attional Proceeding	
Alacherica Teactors Jose Jo	dificional Information: Sboontedia Factiver, 3rd Grade allon Type: Lementary School Teaching Le Posted:	
Curvanabook	Pacher, 3rd Grade Waten Type: Lementary School Feacting Le Pouled:	Attuchment(s) Teacher, Electerizar, off
Modimmedia (Modimmedia)	internative School Feaching Leneratory School Feaching Le Posted:	Vota 1885 Dida
Attornmental Taachar	the Provided	and Section 2
	10000	Circle Metaloci
	allion: albreae Elementary Di-Meedia School)	
	ditional Information. StoweHida	Attactionintia) Teacher, Eismentary ceil

Teacher, Intermediate	JoenD. 4535 Auger
Position Typei. Elementary School Peachinghniermodule - Carides 4: 5	
Deate Poissed: 11/15/2020	Prof. Michael
Locariton: Locarity Magnet	
Attractional information: Strongtida	Attactment(a) Teacher, lintermediate, odf
Teacher, 4th Grade (HIRE PENDING)	JobiD. 4636 Autom
Poetdon Type: Elementary Schoul Teachinghminmeidule - Grides 4, 5	w 🔯 🗋 🖉 🚺 Email To A Friend
Baint Postnet. scr2o20	Post Not Not Not Not Not Not Not Not Not No
Location Felavore Examinary Digy Meeds School)	
Additional Information: StopetHids	Attachmentis) Taacher Eemanavy oof
Teacher, Primary (HIRE PENDING)	JobUC 4563 Aprel
Poatition Type: Elementary School Teaching/Primary - Grades 1, 2, 3	
Date Posted: 8r14/2629	First Awrace
Location: Dodgenoum Elementáry (nigh Needs School)	
Additional Information: ShortHide	Attachmentis) Tachae Flammana edi

Teacher, Primary	JobID 4770 Asset
Position Type: Elementary School TeachingPrimery - Grades 1, 2, 3	ee 👩 🔂 🛃 Email 16 A Friend
Date Posterd: 10115/2020	Point Avrian
Location Reserved Magnet	
Additional Information: ShortHide	Attachmential Taacher, Elementary ad
Teacher, Kindergarten (HIRE PENDING)	Apple 4815 Apple
Postión Type: Elementary School TeechingPienery - Gardee 1, 2, 3	es 🔂 🕽 🕈
Date Posted: 111/5/2020	Pirt Muser
Location: Falanses Elementary	
Additional information: <u>Showfible</u>	Attachement(s) Tosther Elementaty.od
Teacher, Kindergarten	wide \$135 didot
Poatdon Typer Elementary Schoot TeachingPrinnary - Grades 1, 2, 3	16 🔂 🕽 🖉
Date Postert 162221	Pred Weigen
Location: Baachland Elementary	
Additional Information: ShowHide	Abschnente) Teacher Elementer ad
Teacher, ESE	ASSA ASSA
Position Type: Escaptional Student Education	ta 🚦 🖸 🚺
Date Posted: 1111/2021	Pirt Verson
Location: Glendale Elementary	
Additional Information: Showthida	Attachment(s) Taacher Excentional Student

It Electerer for: Spantids for: Spantids it Electerer for: Spantids for: Spantids for: Spantids	It fourier for isountisk in sountisk for stantisk for stantisk	In contract In co	Teacher, ESE (Hire Pending)	1980 Chevi
It Executes for Spartisk of Spartisk for Spartisk for Spartisk	It focuses for Spatials of Spatials for Spatials for Spatials	It focusion on Sometica in Constraintia focusions focusions focusions		
tor Streetide t Clocate to Streetide to Str	for: Spartisk	In contact if the table is a finite is a finit is a finite is a finite is a finite is a f	Position Type: Exceptional Studient Education	
for Scientida of Chocken of Scientida for Scientida for Scientida	In the second at t	for contrist a controls for southis for controls for controls	Date Posted: 1/22/2021	Event Arester
for: Statetiste it Executes in Statetiste for: Statetiste for: Statetiste	for: Statutation	for Spartide of Cacolone to Spartide to Spartide	Location: Galact Modes	
It Chectere To To To Stromthas to Stromthas	It factories In the second sec	Closester to Sometias to Closester to Sometias	Additional Information: Shoerblide	Attractment(s). Teacher Exsettionet Student Education.ort
It factories	It functions In the strends in the second in	rt totale	Teacher, ESE	Voisio 1742 Areas
In: It Exercises It Exercises	In Election	to constants	Positión Type: Exceptional Student Education	z
In the street tide	In book Statetists	In Statutisk IE focusion It Education	Date Posted 5/24/2020	Email JO.A. Effects First Average
tion: Streetida	lon: Storetida it Exaction on: Storetida	lon: Staurtisa It Education	Locations Giandaia Elementary	
it Electrices	It Electrice Don: Streetide	Li Circuleo Li Circuleo	Additional Information: Streetida	Amachinemity1 Teacher Exceptional Studeof Education poli
t Electronico Dors: Sistemitida	t Electronico Don: Stacentida	1 Electricite Local Specifikie	Tracher, ESF	Job/D 4023 Append
lor: Elseethida	Dor: Sinceritida	Don: Streerijda	Poeition Type: Exceptional Student Education	3
tor: StateHida	lor: Elseethida	los: Streetida	Dutite Possied: 11/23/2020	Email 19. A Friends Front Meruken
			Location: Wabasao School	
Antechnientija) Tatekter Entersten Stud Euterstein Entersteinen Stud			Additional Information: Sheedblda	Artachonentis) Teacher, Excentional Student Education pet

reaction, Loss	2001U 4204 ALSO
Preaktion Typer. Exceptional Student Education	Canadi Ca
Date Posted: 245:2021	Print Avrian
Coestion Giordiae Elementary	
Additional Information: ShoerHilds	Attractiment(s) Taacher Exceptional Student Education off
Resource Specialist	Away C68P Oldet
Picettion Type: Escaptional Student Edocation Resource Specialist	Martin States
Deste Posted: 3/25/2021	Prof. Version
Location: ESE District Wide	
Additional Information: Stord166s	Attractment(s) Beepuine Seaclaint, ndf
Teacher of the Visually Impaired, ESE	Analy 1242 Analy
Poeition Type: Exceptional Student Education/Teacher of the Viewally Imperied, ESE	A BONIEADER
Date Posted: 1214/2020	First Misson
Locartion: ESE Diantes Wide	
Additional Information: Shoe/Dide	Attentimentusi Teacher Enceptional Student Education off
ELA Teacher, Secondary	JobID 4967 AVPN
Position Type: Midde School Fearting	e Canal Te A Freedo
Date Posted: 1022021	Piret Version
Locetton: Gittore Middle	

Hofer, Beth

From:
Sent:
To:
Subject:

Friday, February 12, 2021 5:39 AM Hofer, Beth Re: WHY SDIRC?

CAUTION: This email originated from outside of the organization. Do not click links or open attachments unless you recognize the sender and know the content is safe.

Good morning Mrs. Hofer,

Thank you so much for your email and my apologies for the late response! The link sent is the link for the summer internship program correct? I just thought to ask because I don't Graduate until 2022, so I just want to make sure that I'm applying for the right thing.

Respectfully,

On Wed, Feb 10, 2021 at 6:35 PM Hofer, Beth <<u>Beth.Hofer@indianriverschools.org</u>> wrote: Good evening! Please see link below to apply for an elementary or secondary instructional position for the 2021-2022 school year. The job id#s are below.

Also, below are links to the School Choice booklet and our SDIRC Recruitment Video!

https://www.indianriverschools.org/departments/jobs

	Jobs - School
	District of Indian
	River County
	Come Work With Us! The
	School District of Indian
	River County is nestled
×	beside the Atlantic
1-c_1i.	Ocean, halfway down the
	east coast of Florida.
	Centrally located 75 miles
	south of the Kennedy
	Space Center and 135
	miles north of Miami, our
	543 square miles contain
	beautiful beaches,
	immaculate ocean and

river front communities, and endless groves of renowned Indian River oranges and grapefruit.

www.indianriverschools.org

Teacher, Elementary (2021-2022)

Position Type:

Elementary School Teaching

Date Posted:

2/10/2021

Location:

Human Resources

Additional Information: Show/Hide

Teacher, Secondary (2021-2022)

Position Type: High School Teaching

Date Posted:

2/10/2021

Location:

Human Resources

Additional Information: Show/Hide

Why SDIRC? Because WE PROMISE!

https://youtu.be/HBmCeAgfpfU

School Choice Booklet! https://www.flipsnack.com/innovatesdirc/sdirc-choice-booklet/full-view.html



SDIRC Choice Booklet Flipsnack is a digital catalog maker that makes it easy to create, publish and

share html5 flipbooks. Upload a PDF or design from scratch flyers, magazines, books and more.

www.flipsnack.com

Thanks so much for meeting with SDIRC! We are so excited about your interest in Indian River County. Please let me know if you would like a virtual meeting with one of the schools or if you would like to connect about your internship!



BETH HOFER

Director of Recruitment, Retention and Professional Practices School District of Indian River County Beth.Hofer@indianriverschools.org

772-564-3148

Under Florida law, e-mail addresses are public records. If you do not want your e-mail address released in response to a public records request, do not send electronic mail to this entity. Instead, contact this office by phone or in writing. This communication may contain privileged and confidential information intended only for the addressee(s) named above. If you are not the intended recipient, you are hereby notified that any review, dissemination, distribution or duplication of this communication is strictly prohibited. If you are not the intended recipient, please notify the sender by reply email and destroy all copies of the original message. The School Board of Indian River County, Florida expressly prohibits bullying, including cyberbullying, by or towards any student or employee. See Policy 5517.01: Bullying and Harassment for additional information.



To build a dynamic foundation for new teachers by developing relationships that foster collaboration, creativity, critical thinking, and confidence.

MISSION

To create an environment where new teachers feel supported and have access to high quality professional development and coaching, personalized to their individual needs in the classroom.



School District of Indian River County Vero Beach, Florida 32967

Contact Us

Terri Beckham (772) 564-3025 Terri.Beckham@indianriverschools.org Anitra Cummings (772) 564-3131 Anitra.Cummings@indianriverschools.org





School District of Indian River County





induction for new faculty members to County serves about 18,000 students ultimately have a positive impact on enhance teaching performance, and Team strives to provide a system of procedures. Teachers will be made The School District of Indian River effectively assimilate to the culture professional growth. New teachers and employs about 1,200 teachers. learning the district's policies and will be provided with professional The Curriculum and Instruction aware of available resources and environment and district while and community of their school opportunities for personal and support and guidance that will student achievement.

NEW TEACHER SUPPORT

Mentoring Pairing -

We have hundreds of dedicated teachers who are Clinical Educator trained and eager to assist their fellow teachers learn and grow. These mentors spend countless hours assisting new teachers navigate their new environments and professional expectations. All school-based mentoring is tailored to each individual teacher as they are surveyed quarterly by the PD Department.

Activities - New teachers will:

- Be assigned a highly trained school-based mentor.
- Receive monthly professional development on his/her campus

MINDSET MONDAY

All new teachers are encouraged to attend monthly professional development sessions at the District Office the second Monday of each month from 4-6 pm. Session topics are determined based on the needs of new teachers. These learning opportunities provide a time for collaboration with other teachers district wide.







recruitSDIRC @recruitSDIRC · Feb 12 ···· Why SDIRC? WE promise! youtu.be/HBmCeAgfpfU @SDIRC_SUP @HowardU @Grambling1901 @bethunecookman @UF @FIU





recruitSDIRC @recruitSDIRC · Feb 5

Excited about Howard University's Spring Career Fair! Why SDIRC? Because WEpromise. @HowardU @IRCSchools





recruitSDIRC @recruitSDIRC · Feb 3

Hey USC future educators-meet SDIRC on Handshake on 2/9. Sign up for a 1:1 or join our general session!





recruitSDIRC @recruitSDIRC · Feb 3

Today the SDIRC Recruitment Team met some more possible candidates for the 2021-2022 school year! @IRCSchools @universityofga #bestbykids #strongertogether

UGA Virtual Spring Career & Internship Fair



...



recruitSDIRC @recruitSDIRC · Feb 1 Just another reason why you want to choose SDIRC! @HBCUBuzz @FAMU_1887 @FLMemorialUniv @ewctigers @bethunecookman

@SDIRC_SS @sdirc_ss · Feb 1

The @OMS_Connected School Counselors are all in for their students each and every day! Thank you, Mrs. Burson, Mrs. Ferraro, & Mrs. Hart! @IRCSchools @SDIRC_SUP @CristenM_PIO @StrategicSDIRC @SDIRCStrategy @Bass_SDIRC @SDIRCHR @SDIRC_PD @sdircci





recruitSDIRC @recruitSDIRC · Jan 31 The SDIRC Recruitment Team had a great time meeting future teachers during the FAMU Virtual Fair! @FAMU_1887 @IRCSchools



....

District

About Our District

District Committees

Organizational Charts

Our Schools

Policies & Publications

Press Releases

Virtual Backpack

Volunteer Services

Welcome to the School District of Indian River County

The School District of Indian River County is located approximately halfway down the east coast of Florida. Centrally located 75 miles south of the Kennedy Space Center and 135 miles north of Miami, our 543 square miles contain beautiful beaches, immaculate ocean and river front communities, and endless groves of renowned Indian River oranges and grapefruits. Our district has 13 elementary schools, 4 middle schools, 2 high schools, one alternative education center, one career and adult education center, one exceptional student education school, and 5 charter schools.

Mission	District Highlights	Demographics	Career, Technical, & Adult Ed Programs

Transforming education to inspire & empower ALL students to maximize their full potential.

Core Values...We believe:

- · It is our responsibility to empower every child to learn
- In the continuous improvement process
 In holding all individuals within the organization accountable for their decisions and actions
- . In the power of the human spirit
- . In honesty and integrity in all relationships
- Diversity adds value to the organization
 Students are the focus of all decisions and actions
- · Family and community involvement are essential to student success
- . In a safe, healthy, and supportive learning and working environment
 - In effective and efficient management of all resources

Community Partnerships



NAACP



INDIAN RIVER NAACP



Joint Plan Explanation of Artifacts for Action Steps

School District of Indian River County #SDIRCStrongerTogether

Date:

2/19/2021

Office/Department(s): Office of Human Capital and Operations

Report generated by: Beth Hofer, Director of Recruitment, Retention, and Professional Practices

Action Step:

Joint Plan Section III – Strategies for Recruitment of African American Teachers Action Step:

- Conduct regular meetings with the established Recruitment Focus Group of African American community members to identify and discuss recruitment strategies.
- Explanation of
Evidence:The SDIRC Recruitment Focus Group meets regularly to discuss recruitment of African
American Instructional Staff. For this Quarter 3 update, the meeting dates were January 11,
2021 and February 8, 2021. The next meeting will be held on March 8, 2021. The group
concentrates on reviewing current strategies, giving feedback, and proposing new strategies
as well as looking at data. Attached are reports that were presented to each member at the
February meeting. A request was made to review vacancies and job postings, retention rates,
instructional staff numbers at each school, as well as percentages of interviewees and
interviewers. Data shows that the number of applicants from 2019-2020 to July 2020-January
2021 has increased from 10% of total applicants to 17% of total applicants. The data also
shows that the percentage of African American interviewers has increased from 17% for all of
2019-2020 to 24% from July 2021 to January 2021. All of this data is current as of February 1,
2021.
- Results of ActionDue to the feedback from this group, a greater concentration has been placed on reaching
out to HBCUs out of state and building relationships with the career center (list provided in
Action Step1). The group has also made suggestions to proactively review possible
retirements and resignations to strategically move instructional staff to schools who need
assistance with hiring African American teachers.
- Reflection/Next Steps: We will continue to work with school administration teams to identify instructional needs and assess possible retirements and resignations so that strategic placement moves can be made for the upcoming 2021-2022 school year to best meet the needs of all of the students in Indian River County. As an aspirational goal, all schools should be striving to match the percentage of instructional staff to the percentage of African American students. SDIRC staff will also be actively pre-interviewing any eligible African American candidate for possible placement.

IS-16 Is of Applicants Applicants Applicants Applicants	seime neport tor	Baseline Report for the Racial/Ethnic Breakdown of Applicants		or appress			
a of % of Applicants # of Applicants Applicants	16-17	17	17-18	18	18-19	19-20	20
	% of Applicants	# of Applicants	% of Applicants	a of Applicants	% of Applicants	a of Applicants	% of Applicants
anii i an				129	84%	1,197	82%
Hispanic				13	8%	92	6%
Black This data was not tracked externatically noter to Anril 2019	octematically nrine to	Anril 2019		6	6%	145	10%
Two or More Therefore 2018.19 data moly includes May through time 2019.	by includes May through	hine 2019					
Asian Asian	Sho an Apus cannoe Au	TOTAT SING	_	1	1%	13	1%
Am Indian				2	1%	6	1%
Pac Islander						s	360
District Total	A COLUMN TO A COLUMN	1 1 1 1 1 1 1 1 1 1 1 1 1 1 1 1 1 1 1		1	154	1,461	61
Black/White Gap 0% Black/White Ga	Gaup ONL	Black/White Gap	*0	Black/White Gap	78%	Black/White Gap	72%
Hisp/White Gap 0% Hisp/White G	Gasp ON	Hisp/White Gap	80	Hisp/White Gap	75%	Hisp/White Gap	76%
AMP Action Sape 4.25 Count and Percent of 2020-21 Apple	Applicants						
Race/Eth # of Applicants % of	% of Applicants						
White 1113	80%						
Hispanic 151	11%						
Black 241	17%						
Two or More 27	2%						
Asian 3	0%						
Am Indian							
Pac Islander 3	0%						
District Total 1,387	ALC ALL A						
Elact/White Gap.	63%						
Nisp/White Gap	69%						
Source: SDRIC Human Resources							
Barriers Addressed							
1: Lack of instructional staff mirroring the demographics of the student population	ent population						
3. High Impact teachers are not strategically placed at low performing schools	vg schools						
11: Need for consistent accountability related to strategic actions and supports for the achievement of African American students	nd supports for the achi	evement of African	American students				
12: Need for additional academic support for African American students to achieve mastery	ents to achieve mastery						

Its is in the interval of the content of content of the co	5 Year B	sseline Report	5 Year Baseline Report for the Racial/Ethnic	Ethnic Breako	Breakdown of Retention Rates	tion Rates		
Lettories Kettreebens Kettreebens Kettreebens Kettreebens Withs Mithe Kettreebens Kettreebens Kettreebens Kettreebens Withs Mithe The sponse of the 2000-2014 Methe Kettreebens Kettreebens Mithe Mithe Mithe Mithe Mithe Mithe Piss issue Mithe Mithe Mithe Mithe Mithe Piss issue Mithe Mithe Mithe Mithe Mithe Mithe Mithe		15-16	16-17	17-58	18-19	19-20		
With Billing Text diata was not tracked bytematically plot and inform Billing Text diata was not tracked bytematically plot An inform Definition Text diata was not tracked bytematically plot an inform Definition Text diata was not tracked bytematically plot an inform Text diata was not tracked bytematically plot an information Definition Text diata was not tracked pertensitially plot and name Text diata was not tracked pertensitially plot an information Text diata was not tracked pertensitially plot and name Definition Solo Text diata was not tracked pertensitially plot and name Text diata was not tracked pertensitially plot and name Text diata was not tracked pertensitially plot and name Output Solo Text diata was not tracked pertensitially plot and name Text diata was not tracked pertensitially plot and name Text diata was not tracked pertensitially name Output Solo Solo Text diata was not tracked pertensitially name Text diata was not tracked pertensitially name Output Solo Solo Solo Solo Solo Solo Output Solo Solo Solo Solo Solo Solo Solo Output Solo <	Race/Eth	% of Teachers	% of Teachers	% of Teachers	% of Teachers	% of Teachers		
mem. Telestion Bit Telestion Telestion Periatricit to the approval of the 2000-2021 AMO to the approval of the 2000-2021 AMO Periatricit to the approval of the 2000-2021 AMO to the approval of the 2000-2021 AMO Periatricit to the approval of the 2000-2021 AMO to the approval of the 2000-2021 AMO Periatricit to the approval of the 2000-2021 AMO to the approval of the 2000-2021 AMO AMO Anonisitie to the approval of the 2000-2021 AMO to the approval of the 2000-2021 AMO AMO Anonisitie to the approval of the 2000-2021 AMO to the approval of the 2000-2021 AMO AMO Anonisitie to the approval of the 2000-2021 AMO to the approval of the 2000-2021 AMO AMO Anonisitie to the approval of the 2000-2021 AMO to the approval of the 2000-2021 AMO AMO Anonisitie to the approval of the 2000-2021 AMO to the approval of the 2000-2021 AMO AMO Anonisitie to the approval of the 2000-2021 AMO to the approval of the 2000-2021 AMO AMO Anonisitie to the approval of the 2000-2021 AMO to the approval of the 2000-2021 AMO AMO Anonisitie to the approval of the 2000-2021 AMO to the approval of the 2000-2021 AMO </td <td>White</td> <td></td> <td></td> <td></td> <td></td> <td></td> <td></td> <td></td>	White							
Too on thoo Tourname were hur is not on proteinance and province in the composition of the 2000-2013 MMP, and in the intervention of the 2000-2013 MMP, and	Black		This date was	and technology and and	anti-ally asian			
Minit Protisioned Amonitoria Protisioned Amonitoria Restonence Amonitoria Rescondence Statistica Rescondence Statis Rescondence	Two or More		to the approximation	oval of the 2020-2	021 AAAP.			
Am mem Resident load Important load Bigent load Important load Bigent load Important load Bigent load Important load COO-21 Progress Memeuro Data as of landers leaders leaders leaders Important load Am any 5, 2001. Reserve of receiver leaders leaders Am any 5, 2001. Reserve of receiver leaders Am and trait as given load Second of receiver leaders Am and trait as given load Second of receiver leaders Am and trait and	Asian							
Act Clander Act Clander Inscrimted Inscrimted Inscrimted Inscrimted Inscrimted Inscrimted Inscrimted Inscrimted Inscrimted Inscrimted Inscrimted Inscrimted Inscrimted Inscripted Inscripted Statuent								
Inclusion Inclusion Inclusion Inclusion Inclusion Processes Measure Data as of January 5, 2021 Analary 5, 2021 January 5, 2021 Analary 5, 2021 Analary 5, 2021 Analary 5, 2021 Processes Measure Data as of January 5, 2021 Analary 5, 2021 Analary 5, 2021 Analary 5, 2021 Analary 5, 2021 Analary 5, 2021 Analary 5, 2021 Analary 5, 2021 Since May 1, 2080 Analary 5, 2021 Since May 1, 2080 Analary 100% Sing Magenic Sing Analary 100% Sing	Pac Islander							
Instruction Instrume								
majorement casp majorement casp 2020-21 Progress Measure Data as of January 5, 2021 January 5, 2021 Ann Antanitan Rescription Rescription Pro of Netsen Anni Redormer Anni Redormer Anni Redormer Statistical provide statistat provide provide statistical provide statistat provide statisti	den aurun /exercit							
2020-21 Progress Measure Deta as of January 5, 2021 Annary 1, 2020 Annary 1, 2020 Back System Annary 1, 2020	Hup/White Gap							
January 5, 2021 Anvary 5, 2021 Avv Anianten 6.11.4.18 Percent of rachen Since Nyr 1, 2020 Avv Anianten Bisici Percent of rachen Since Nyr 1, 2020 Bisici Since Since Nyr 1, 2020 Bisici Since Since Nyr 1, 2020 Bisici Since Since Nyr 1, 2020 Discont Nore Since Since Nyr 1, 2020 Annolus Since Since Nore Annolus Since Since Nore Discont Nore Since Since Nore <tr< td=""><td>2020-21 Pr</td><td>ogress Measu</td><td>re Data as of</td><td></td><td></td><td></td><td></td><td></td></tr<>	2020-21 Pr	ogress Measu	re Data as of					
Montation for textiler flexibility Recent of Textiler flexibility ALL 4.3 Since July 3, 2020 ALL 4.3 Since July 3, 2020 Monta 95% White 95% White 95% Mon or More 95% Two or More 95% Mon or More 95% Montaling 95%		January 5, 203	21					
All Montanistan Fector for Teacher Retained ALL Last State Retained ALL Last State Retained All Last State Retained Mile SSS Mile <td< td=""><td>Charles a</td><td>ALC: NOT</td><td>The stand</td><td></td><td></td><td></td><td></td><td></td></td<>	Charles a	ALC: NOT	The stand					
Race/Eth % of Treachers White 95% Hispanic 95% Hispanic 95% Two or More 92% Am Indian 100% Am Indian 2.3% Market 3% Markets 3% Markets <td>4.13, 4.28</td> <td>Percent of Te</td> <td>v 1, 2020</td> <td></td> <td></td> <td></td> <td></td> <td></td>	4.13, 4.28	Percent of Te	v 1, 2020					
White 55% Hispanic 55% Hispanic 55% Tuo or More 97% Tuo or More 97% Asian 100% Asian 100% Asian 100% Asian 100% Asian 100% Asian 2% Asian 100% Asian 100% Asian 100% Asian 2% Mintit 2%	Race/Eth	X of Te	tachers.					
Hispanic 95% Hispanic 97% Black 97% Two or More 92% Two or More 92% Antian 100% Antian 100% Antian 100% Artian 100% Artian 100% Antian 100% Antian 100% Artian 2% Batrid 96% Batrid 5% Source: S0IRC Human Resources 1% Source: S0IRC Human Resources 1.1 Batrider Addressed 1.1 Batrider Addressed 1.1 <td>White</td> <td>6</td> <td>5%</td> <td></td> <td></td> <td></td> <td></td> <td></td>	White	6	5%					
Black 97% Two or More 92% Two or More 92% Am Indian 100% Pacificand 50% Back/Mome day -3% Back/Mome day -1% Source: SOIRC Human Resources -1% Source: Soirce Human Resources -1% Sources: Soirce Human Resources -1% <td>Hispanic</td> <td>6</td> <td>5%</td> <td></td> <td></td> <td></td> <td></td> <td></td>	Hispanic	6	5%					
Two or More 92% Am Indian 100% Am Indian 100% Am Indian 100% Pact Islander 50% Battidt 50% District 50% Battidt 50% District 50% Battidt 50% District 50% Battidt 50% Battide 5% Battide 5% Battide 5% Battide 5% Sources 50int Battide Sources 50int Battide Sources 50% Battide 5% Sources 50% Battide 5% Sources 50% Battide 5% Battide 5% <	Black	6	*					
Asian 100% Am Indian 100% Pac Islander 50% Pac Islander 50% Bistrict 96% Ubstrict 96% Pac Islander 50% Bistrict 96% District 96% Bistrict 96% District 96% Starter -3% Bistrict -3% Bistrict -3% Starter -3% Bistrict -3% Starter -1% Starter scourted in the contract and scourted poulation Starter scourted billy related to strategic actions and supports for the achievement of African American students Starter scourted billy related to strategic actions and supports for the achievement of African American students Starter scourted billy related to strategic actions and supports for the achievement of African American students	Two or More	6	296					
Am Indian 100% Pac Islander 50% Pac Islander 50% District 50% District 50% District 50% District 50% District 50% District 96% District 96% District 96% District 1.5% District 1.5% Sources 501K Human Resources Districtional staff mirroring the demographics of the student population 1.1 Districtional staff mirroring the demographics of the achievement of African American students 1.1 Districtional staff mirroring the demographics of the achievement of African American students 1.1 Districtional academic support for African Amer	Asian	10	960					
Pact Islander 50% District 96% District 96% District 96% IsotyWane dag -2% HostyMane dag -1% Concce: SDIRC Human Resources -1% Source: SDIRC Human Resources -1% Isoty of instructional staff mirroring the demographics of the student population	Am Indian	10	036					
District 96% Mistrict -2% Mistricture -2% Mistricture -3% Source: SDIRC Human Resources -3% Barriers Addressed -3% 1: Lack of instructional staff mirroring the demographics of the student population	Pac Islander	S	80					
Inscription -2% Hig/Monite Gap -1% Hig/Monite Gap -1% Source: 50iRC Human Resources Earliers Addressed -1 1: Lack of instructional staff mirroring the demographics of the student population -1 3: High impact teachers are not strategically placed at low performing schools	District	6	206					
Klip/Monte Gap -1% Source: SDiRC Human Resources -1% Source: SDiRC Human Resources -1% It Lack of instructional staff mirroring the demographics of the student population -1 3: High impact teachers are not strategically placed at low performing schools -1 11: Need for consistent accountability related to strategic actions and supports for the achievement of African American students -1 12: Need for additional academic support for African American students to achieve mastery	Black/White Gap	5-0)	5%					
Source: SDIRC Human Resources Barriers Addressed 1: Lack of instructional staff mirroring the demographics of the student population 3: High impact teachers are not strategically placed at low performing schools 11: Need for consistent accountability related to strategic actions and supports for the achievement of African American students 12: Need for additional academic support for African American students to achieve mastery	Hisp/White Gap	3	1					
Barriers Addressed 1: Lack of instructional staff mirroring the demographics of the student population 3: High impact teachers are not strategically placed at low performing schools 11: Need for consistent accountability related to strategic actions and supports for the achievement of African American students 12: Need for additional academic support for African American students to achieve mastery	Source: SDIRCH	Iuman Resources						
It Lack of instructional staff mirroring the demographics of the student population High impact teachers are not strategically placed at low performing schools In Need for consistent accountability related to strategic actions and supports for the achievement of African American students Lack for additional academic support for African American students to achieve mastery our of the students	Barriers Addresse	Pa						
3: High impact teachers are not strategically placed at low performing schools 11: Need for consistent accountability related to strategic actions and supports for the achievement of African American students 12: Need for additional academic support for African American students to achieve mastery	1: Lack of instruct	tional staff mirror	ing the demographic	s of the student poi	pulation			
 Need for consistent accountability related to strategic actions and supports for the achievement of African American students Need for additional academic support for African American students to achieve mastery 	3: High Impact tel	achers are not stra	tegically placed at l	ow performing sch	ools			
12: Need for additional academic support for African American students to achieve mastery	11: Need for cons	listent accountabil	ity related to stratet	gic actions and sui	ports for the achie	vement of African An	erican students	
	12: Need for addi	tional academic su	upport for African A	nerican students to	achieve mastery			
	t C. Mah cut of I	inter-						

Instant Instant <t< th=""><th>Settle Isettle <th< th=""><th></th><th></th><th></th><th>5 Year Baseli</th><th>ne Report for</th><th>the Racial/Et</th><th>Baseline Report for the Racial/Ethnic Breakdown of New Hires</th><th>m of New Hire</th><th></th><th></th><th></th></th<></th></t<>	Settle Isettle Isettle <th< th=""><th></th><th></th><th></th><th>5 Year Baseli</th><th>ne Report for</th><th>the Racial/Et</th><th>Baseline Report for the Racial/Ethnic Breakdown of New Hires</th><th>m of New Hire</th><th></th><th></th><th></th></th<>				5 Year Baseli	ne Report for	the Racial/Et	Baseline Report for the Racial/Ethnic Breakdown of New Hires	m of New Hire			
Policients % of Applicants Applicants % of Applicants Applicants Applicants % of Applicants	n for		1	9-16	16	11	12	-18	16	61-8	19	-20
113 82% 101 66% 60 103 5 4% 5 5% 13 6 13 9% 12 8% 7 1 4 3% 1 1% 1 1 2 1% 1 1% 1 1 3% 1% 1 1% 1 1 2 1% 1% 1% 1 1 3% 1% 1% 1% 1 1 4 3% 1% 1% 1 1 5 5% 1% 5% 1% 1 1 3% 1% 1% 1 1 1 3% 1% 1% 1 1 1 1 3% 1% 5% 1% 1 1 1 1 3% 1% 5% 1% 1 1 1 1%	113 82% 101 66% 60 13 5 4% 5 3% 13 13 13 13 9% 12 6% 7 13 4 3% 13 13 13 13 2 1% 1 1% 1 1 2 1% 1 1% 1 1 1 3% 1 1% 1 1 1 1% 1% 1% 1 1 1 3% 1% 1% 1 1 1 3% 1% 1% 1 1 1 3% 1% 1% 1 1 1 3% 1% 1% 1 1 1 3% 1% 1% 1 1 1 3% 1% 1% 1 1 1 3% 1% 1% 1 1 1 3% 1% 1% 1 1 1 3% 1% 1% 1 1 1 3% 1% 1% 1 1 1 3% 1% 1% <	Race/Eth	a of Applicants	% of Applicants		% of Applicants	a of Applicants	% of Applicants	a of Applicants	% of Applicants	a of Applicants	% of Applicants
5 4% 5 3% 13 6% 13 13 9% 12 8% 7 7 1 13 9% 12 8% 12 8% 7 1 13 9% 12 8% 12 8% 1 1 1 13% 13% 13 13% 11 1 <td< td=""><td>5 4% 5 3% 13<td>White</td><td>76</td><td>81%</td><td>109</td><td>86%</td><td>113</td><td>82%</td><td>101</td><td>66%</td><td>60</td><td>73%</td></td></td<>	5 4% 5 3% 13 <td>White</td> <td>76</td> <td>81%</td> <td>109</td> <td>86%</td> <td>113</td> <td>82%</td> <td>101</td> <td>66%</td> <td>60</td> <td>73%</td>	White	76	81%	109	86%	113	82%	101	66%	60	73%
13 9% 12 8% 7 8 1 1% 1% 1% 1% 1% 1 2 1% 1% 1% 1% 1% 1 1 2 1% 1% 1% 1% 1% 1 1 2 1% 1% 1% 1% 1% 1 1 1 1% 1% 1% 1% 1% 1 1 1 1% 1% 1% 1% 1% 1 1 1 1% 1% 1% 1% 1% 1 1 1 1% 1% 1% 1% 1% 1% 1<	13 9% 12 8% 7 8 1 1 1 1% 1 1 1 1 3% 1 1% 1% 1 1 1 2 1 3% 1 1% 1 1 1 1 1 2 1 1 1% 1 1% 1 <	Hispanic	9	6%	1	1%	5	4%	5	38	13	16%
4 3% 1 1% 1% 1 2 1% 1% 1% 1 1 2 1% 1% 1% 1 1 2 1% 1% 1% 1 1 33 13% Biot/White Gap 5% Biot/White Gap 2% 1 16ip/White Gap 7% Biot/White Gap 5% 3% 1 1	4 3% 1 1% 1% 1 2 1% 1% 1% 1 1 2 1% 1% 1% 1 1 2 1% 1% 1% 1 1 137 3% 13% 16%/White Gap 2% 16%/White Gap 2% 16%/White Gap 2% 16%/White Gap 1 <t< td=""><td>Black</td><td>11</td><td>12%</td><td>14</td><td>11%</td><td>13</td><td>9%6</td><td>12</td><td>8%</td><td>7</td><td>3%6</td></t<>	Black	11	12%	14	11%	13	9%6	12	8%	7	3%6
4 3% 1 1% 1% 1 2 1% 1% 1% 1 1 1 1 1 1 1 1 1 1 1 1 1 1 1 1 1 1 1 1 1 </td <td>4 3% 1 1% 1% 1% 1 2 1% 1% 1% 1% 1 1 137 137 137 137 137 137 137 Black/White Gap 73% Black/White Gap 53% Black/White Gap 1 1 Hapy/White Gap 73% Black/White Gap 52% Hitpy/White Gap 1</td> <td>Two or More</td> <td>-</td> <td></td> <td></td> <td></td> <td></td> <td></td> <td></td> <td></td> <td></td> <td></td>	4 3% 1 1% 1% 1% 1 2 1% 1% 1% 1% 1 1 137 137 137 137 137 137 137 Black/White Gap 73% Black/White Gap 53% Black/White Gap 1 1 Hapy/White Gap 73% Black/White Gap 52% Hitpy/White Gap 1	Two or More	-									
2 1% 1% 1 1 137 137 15% 15% 15% 15% 160/White Gap 75% 15% 15% 15% 16% 16p/White Gap 75% 15% 15% 15% 15%	2 1% 1% 1 137 137 154 1 1 137 137 154 1 1 1 140/White Gap 23% 56% 166/White Gap 2 1 140/White Gap 79% 169/White Gap 5.3% 166/White Gap 1 1	Asian			2	5%	4	3%	1	1%	1	1%
Ite Ite <td>Istoch Istoch Istoch<td>Am Indian</td><td>1</td><td>1%</td><td>1</td><td>1%</td><td>2</td><td>15%</td><td></td><td></td><td>1</td><td>15%</td></td>	Istoch Istoch <td>Am Indian</td> <td>1</td> <td>1%</td> <td>1</td> <td>1%</td> <td>2</td> <td>15%</td> <td></td> <td></td> <td>1</td> <td>15%</td>	Am Indian	1	1%	1	1%	2	15%			1	15%
337 53% 55% 8 82 Black/White Gaap 79% 8 55% 8 5 8 Hisp/White Gaap 79% 8 55% 8 </td <td>Itility/White Gap 73% Elect/White Gap 88%/ Bitch/White Gap Itility/White Gap 79% Risch/White Gap 58% Bitch/White Gap</td> <td>Pac Islander</td> <td></td>	Itility/White Gap 73% Elect/White Gap 88%/ Bitch/White Gap Itility/White Gap 79% Risch/White Gap 58% Bitch/White Gap	Pac Islander										
Black/White Gap 73% Black/White Gap 53% Black/White Gap Hisp/White Gap 79% 75% Hisp/White Gap	Black/White Gap 73% Black/White Gap 53% Black/White Gap Itiap/White Gap 79% 79% Kitop/White Gap 52% Hisp/White Gap	District Total		16	12	7		37		154		2
Hisp/White Case 79% Hisp/White Case 52% Hisp/White Case	Itisp/White Gap 79% Itisp/White Gap 62% Itisp/White Gap		Black/White Ga			75%	Black/White Gap		Black/White Gap		Black/White Gap	
2020-21 Progress Measure Data as of January 5, 2021 Work Kain Work Kain Work Kain Work Kain More Kain M	2020-21 Progress Measure Data as of January S, 2021 AVX Attain AVX Attain <td></td> <td>Hisp/White Ga</td> <td></td> <td>Hisp/White Gap</td> <td>85%</td> <td>Hisp/White Gap</td> <td></td> <td>Hisp/White Gap</td> <td></td> <td>Hisp/White Gap</td> <td>57%</td>		Hisp/White Ga		Hisp/White Gap	85%	Hisp/White Gap		Hisp/White Gap		Hisp/White Gap	57%
Answerstand Statuation Count and Percent of 2020-21 Applicants Statuation Statuation Sol Applicants Statuation Sol Applicants Sol Applicants Animition 73 Statuation Sol Applicants Ninite 73 Statuation Sol Applicants Ninite 13 13% Sol Applicants Non of More 1 13% Sol Applicants An indian 1 13% Sol Applicants Ani indian 3 Sol Applicants Sol Applicants Ani indian 1 13% Sol Applicants Ani indian 3 Sol Applicants Sol Applicants Ani indian 3 Sol Applicants Sol Applicants Ani indian 3 Sol Applicants Sol Applicants Animition 3 Sol Applicants Sol Applicants Animition 3 Sol Applicants Sol Applicants Animition 3 Sol Applicants Sol Applicants Anintoticant Sol Applicants <t< th=""><th>Account with the second of 2020-21 Applicants Account with the second of 2020-21 Applicants Second with the second of 2020-21 Applicants Account with the second of 2020-21 Applicants Recond of and applicants</th><th>and a second sec</th><th></th><th></th><th></th><th></th><th></th><th></th><th></th><th></th><th></th><th></th></t<>	Account with the second of 2020-21 Applicants Account with the second of 2020-21 Applicants Second with the second of 2020-21 Applicants Account with the second of 2020-21 Applicants Recond of and applicants	and a second sec										
Rec/Eth a of Applicants % of Applicants White 79 81% White 79 81% White 12 12% Hispanic 12 12% Black 14 14% No or More 1 13% No or More 1 13% Mindian 13% 13% Arm indian 13% 13% Arm indian 13% 13% Arm indian 5% 5% Arm indian 6% 6% Arm indian 6% 6% Arm indian 6% 6% Arm Resources 6% 6% Inter Addressed 6% 6% Inter Addressed 6% 6% Inter Addressed 6% 6% Inter Addressed 11% 6% Inter Addressed 11% 6% Inter Addressed 11% 6% Inter Addreseted to strategic at low performing schools	Rec/Eth of Applicants % of Applicants While 73 81% While 12 13% Hispanic 12 13% Woo Mere 1 13% Ani Indian 1 13% Ani Indian 5 5 Ani Indian 5 <td< td=""><td>Stat.4.4.5</td><td></td><td>Count and Percent o</td><td></td><td></td><td></td><td></td><td></td><td></td><td></td><td></td></td<>	Stat.4.4.5		Count and Percent o								
White 79 B18, Hispenic 12 23% Hispenic 12 13% Black 13 13% Black 13 13% Black 13 13% No or More 1 13% Mindian 13% 13% An Indian 9 67% An Indian 67% 63% Urce: SDRIC Human Resources 64% Resources 13% Urce: SDRIC Human Resources 14% Resources 15% Urce: SDRIC Human Resources 15% Urce: SDRIC Human Resources 15% Urce: SDR	White 79 815 Hispanic 12 12% Bisci 12 12% Bisci 13 14% Bisci 1 14% Minicipi 15% 15% Anticipi 5% 5% Bisciphicitic 5% 5% Minicipi 6% 5% Ucc: SDRL Human Resources 5% 5% Ucc: SDRL chuma Resources 6% 5% Ucc of Instructional staff microring the demographics of the student population 1 Lick of Instructional staff microring staff microring staff on staff s	Race/Eth	# of A	pplicants	% of Ap	plicants						
Hispanic 12 12% Black 14 13% No or More 14 13% Maindian 13% 13% Anindian	Hispanic 12 12% Bisci 14 13% No or More 1 13% An Indian 0 13% An More and 0 5% More and	White		62	81	*						
Black 14 14% No or More 1 1% 1% Nation 1% 1% 1% Ari Indian 5% 5% 1% IntroVintencing 6% 6% 1% IntroVintencing 6% 6% 1% IntroVintencing 6% 6% 1% IntroVintencing 6% 6% 1% IntroVintencing 1% 1% 1% IntroVintencing 1% 1% 1%<	Black 14 14% More More 1 1% More More 1 1% An Indian 1% 1% An Indian 1% 1% An Indian 1% 1% An Indian 9 1% An Indian 9 5% Interference 6% 6% Interfe	Hispanic		12	12	*						
wo or Mare 1 1% Adian 1 1% An Indian 1 1% Am Indian 5% 5% Interview 6% 6% Intex outces 6% 6% <td>wo or Marce 1 1% Actian 1% 1% Are Indian 1% 1% Are Indian 1% 1% Are Indian 5% 1% Are Indian 5% 5% Are Indian 5% 5% Are Indian Resources 5% 5% Are Indian Resources 5% 5% Area of Instructional staff mirroring the demographics of the student population 1 1 Indian Resources 1 1 1 Addressed 1 1 1 1 Indian Resources 1 1 1 1 Addressed 1 1 1 1 Indian Resources 1 1 1 1 1 Indian Resources 1 1 1 1 1 1 Indian Resources 1 1 1 1 1 1 1 1 Ree of Instorutore are out retrategicat clows and supports for the</td> <td>Black</td> <td></td> <td>14</td> <td>14</td> <td>*</td> <td></td> <td></td> <td></td> <td></td> <td></td> <td></td>	wo or Marce 1 1% Actian 1% 1% Are Indian 1% 1% Are Indian 1% 1% Are Indian 5% 1% Are Indian 5% 5% Are Indian 5% 5% Are Indian Resources 5% 5% Are Indian Resources 5% 5% Area of Instructional staff mirroring the demographics of the student population 1 1 Indian Resources 1 1 1 Addressed 1 1 1 1 Indian Resources 1 1 1 1 Addressed 1 1 1 1 Indian Resources 1 1 1 1 1 Indian Resources 1 1 1 1 1 1 Indian Resources 1 1 1 1 1 1 1 1 Ree of Instorutore are out retrategicat clows and supports for the	Black		14	14	*						
Actian Actian Actian An Indian 1 1% An Indian 1 1% An Indian 1 1% Actian 97 67% IntertAnce 67% 67% IntertAnce 67% 67% IntertAnce 67% 67% IntertAnce 65% 67% IntertAnce 65% 67% IntertAnce 65% 67% IntertAnce 65% 65% Intertance 66% 65% Intertance 66% 65% Intertance 66% 66%	Acian Jacian Am Indian 1 1% 1% Am Indian 1 1% 1% 1% Are Indian 1 1%	wo or More		1	19	2						
Am Indian Indian ac Islander 1 ac Islander 1 istrict Total 9 istrict Total 1 istrict Total 1 istrict Total 9 istrict Total 67% istrict Total 67% istrict Total 65% interviewer	Am Indian Indian ac Islander 1 1% 1% ac Islander 9 67% 67% Istrict Total 5% 69% 69% Inter/White Gap 69% 69% 66% Unce: SDRIC Human Resources 69% 66% 66% Unce: SDRIC Human Resources 66% 66% 66% Inter/White Gap 66% 66% 66% Unce: SDRIC Human Resources 66% 66% 66% Inter Addresset 1 66% 66% 66% Inter Addrese 1 66% 66% </td <td>Asian</td> <td></td>	Asian										
ac Islander 1 3% Activity Islam 1 3% Excit Total 97 3% Excit Total 97 5% Excit Total 1 97 6% Interview 6% 6% Interview 6% 6% Interview 6% 6% Interview 6% 6% Interview 10% 10% Inter	Actist 1 1% Actist Total 1 1% Introduction 97 1% Introduction 67% 67% Introduction 63% 63% Introduction 63% 63% Introduction 63% 63% Introduction 63% 63% Intert Addressed 64% 63% Intert Addressed 64% 64% Intert Addressed 64% 64% Intert Addressed 1% 1% Intert Addressed 1% 1% Intert Addressed 1% 1% Intert Addressed 1% Intert Addressed 1% Intert Addressed 1% In	Am Indian										
Static total 97 Incret total 87% Incret total Back/White Gap Incret: 67% Incret: Back/White Gap Incret: 69% Incret: Back/White Gap Incret: 69% Incret: SDRIC Human Resources Incret addressed Eact Value at low performing schools Itigh Impact teachers are not strategically placed at low performing schools Eact on stategically placed at low performing schools Inded for consistent accountability related to strategic actions and supports for the achievement of African American students Mercian students Inded for additional academic support for African American students to achieve mastery Mercian students to achieve mastery	Addressed 97 91 Text Yohnin Gip 67% 67% Inter Addressed 69% 69% Unce: SDRIC Human Resources 69% 69% Inter Addressed 69% 69% Lack of instructional staff mirroring the demographics of the student population Ext of instructional staff mirroring the demographics of the schools Likeh Impact teachers are not strategically placed at low performing schools Ext of for consistent accountability related to strategic actions and supports for the achievement of African American students to achieve mastery I weed for additional academic support for African American students to achieve mastery I weed of livina	ac Islander		1	19	2						
Inter/White Gap 67% Inter/White Gap 67% Inter Address 69% Inter Address 60% Inter Addres 6	Interformedia 67% Interformedia 69% Interformedia 60% Interformedia 60%<	listrict Total		6		0						
Inserviction Gap 69% urce: SDRIC Human Resources 69% rifers Addressed Eck of instructional staff mirroring the demographics of the student population High Impact teachers are not strategically placed at iow performing schools Eck of for consistent accountability related to strategic actions and supports for the achievement of African American students : Need for additional academic support for African American students to achieve mastery Merican Students	Insp/min Gap 69% unce: SDRIC Human Resources 69% Infers Addressed Ext of instructional staff mirroring the demographics of the student population High Impact teachers are not strategically placed at low performing schools Ext of for consistent accountability related to strategic actions and supports for the achievement of African American students : Need for additional academic support for African American students to achieve mastery Ext of livina		Black	White Gap	67	×						
urce: SDRIC Human Resources riters Addressed Lack of instructional staff mirroring the demographics of the student population High impact teachers are not strategically placed at low performing schools L: Need for consistent accountability related to strategic actions and supports for the achievement of African American students L: Need for additional academic support for African American students to achieve mastery	urce: SDRIC Human Resources writers Addressed Lack of instructional staff mirroring the demographics of the student population High impact teachers are not strategically placed at low performing schools L: Need for consistent accountability related to strategic actions and supports for the achievement of African American students 2: Need for additional academic support for African American students to achieve mastery B: Hish cost of livina:		Mq884	White Gap	69	*						
rriers Addressed Lack of instructional staff mirroring the demographics of the student population High Impact teachers are not strategically placed at low performing schools Lied for consistent accountability related to strategic actions and supports for the achievement of African American students I: Need for additional academic support for African American students to achieve mastery	eriers Addressed Lack of instructional staff mirroring the demographics of the student population High impact teachers are not strategically placed at low performing schools Li Need for consistent accountability related to strategic actions and supports for the achievement of Mrican American students 2: Need for additional academic support for African American students to achieve mastery 3: Hieh cost of livina:	ource: SDRIC	Human Resources	~								
Lack of instructional staff mirroring the demographics of the student population High impact teachers are not strategically placed at low performing schools L: Need for consistent accountability related to strategic actions and supports for the achievement of African American students C: Need for additional academic support for African American students to achieve mastery	. Lack of instructional staff mirroring the demographics of the student population . High impact teachers are not strategically placed at low performing schools 1. Need for consistent accountability related to strategic actions and supports for the achievement of African American students 2. Need for additional academic support for African American students to achieve mastery	arriers Addres	sed									
High Impact teachers are not strategically placed at low performing schools L: Need for consistent accountability related to stratetgic actions and supports for the achievement of African American students L: Need for additional academic support for African American students to achieve mastery	High Impact teachers are not strategically placed at low performing schools 1: Need for consistent accountability related to strategic actions and supports for the achievement of African American students 2: Need for additional academic support for African American students to achieve mastery 3: Hieh cost of livina	Lack of instru	uctional staff mirro	oring the demograph	ics of the student po	opulation						
: Need for consistent accountability related to stratetic actions and supports for the achievement of African American students :: Need for additional academic support for African American students to achieve mastery	1: Need for consistent accountability related to strategic actions and supports for the achievement of African American students 2: Need for additional academic support for African American students to achieve mastery 3: Hish cost of livina	: High Impact (teachers are not st	trategically placed at	t low performing sch	nools						
: Need for additional academic support for African American students to achieve mastery	2: Need for additional academic support for African American students to achieve mastery 3: Hish cost of livina	1: Need for col	nsistent accountab	billity related to strat	etgic actions and su	pports for the achi	evement of African	American students				
	3. Hieh cost of living	2: Need for ad	ditional academic	support for African	American students t	to achieve mastery						

1546 1647 1648 <th< th=""><th>a of Interviewers Int</th><th>-</th><th></th><th>semile vebolt for the vacial chillin pressionil of little viewes</th><th></th><th></th><th></th><th></th><th></th></th<>	a of Interviewers Int	-		semile vebolt for the vacial chillin pressionil of little viewes					
# of Interviewences % of Interviewences	it of Interviewers Int	a of	11	-13	18	18	19	19-1	02
23 79% 269 1 April 2013. 6 2.1% 9.9 1 April 2013. 6 2.1% 9.9 1 April 2013. 6 2.1% 9.9 1 Bitack/White Gap 0% Bitack/White Gap 2.9% Bitack/White Gap 2.9% Bitack/White Gap 0% Bitack/White Gap 7.9% Bitack/White Gap 7.9%			% of Interviewers	# of Interviewers	% of Interviewers	# of Interviewers	% of Interviewers	a of Interviewers	% of Interviewers
April 2013. 6 21% 20 10 April 2013. 6 21% 59 1 April 2013. 6 21% 59 1 Biolog Winkle Gap 0% 3% Biolog Winkle Gap 30 Biolog Winkle Gap 0% Biolog Winkle Gap 7% Biolog Winkle Gap Monolutic Gap 0% Biolog Winkle Gap 7% Biolog Winkle Gap 30						23	19%	269	19%
April 2013. 6 21% 59 1 hume 2013.								10	3%
Applit 2013. Applit 2013. Image: 2019. Image: 2019.		and had a set of the s	and the second se	And here		9	21%	59	17%
Notice coto: Coto Solution Solution Solution Biology White Gap CK Biology White Gap Solution Solution Solution Biology White Gap CK Biology White Gap Solution Solution Solution Solution Biology White Gap CK Biology White Gap Solution Solution Solution Solution Biology White Gap CK Biology White Gap Solution Solution Solution Solution		data was not tracked sys	stematically prior to	-CTU2 Inde					
Islack/White Gap Oil 23 340 Black/White Gap Oil Elaxik/White Gap 59% Black/White Gap Hisp/White Gap 79% Hisp/White Gap	Am indian ac islander	LUCE, 2010-13 USER 1919	Annual year and annual	terno aunt us					
Add Add Add Add Black/White Gaap Oric Black/White Gaap S9% Black/White Gaap Add Hisp/White Gaap Oric Hisp/White Gaap 79% Black/White Gaap Add	and the second se								
Black/White Gap CK Black/White Gap SSK Black/White Gap Hap/White Gap CK Hisp/White Gap 75% Hisp/White Gap	Matrice Total						52	34	0
tikiqy/white Gap 0% Hisp/white Gap 79% Hisp/white Gap	Black/White Gap			Black/White Gap	*6	Black/White Gap		Black/White Gap	62%
2020-21 Progress Measure Data as of January 5, 2021 Colspan="2">Colspan="2">Colspan="2" Colspan="2">Colspan="2" Colspan="2">Colspan="2" Colspan="2"				Hisp/White Gap	*	Hisp/White Gap		Hisp/White Gap	76%
Start Start Construction of Interviewers White 600 60% White 60 9% White 60 9% White 60 9% White 22 24% White 22 24% White 22 24% White 23 24% White 23 24% White 23 24% White 23 24% White 1 1% White 3 24% Minolan 1 1% Minolan 3 2% Minolan 3 3% Minolan 3 3% Minolan 3 3% Minolan	2020-21 Progress Measure	Data as of January	5, 2021						
Rec/Eth Ø of Interviewers % of Interviewers White 60 66% 9% Hispanic 8 9% 9% Hispanic 8 9% 9% Hispanic 1 15% 24% Noi Nick 22 24% 24% Asian 1 15% 24% Asian 1 15% 24% Asian 1 15% 25% Interviewers 57% 5% 25% Interviewers 57% 5% 16% Interviewers 57% 5% 16% Interviewers 57% 16% 16% Interviewers 57% 16% 16% Interviewers 5% 16% 16% Interviewers 16% 16% 16% Interviewers 16% 16% 16% Interviewers 16% 16% 16% Interviewers 16% 16%									
White 60 66% Hispanic 8 9% Hispanic 8 9% Black 22 24% co Nine 23 24% co Nine 1 1% Asian 1 1% Asian 1 1% Asian 24% 24% Asian 1% 1% Asian 1% 1% Asian 2% 2% Action Action 2% 5% Action Resources 5% 5% Action Resources 57% 5% Action Resources 57% 5% Action Resources 57% 5% Action Resources 57% 5% Action Resources 6% 57% Action Resources 57% 5% Action Resources 1% 57% Action Resources 1% 57% Action Resources 1% 57%		% of inte	erviewers						
Hispenic 8 9% Black 22 24% In Indian 22 24% Arian 24 24% In Indian 1 1% Arian 1% 1% In Indian 1 1% In Indian 1 1% In Indian 1 1% In Indian 1 1% InterVinbue Exe 42% InterVinbue Exe 57% InterVinbue		6	6%						
Black 22 24% oo on More 24 24% Asian 1% 1% Asian 1% 1% Aninolian 1 1% Aninolian 1 1% Aninolian 2 24% Aninolian 1 1% Aninolian 2 2% Anitotian data 2% 2% Anitotian datoninstantecondatian 2% 2%		8	2%						
Not or More I 15 Acian 15 15 Acian 15 15 Acian 25 25 Initiation of the total 25 25 Acian Resources 57% 15 Acian Resources 25% 15 Acian Resources 25% 15 Acian Resources 25% 16 Acian Resources 25% 25% Aci		2	436						
Aciant Aciant 15 Introleant 1 15 Intervention 21 42% Intervention 27% 27% Intex outratelice	vo or More								
Numerican 1 1% Activity 1 1% Activity 2% 2% Activity 2% 2% Activity 5% 5% Acting 5% 5% <tr< td=""><td>Asian</td><td></td><td></td><td></td><td></td><td></td><td></td><td></td><td></td></tr<>	Asian								
Addressed 91 act of Instructional staff mirroring the demographics of the student population righ impact teachers are not strategic allow performing schools Need for additional academic support for the achievement of African American students		1	196						
Interferent 91 Intervent 42% Intervent 42% Intervent 57% Inted for co	ac islander	c11							
Interforment cap 42% Interforment cap 57% Interformant Resources 57% Interformant Resources 57% Interformant Resources 57% Interformant Resources 10% Interformant Resources 10% Interformant Resources 10% Interformant Resources 10% Interformation 10% Interformant Resources 10% Interformation 10% Interformation <th10%< th=""> 10%</th10%<>	istrict Total	91							
Hang/Wonce Gue 57% urce: SDIRC Human Resources 57% riters Addressed Intervention of the student population Lack of instructional staff mirroring the demographics of the student population Intervention of the student population High impact teachers are not strategically placed at low performing schools Intervention of African American students for the achievement of African American students Need for additional academic support for African American students to achieve mastery Need for additional academic support for African American students	Black/White Gap	4	2%						
urce: SDIRC Human Resources riters Addressed Lack of instructional staff mirroring the demographics of the student population High impact teachers are not strategically placed at low performing schools - Need for consistent accountability related to strategic actions and supports for the achievement of African American students - Need for additional academic support for African American students to achieve mastery	Hisp/White Gap	S	7%						
riters Addressed Lack of instructional staff mirroring the demographics of the student population High impact teachers are not strategically placed at low performing schools - Need for consistent accountability related to strategic actions and supports for the achievement of African American students - Need for additional academic support for African American students to achieve mastery	Source: SDIRC Human Resources								
Lack of instructional staff mirroring the demographics of the student population High impact teachers are not strategically placed at low performing schools : Need for consistent accountability related to strategic actions and supports for the achievement of African American students : Need for additional academic support for African American students to achieve mastery	Barriers Addressed								
High Impact teachers are not strategically placed at low performing schools : Need for consistent accountability related to strategic actions and supports for the achievement of African American students : Need for additional academic support for African American students to achieve mastery	Lack of instructional staff mirroring the demi	ographics of the student p	population						
: Need for consistent accountability related to strategic actions and supports for the achievement of African American students : Need for additional academic support for African American students to achieve mastery	High Impact teachers are not strategically pl	aced at low performing so	chools						
. Need for additional academic support for African American students to achieve mastery	: Need for consistent accountability related t	to stratetgic actions and s	supports for the ach	evement of African.	American students				
	.: Need for additional academic support for A	Ufrican American students	to achieve mastery						

		5 Year Baseline	e Report for th	aseline Report for the Racial/Ethnic Breakdown of Interviewees	Breekdown	of interviewee			
	15-16	16-17	0	81-11		18-19	6	19-20	20
Race/Eth B of Interviewe	B of Interviewees % of Interviewees B of Interv	# of Interviewees	% of Interviewees	viewees % of Interviewees # of Interviewees % of Interviewees	of Interviewees	# of interviewees % of interviewees	% of Interviewees	a of Interviewees % of Interviewe	% of Interviewer
White						35	83%	461	82%
Hispanic						4	10%	33	6%
Black	This desire an	other burdeness that are	A net series of the series of	Otor Prot		3	7%	99	12%
Two or More	VE CONTRACTOR OF	This data was not tracked systematically prior to April 2019.	ematically prior to P	STOP IIIde					
Asian	ו ווהוהוחוה' לא	ווובובומובי לחלפ-דה מפופ מווא ווזרוממבי ואופא רוו מחצור אוור להדיי	uguo ini yam cauuc	CTOZ AUNTI				2	80
Am Indian								2	940
Pac Islander									
LINETING LOTAL		- 64		and the second se		78			
Black/White Gap	8	Black/White Gap Hen Dahlin Gan	5 5	Block/White Gap	6 8	Black/White Gap	76%	Black/White Gap	70%
The state of the s			-	And States and Address	20	days willing themas		diam with a blanch	
2020-21 Progre	2020-21 Progress Measure Data as of Jar	as of January 5, 2021	, 2021						
AAUP Action Steps 4.2, 4.3, 4.7, 4.8, 4.9,	Count and Percent of 2020-21 Int	2020-21 Interviewees							
A.10.4.11 Rock 1	# of Interviewees	% of Interviewees	viewees						
	333	74%	*						
Hispanic	37	8%							
Black	72	16%	2						
Two or More									
Asian	6	196							
Am Indian	2	%0							
Pac Islander	1	*0							
District Total	451	1							
Blac	Back/White Gap	58%	×						
His	Hisp/White Gap	66%							
Source: SDIRC Human Resources	ces								
Barriers Addressed									
1: Lack of instructional staff mirroring the demographics of the student population	rroring the demographi	ics of the student po	pulation						
3. High Impact teachers are not strategically placed at low performing schools	strategically placed at	low performing sch	oois						
11. Need for consistent accountability related to stratetic actions and supports for the achievement of African American students	tability related to strate	etgic actions and su	pports for the achie	wement of African Am	nerican students				
13. Named for additional academic connect for African American childrate to achieve masteri									

Row Labels	-	white /	Hispanic White African American	Asian Ha	waiian Native	e Multi Race	Multi Race Total Employees	% Hispani % White	% White	% African	% Asian	% Hawaiid % Native	% Native	% Multi Race
ALTERNATIVE CENTER FOR EDUCATI		3	7				10	0.0%	30.0%	70.0%	0.0%	0.0%	0.0%	0.0%
BEACHLAND ELEMENTARY		36	2				38	3 0.0%	94.7%	5.3%	0.0%	0.0%	0.0%	0.0%
CITRUS ELEMENTARY	2	55	4				59	3.4%	93.2%	6.8%	0.0%	0.0%	0.0%	0.0%
CURRICULUM & INSTRUCTIONAL		7	2				6		77.8%	22.2%	0.0%	0.0%	0.0%	0.0%
DODGERTOWN ELEMENTARY	1	31	9		_		37	2.7%	83.8%	16.2%	0.0%	0.0%	0.0%	0.0%
ESE SCHOOL WIDE		00					8	3 0.0%	100.0%	0.0%	0.0%	0.0%	0.0%	0.0%
FELLSMERE ELEMENTARY	6	39	1	1		1	41	1 22.0%	95.1%	2.4%	2.4%	0.0%	2.4%	2.4%
GIFFORD MIDDLE SCHOOL	1	38	6				47	7 2.1%	80.9%	19.1%	0.0%	0.0%	0.0%	0.0%
GLENDALE ELEMENTARY	3	41	m				44	6.8%	93.2%	6.8%	0.0%	0.0%	0.0%	0.0%
INDIAN RIVER ACADEMY	4	35	e				1 37	1 10.8%	94.6%		0.0%	0.0%	0.0%	2.7%
UBERTY ELEMENTARY	m	36	m			m	42	2 7.1%	85.7%	7.1%	0.0%	0.0%	7.1%	0.0%
OSCEOLA ELEMENTARY		39	m			2	2 41	0.0%	95.1%	7.3%	0.0%	0.0%	4.9%	4.9%
OSLO MIDDLE SCHOOL	1	43	19			1	1 61	1.6%	70.5%	31.1%	0.0%	0.0%	1.6%	1.6%
PELICAN ISLAND ELEMENTARY	2	34	1				35	5.7%	97.1%	2.9%	0.0%	0.0%	0.0%	0.0%
PRE-KINDERGARTEN PROGRAM		7						0.0%	100.0%	0.0%	0.0%	0.0%	0.0%	0.0%
ROSEWOOD ELEMENTARY	m	41	1				42	2 7.1%	97.6%	2.4%	0.0%	0.0%	0.0%	0.0%
SEBASTIAN ELEMENTARY	2	27	7		_		34	1 5.9%	79.4%	20.6%	0.0%	0.0%	0.0%	0.0%
SEBASTIAN RIVER HIGH SCHOOL	7	96	6				1 105	6.7%	91.4%	8.6%	0.0%	0.0%	0.0%	1.0%
SEBASTIAN RIVER MIDDLE SCHL	7	47	10	2			2 57	1 12.3%	82.5%	17.5%	3.5%	0.0%	0.0%	3.5%
STORM GROVE MIDDLE SCHOOL	2	61	5				67	3.0%	91.0%	7.5%	0.0%	0.0%	0.0%	0.0%
Strategic Planning and Support Services		1					1	0.0%	100.0%	0.0%	0.0%	0.0%	0.0%	0.0%
TEACHER CERT/STAFF DEVELOPMENT		3	2				S	0.0%	60.0%	40.0%	0.0%	0.0%	0.0%	0.0%
TREASURE COAST ELEMENTARY	1	45	2		1		49	3 2.0%	91.8%	4.1%	2.0%	2.0%	0.0%	0.0%
Treasure Coast Technical College		4	1				5	0.0%	80.0%	20.0%	0:0%	0.0%	0.0%	0.0%
VERO BEACH ELEMENTARY	1	39	7	1			1 46	2.2%	84.8%	15.2%	2.2%	0.0%	0.0%	2.2%
VERO BEACH HIGH - FLC	3	30	7	1	_		38	3 7.9%	78.9%	18.4%	2.6%	0.0%	0.0%	0.0%
VERO BEACH HIGH SCHOOL	8	102	11			Ŧ	1 113	3 7.1%	90.3%	9.7%	0.0%	0.0%	0.9%	0.9%
WABASSO SCHOOL FOR EXCEPTIONAL	1	11	1				12	8.3%	91.7%	8.3%	0.0%	0.0%	0.0%	0.0%
Grand Total	61	959	126	9	1	8 10	1090	5.6%	88.0%	11.6%	0.6%	0.1%	0.7%	0.9%

INSTRUCTIONAL							KEY
Title	Location	Vacancies	Vacancies Date Vacated JOB ID	DI BOL	Posted	Hire Submitted	New Openings
TEACHER ELEMENTARY	Beachland	1	1/4/2021	4800	٨	approved AA candidate	approved/complete
TEACHER KINDERGARTEN	Beachland	1	1/8/2021	4875 Y	Y - Per Mr. Bass	In Process	
TEACHER, READING	AltEd	1	12/4/2020	4846	Y - Per Mr. Bass	In Process	
TEACHER, MUSIC	Citrus	0	1/4/2021	4864	٨	approved/complete	
TEACHER GRADE 2 (LTS)	Citrus	1	2/1/2021	4898	۲		
TEACHER ADULT EDUCATION	TCTC	1	12/11/2020	4856 Y	٢	In Process	
TEACHER EXCEPTIONAL ED - VE	Rosewood	0	10/13/2020			Filled by internal transfer	
TEACHER GRADE 2	Rosewood	1	11/3/2020	4770 Y	Υ		
TEACHER LANGUAGE ARTS MIDDLE	Gifford Middle	0	8/3/2020	4403 Y	٨	approved/complete	
TEACHER MATH MIDDLE	Gifford Middle	0	8/3/2020	4759 Y	٨	approved/complete	
TEACHER LANGUAGE ARTS MIDDLE	Gifford Middle	1	12/18/2020	4867 Y	Y	In Process	
TEACHER EXCEPTIONAL ED - VE	Gifford Middle	1	1/22/2021	4881 Y	Υ	In Process	
TEACHER GRADE 4	Felismere	1	8/3/2020	4638 Y	۲	In Process	
TEACHER GRADE 3	Felismere	1	1/4/2021	4861 Y	Υ	In Process	
TEACHER KINDERGARTEN	Felismere	0	11/16/2020	4815 Y	٨	approved/complete	
TITLE I RSRC (READNG)	Fellsmere	0	8/3/2020			Filled by internal transfer	
TEACHER EXCEPTIONAL ED - VE	Wabasoo	0	10/26/2020	4713 Y	٨	approved/complete	
TEACHER EXCEPTIONAL ED - VE	Wabasoo	1	1/22/2021	4823 Y	٨	In Process	
TEACHER EXCEPTIONAL ED - VI	ESE	1	12/11/2020	4842 Y	٨	In Process	
SPEECH AND LANG PATH	ESE	1	1/29/2021	4866 Y	٧		
TEACHER LANG ARTS	SGMS	0	12/18/2020	4857 Y	٧	In Process/AA candidate	
TEACHER GRADE 3	Dodgertown	1	8/3/2020	4668 Y	٨	In Process	
TEACHER GRADE 3	VBE	1	8/3/2020	4360 Y	~		
TEACHER GRADE 3	VBE	1	8/3/2020	4360 Y	*		
TEACHER INTERMEDIATE	Liberty	1	11/19/2020	4835 Y	۲	In Process	
TEACHER SOCIAL STUDIES MIDDLE	Sebastian Midd	0	11/20/2020	4788	4788 Y-per Mr. Bass	approved/complete	
TEACHER GRADE 4	Glendale	0	9/25/2020	4703	٨	approved/complete	
TEACHER GRADE S	Glendale	1	10/5/2020	4743	۲	In Process	
TEACHER GRADE 5	Glendale	0	1/15/2021		Move to 3rd Grade	LONG TERM SUB	
TEACHER, ESE	Glendale	1	2/3/2021	4904 Y	٨		
TEACHER, ESE	Glendale	1	1/11/2021	4874 Y	Y	The second s	
TEACHER EXCEPTIONAL ED - VE	Oslo Middle	0	10/26/2020		٨	Filled by internal transfer	
TEACHER PHYISCAL EDUCATION	Oslo Middle	0	11/3/2020	4798	4798 Y-per Mr. Bass	Inprocess	
TEACHER LANGUAGE ARTS MIDDLE	Oslo Middle	0	11/16/2020	4832	~	Inprocess	
TEACHER READING	Oslo Middle	0	11/4/2020	-	4799 Y-per Mr. Bass	inprocess	
TEACHER LANGUAGE ARTS SR HIGH	Sebastian High	0	9/25/2020	4729 Y	٨	approved/complete	

EACHER MATH SR HIGH	Sebastian High	0	8/10/2020	4728 Y	approved/complete	
EACHER SOCIAL STUDIES SR HIGH	Sebastian High	0	8/26/2020	4695 Y	approved/complete	
EACHER EXCEPTIONAL ED - VE	Sebastian High	0	10/9/2020	4747 Y	approved/complete	
EACHER SOCIAL STUDIES	Sebastian High	1	1/4/2021			
EACHER SOCIAL STUDIES	Sebastian High	I	2/12/2021			
EACHER SOCIAL STUDIES	VBHS	1	3/1/2021	4892 Y	In Process	
EACHER EXCEPTIONAL ED - VE	VBHS	1	11/20/2020	4807 Y		
EACHER LANGUAGE ARTS SR HIGH	VBHS	0	11/6/2020	4736 Y	approved AA candidate	
EACHER GRADE 4	TCE	1	10/2/2020	4781 Y		
EACHER GRADE 3	TCE	1	11/6/2020	4787 Y		
EACHER GRADE 4	TCE	1	1/4/2021	4835 Y		KEY
ITLE I RSRC (MATH)	TCE	0	10/2/2020	4774 Y	Filled by internal transfer	New Openings
Total		22	1			approved/complete



Joint Plan Explanation of Artifacts for Action Steps

School District of Indian River County #SDIRCStrongerTogether

Date:	2/19/2021
Office/Department(s)	: Office of Human Capital and Operations
Report generated by:	Beth Hofer, Director of Recruitment, Retention, and Professional Practices
Action Step:	 Joint Plan Section III – Strategies for Recruitment of African American Teachers Action Step: Require school-based administration to interview, whenever possible, a diverse pool of applicants.
Explanation of Evidence:	The Human Resources Department provides all hiring administrators with standard forms to be used during the interview process. Along with the forms, there is an Information Sheet for Conducting Personnel Selection Interviews-Indian River County School District. This information sheet outlines considerations given to all applicants granted an interview. "All qualified applicants being granted an interview must be given equal consideration without regard to race, color, religion, age, gender, national origin, or disability." Also attached is an example of an HR Recommendation Approval (Instructional) Form. The hiring administrator must provide information of applicants and those interviewed as well as selected. This information is reviewed and approved by the Director of Human Resources.
Results of Action Taken:	Each hiring administrator is tasked with interviewing a diverse pool of applicants. The Director of Human Resources reviews all interviewing practices before final approval of candidate(s). When hiring administrator submits paperwork, they must enter the race of all applicants interviewed as well as the number of candidates that applied for the position including their race/ethnicity if provided. This extra reporting requirements provides the HR department with information needed to ensure that all school-based administrators interview, whenever possible, a diverse pool of applicants. Added in late January of 2021, all hiring administrators must also include the race along with the names of all interview committee members. This information is monitored as well for equity purposes.

Reflection/Next Steps: With the introduction of the WEpromise Program to help drive a more diverse pool of applicants for each position, and the Culturally Responsive Interview questions, school-based administrators will ensure a diverse interviewing committee (whenever possible) and an increase in the hiring of African American instructional staff.

Image: File Fi	15-16 15-17 # of X of Applicants # of # of Applicants X of Applicants X of Therefore, 2018-19 data only include Therefore, 2018-19 data only include Image: Constant of the therefore Therefore, 2018-19 data only include Image: Constant of the therefore X of Applicants Progress Measure Data as of January S, 20 Count and Percent of 2020-21 Applicants # of Applicants X of Applicants
K of Applicants a of Appli	a of pplicants % of Applicants # of Applicants % of Applicants This data was not tracked systemati Therefore, 2018-19 data only include % of Applicants % of Minite Gap Minite Gap 0% Biad/White Gap Minite Gap 0% Biad/White Gap Progress Measure Data as of January 5, 20 Count and Percent of 2020-21 Applicants a of Applicants
129 84% This data was not tracked systematically prior to April 2019. This data was not tracked systematically prior to April 2019. Therefore, 2018 -19 data only includes May through June 2019. Therefore, 2018 -19 data only includes May through June 2019. Colspan="6">1 Colspan="6">1 Colspan="6">Colspan="6">Colspan="6">1 Colspan="6">Colspan="6">Colspan="6">Colspan="6" Colspan="6">Colspan="6" Colspan="6" Colspan="6" <t< th=""><th>This data was not tracked systemati Therefore, 2018-19 data only include ext/white Gap 0% Black//white Gap 0/white Gap 0% Hitip//white Gap Progress Measure Data as of January 5, 20 Count and Percent of 2020-21 Applicants a of Applicants % of Applicants</th></t<>	This data was not tracked systemati Therefore, 2018-19 data only include ext/white Gap 0% Black//white Gap 0/white Gap 0% Hitip//white Gap Progress Measure Data as of January 5, 20 Count and Percent of 2020-21 Applicants a of Applicants % of Applicants
This data was not tracked systematically prior to April 2019. This data was not tracked systematically prior to April 2019. Therefore, 2018.19 data only includes May through June 2019. Therefore, 2018.19 data only includes May through June 2019. Image: The refore, 2018.19 data only includes May through June 2019. ONE May through June 2019. </td <td>This data was not tracked systemati Therefore, 2018-19 data only include with the day of a black/white day of his of a black/white day of a black day</td>	This data was not tracked systemati Therefore, 2018-19 data only include with the day of a black/white day of his of a black/white day of a black day
This data was not tracked sytematically prior to April 2019. Therefore, 2018-19 data only includes May through June 2019. Therefore, 2018-19 data only includes May through June 2019. Therefore, 2018-19 data only includes May through June 2019. Therefore, 2018-19 data only includes May through June 2019. Therefore, 2018-19 data only includes May through June 2019. Therefore, 2018-19 data only includes May through June 2019. State April 19 data only includes May through June 2019. Open technine Gate	This data was not tracked systemati Therefore, 2018-19 data only include within the cap of Mhite Gap Original as of January 5, 20 Count and Percent of 2020-21 Applicants a of Applicants & of Applicants
Therefore, 2018-19 data only includes May through June 2019. Image: Constrained only includes May through June 2019. Display Image: Constrained only includes May through June 2019. Display Image: Constrained only includes May through June 2019. Display Image: Constrained only includes May through June 2019. Display Image: Constrained only includes May through June 2019. Display Image: Constrained only includes May through June 2019. Display Display Display Display Display Display Display Stact/White Gap Display Display Stact/White Gap Display Display Display Display Display Display Display Display Display Display Display Display Display Display Display Display Display Display Display Display Display Display Display Display Display Display Display Display Display Display Display Display Display Display Display Display Display Display	Therefore, 2018-19 data only include we white Gap 0% Black/White Gap of Miley/White Gap Progress Measure Data as of January 5, 20 Count and Percent of 2020-21 Applicants a of Applicants % of Applicants
Image: construction of the construction of	Aviate Gap 0% Elact/White Gap Aviate Gap 0% Hiso/White Gap Progress Measure Data as of January 5, 20 Count and Percent of 2020-21 Applicants a of Applicants % of Applicants
OK Black/White Gap OK Black/White Gap OK 1% OK Black/White Gap OK Black/White Gap 7% 1 Measure Data as of January 5, 2021 Mpgloints OK Hisp/White Gap 7% 1 Measure Data as of January 5, 2021 Mpgloints OK Hisp/White Gap 7% 1 Measure Data as of January 5, 2021 Mpgloints OK Hisp/White Gap 7% 1 Measure Data as of January 5, 2021 Mpgloints OK Hisp/White Gap 7% 1 Mine Mage 30% Mine Mage OK Hisp/White Gap 7% 1 11 11% 11% I 1 1 1 1 1 2% 0% Hisp/White Gap 0% Hisp/White Gap 7% 1 1 1 1 1 1 1 1 1 2% 0% Hisp/White Gap 0% Hisp/White Gap 7% 1 1 1 <td>ext/white Gap 0% Black/White Gap A/White Gap 0% Hisp/White Gap A/White Gap 0% Hisp/White Gap Progress Measure Data as of January 5, 20 Count and Percent of 2020-21 Applicants a of Applicants % of Applicants</td>	ext/white Gap 0% Black/White Gap A/White Gap 0% Hisp/White Gap A/White Gap 0% Hisp/White Gap Progress Measure Data as of January 5, 20 Count and Percent of 2020-21 Applicants a of Applicants % of Applicants
OK Buck/White Gap OK Buck/White Gap OK Buck/White Gap TSA OK Misp/White Gap OK Buck/White Gap OK Buck/White Gap 78K Measure Data as of January S, 2021 OK Misp/White Gap OK Hisp/White Gap 75K Measure Data as of January S, 2021 Measure Data as of January S, 2021 OK Hisp/White Gap 75K Measure Data as of January S, 2021 Si Applicants Si Applicants Si Applicants 75K 75K Si II II II II IS II IS II IS 53K 15K 75K Si II II II IS II IS II IS 53K 15K 75K Si II II II IS II IS II IS 15K 15K 15K Si II II IS II IS II IS II IS II IS 15K 15K Si II IS II IS II IS II IS II IS 15K 15K Si II IS II IS II IS II IS II IS 15K <td< td=""><td>Average 0% Black/White Gap Average 0% Black/White Gap Average 0% Hiso/White Gap Progress Measure Data as of January 5, 20 Count and Percent of 2020-21 Applicants a of Applicants % of Applicant</td></td<>	Average 0% Black/White Gap Average 0% Black/White Gap Average 0% Hiso/White Gap Progress Measure Data as of January 5, 20 Count and Percent of 2020-21 Applicants a of Applicants % of Applicant
OK Bisci/White Gaip OK Bisci/White Gaip TSA OK Jatep/White Gaip OK Bick/White Gaip 75K 1 Measure Data S of January 5, 2021 Jatep/White Gaip 75K 15K 75K 1 Measure Data S of January 5, 2021 Jatep/White Gaip 0K Bick/White Gaip 75K 1 Measure Data K of Applicants Note Gaip 0K Misp/White Gaip 75K 1 Jatep 80% 111% 1 <t< td=""><td>Average OS: Reck/white Gap Average OS: Reck/white Gap Average OS: Hillo/white Gap Progress Measure Data as of January 5, 20 Count and Percent of 2020-21 Applicants a of Applicants % of Applicants</td></t<>	Average OS: Reck/white Gap Average OS: Reck/white Gap Average OS: Hillo/white Gap Progress Measure Data as of January 5, 20 Count and Percent of 2020-21 Applicants a of Applicants % of Applicants
0% Buck/Write Gaip 0% Buck/Write Gaip 28% 0% Hisp/Write Gaip 0% Buck/Write Gaip 28% Messure Data S 0% Insp/Write Gaip 75% 3 Messure Data S 61 10% 14%/Write Gaip 75% 3 Messure Data S 61 11% 0% Insp/Write Gaip 75% Messure Data S 61 11% 0% 15%/Write Gaip 75% Messure Data S S 0% Messival 75% 75% 1 1 1% 1 1% 75% 75% 1 1 1 1% 75% 75% 75% 1 S 0% 0% 16%/Write Gaip 75% 75% 1 1 1% 75% 75% 75% 75% 1 1 1 1 1 75% 75% 75% 1 5% </td <td>Average OS Reck/White Gap ON Hiso/White Gap ON Hiso/White Gap ON Hiso/White Gap ON Hiso/White Gap ON 2000 Data as of January 5, 20 Count and Percent of 2020-21 Applicants a of Applicants % of Applicants % of Applicants % of Applicants % of Applicant %</td>	Average OS Reck/White Gap ON Hiso/White Gap ON Hiso/White Gap ON Hiso/White Gap ON Hiso/White Gap ON 2000 Data as of January 5, 20 Count and Percent of 2020-21 Applicants a of Applicants % of Applicants % of Applicants % of Applicants % of Applicant %
OK Hisp/White Gaip OK Hisp/White Gaip 75K Measure Data as of January 5, 2021 Measure Data as of January 5, 2021 Measure Data as of January 5, 2021 Measure Data as of January 5, 2021 Measure Data as of January 5, 2021 Measure Data as of January 5, 2021 Measure Data as of January 5, 2021 Measure Data as of January 5, 2021 Measure Data as of January 5, 2021 Measure Data as of January 5, 2021 January 5, 2021 Illi State as of January 5, 2021 Measure Data as of January 5, 2021 Measure Data as of January 5, 2021 January 5, 2021 January 5, 2021 Illi State as of January 5, 2020 State as of January 5, 2021 Measure January 5, 2021 January 5, 2021 January 5, 2021 Illi State as of January 5, 2020 State as of January 5, 2020 State as of January 5, 2021 January 5, 2021 January 5, 2021 Illi State as of January 5, 2020 State as of January 5, 2021 State as of January 5, 2021 January 5, 2021 January 5, 2021 Illi State as of January 5, 2021 State as of Ja	Progress Measure Data as of January 5, 20 Count and Percent of 2020-21 Applicants a of Applicants % of Applicant
2020-21 Progress Measure Data as of January 5, 2021 Mode And Percent Data as of January 5, 2021 Mode And Percent Di 2020-21 Applicants Count and Percent Di 2020-21 Applicants Rece/Eth a of Applicants % of Applicants Minite 1113 8 of Applicants Winite 113 8 of Applicants Minite 241 11% Black 241 17% Minite 21 2% Minite 21 2% Minite 3 0% Minite total 3 6% Mite Addresed 5% 5%	Progress Measure Data as of January 5, 20 Count and Percent of 2020-21 Applicants a of Applicants % of Applicant
Motifiest Bare ALS Count and Percent of 2020-21 Applicants Race/Eth I of Applicants % of Applicants Minite 1113 8 of Applicants White 241 17% 8 of Applicants Arian 3 0% 0% Arian 3 0% 0% Arian 1,387 63% Minite dat 6.3% 0% Arian Resources 6.3% 0% Arian Resources Arian Resources 0%	d Percent of 2020-21 A
Race/Teth n of Applicants % of Applicants White 113 % of Applicants White 113 80% Witepanic 113 80% Witepanic 113 80% Witepanic 113% 80% Black 241 11% Black 21% 11% Or More 21% 2% No of More 2% 0% Arian 3 0% Ariand 1,38 63% Arist total 1,38 63% Arist total 6.9% 6.9% Arist total 6.9% 6.9%	
White 1113 80% Hispanic 151 11% Hispanic 151 11% Block 241 17% No or More 27 2% No or More 27 2% Asim 3 0% Asim 3 0% Asim 0% 17% Asim 3 0% Asim 3 0% Asim 3 0% Asim 5% 5% Asim 6% 6% Asim 6% 6% Asim 6% 6%	
Hispanic 151 11% Black 241 17% Black 21 2% no or More 27 2% Asian 3 0% Asian 3 0% Asian 3 0% Asian 0% 3 Asian 1,38 0% Asian indian 3 0% Asian indian 3 0% Asian indian 5% 5% Asian indian 6.3% 5% Asian Resources 6.9% 5%	
Black 241 17% no or More 27 2% no or More 27 2% Atian 3 0% Atian 6% 0% Atian 0% 1,387 Atian resources 1,387 0% Atian Resources 6,9%	
No or More 27 2% Atian 3 0% Atian 3 0% Atian 3 0% Atian Indian 3 0% Atian Indian 3 0% Atian Indian 3 0% Atian Resources 5% Inter Addressed	
Atian 3 0% An Indian 3 0% An Indian 3 0% At Indian 1,387 0% At At Indian 1,387 63% Inter Addressed 63% 1	
Mindian 3 O% Activity 3 0% Activity 1,387 0% Activity 1,387 6% Inservity 6% 6% Inservity 6% 6%	
ac tslander 3 0% Atrict Total Intex/White Gap 63% Istep/White Gap 63% Inter SDRIC Human Resources	
Strict Total 1,387 Incy/White Gap 63% Ince: SDRIC Human Resources 69%	
Incr/White Gap 63% 63% Rep/White Gap 63% Files/Addressed	1,387
Inter: SDRIC Human Resources	ta Gap
urce: SDRIC Human Resources rifers Addressed	
riters Addressed	n Resources
1: Lack of instructional staff mirroring the demographics of the student population	si staff mirroring the demographics of the student populat
3. High impact teachers are not strategically placed at low performing schools	rs are not strategically placed at low performing schools
11: Need for consistent accountability related to stratetic actions and supports for the achievement of African American students	it accountability related to stratetgic actions and support
12: Need for additional academic support for African American students to achieve mastery	si academic support for African American students to ach
ation s tris for the achievement of African American students hieve mastery	

Instant Issta Issta Issta Issta Isstant Mine With the second of tradents K of Teachers <	15-16 15-13 17-18 18-19 % of Teachers % of Teac	Use is in the intervention of the intervent	5 Year B	sseline Report	5 Year Baseline Report for the Racial/Ethnic Breakdown of Retention Rates	Ethnic Breakd	lown of Reten	tion Rates			
Beagetine K of Treaderine K of Treaderine K of Treaderine K of Treaderine Hiller Hiller Hiller Hiller Hiller Hiller Statue	Jest (III) Set (Treachern Ket (Treach	Kurter Kurterederen Kurteren <		15-16	16-17	17-28	18-19	19-20			
Withe Biolicity Income Animalian Animalian Animalian Animalian Animalian Animalian Animalian Sectorement Animalinterement Animalian Sectorement Animalian Sectorement Animalian	With Intensity The data was not tracked systematically prot Automic The data was not tracked systematically prot Automic Total mass Total mass not tracked systematically prot Automic Total mass not Automic Total mass not Automic Total mass not Automic Total mass Automic Total mass Autom	With Ingenic Figures Anno The data was not tracked systematicity prior taken for simon The data was not tracked systematicity prior for simon For simon For simon For simon For simon Meridian Anno For simon For simon For simon Meridian Social Anno For simon For simon Meridian S	Race/Eth	% of Teachers	% of Teachers	% of Teachers	% of Teachers	% of Teachers			
Intention The data was not tracked sytematically pole Twee relation The data was not tracked sytematically pole Twee relation The data was not tracked sytematically pole Present class The approval of the 2000-2011 Mol. Description State class of the 2000-2011 Mol. </td <td>Risonic The data was not tracked systematically plate The environ The data was not tracked systematically plate The environ The approval of the 2000-2013 AMs. Rest intere The approval of the 2000-2013 AMs. Rest interes The approval of the 2000-2013 AMs. Rest interes Substrate and the 2000-2013 AMs. Advance Substrate and the 2000-2013 AMs. Mile Solid Rest interes Solid Mile Solid Advance Solid Mile Solid</td> <td>Bitsteint This data was not tracked systematically prior Insient Minice This data was not tracked systematically prior Anian This approval of the 2000-2013 MAP. Rest interfect Interfect Rest interfect Interfect</td> <td>White</td> <td></td> <td></td> <td></td> <td></td> <td></td> <td></td> <td></td> <td></td>	Risonic The data was not tracked systematically plate The environ The data was not tracked systematically plate The environ The approval of the 2000-2013 AMs. Rest intere The approval of the 2000-2013 AMs. Rest interes The approval of the 2000-2013 AMs. Rest interes Substrate and the 2000-2013 AMs. Advance Substrate and the 2000-2013 AMs. Mile Solid Rest interes Solid Mile Solid Advance Solid Mile Solid	Bitsteint This data was not tracked systematically prior Insient Minice This data was not tracked systematically prior Anian This approval of the 2000-2013 MAP. Rest interfect Interfect	White								
Image The data was not tracked parentically plot Image It is approval of the 2000-2021 AMP. Image It is approval of the 2000-2021 AMP. Including It is approval of the 2000-2021 AMP. Image It is approval of the 2000-2021 AMP. <	The drat was not tracked systematically prot The drat was not tracked systematically prot The drat was The drat was not tracked systematically prot Pre-trainer To the approval of the 2000-0001 AM.0. Pre-trainer To the approval of the 2000-0001 AM.0. Pre-trainer Description Description Statement Descret Statement Stateme	Toget Meric The data was not tracked optermatically prior Toget Meric To the approval of the 2002-2031 AMP. Asian Toget signalization Processing Toget signalization Asian Toget signalization Asian Toget signalization Asian Standard Asian Standard Standard Asia	Hispanic								
Maintening Other approval of the 2000-2013 AMO- Autivitient Autivitient Other approval of the 2000-2013 AMO- Autivitient Autivitient Intervitient Autivitient Intervitient Autivitient Intervitient Autivitient Intervitient Autivitient Second	Minimedian An indian Re indian To the approval of the 2000-2011 AM0. Re indian Re indian In the approval of the 2000-2011 AM0. Re indian Re indian In the approval of the 2000-2011 AM0. Re indian Re indian In the approval of the 2000-2011 AM0. Re indian Re indian In the approval of the 2000-2011 Amountain the indian Re indian State and indian the indian In the indian 2020-211 Program Amean the indian State and indian the indian In the indian 2020-211 Program Amean the indian State and indian the indian In the indian 2020-211 Program Amean the indian State and indian the indian In the indian 2020-211 Program Amean the indian State and indian the indian In the indian 2020-211 Program Amean the indian State and indian the indian the indian the indian the indian the indian and indian and indian the indian and indian and indian and indian and indian and indindian and indian and indian and indian and indian and indina nd	Name To the approval of the 2020-2021 AMP. Reinding Reinding Reinding Sold Rei	Turn or More		This data was	not tracked systen	natically prior				
Am Indian Am Indian Der to Laboration Der to Laboration Der to Laboration Der to Laboration Der to Laboration Der to Laboration Der to Laboration Der to Laboration Der to Laboration Der to Laboration Der to Laboration Der to Laboration Der to Laboration Der to Laboration Der to Laboration Der to Laboration Der to Laboration Der to Laboration Der to Laboration Def to Laboration Def to Laboration Der to Laboration Def to Laboration Def to Laboration De to Laboration Def to Laboration Def to Laboration De to Laboration Def to Laboration Def to Laboration De to Laboration Def to Laboration Def to Laboration De to Laboration Def to Laboration Def to Laboration Det to Laboration Def to Laboration Def to Laboration Det to Laboration Def to Laboration Def to Laboration Det to Laboration Def to Laboration Def to Laboration Det to Laboration Def to Laboration Def to Laboration	Minite Intelline Minite Intelline<	Ministing Ministing <t< td=""><td>Asian</td><td></td><td>to the appr</td><td>oval of the 2020-2</td><td>021 AAAP.</td><td></td><td></td><td></td><td></td></t<>	Asian		to the appr	oval of the 2020-2	021 AAAP.				
Pic Lishner Interstein Inters	Dire Listonen Internet	Decisioner Decisioner InterNet InterNet I	Am Indian								
District fatel Interface District fatel Interface Exc/Notes Exc/Notes Exc/Notes Exc/Notes Exc/Notes Exc/Notes Exc/Notes Exc/Notes Exc/Notes Exc/Notes Exc/Notes Excent of Techer Attract Excentof Attrat Ex	District ford Initial Section	District feat Interfact feat District feat Exclored Exclored	Pac Islander								
unchannese Inclusion Inclusion Inclusion <td>Inclusione Inclusione Inclusione Inclusione Inclusione 2020-121 Progress Messure Data as of Inclusione Inclusione 2020-121 Inclusione Inclusione 2035 Inclusione Inclusione 2036 Inclusione Inclusione 2037 Inclusione Inclusione 2036 Inclusione</td> <td>Incommender Incommender Incommender Incommender Incommender Incommender 2020-21 Incommender 2020-21 Incommender Incommender Annuary 5, 2021. Incommender Incommender</td> <td>District Total</td> <td></td> <td></td> <td>A TANK</td> <td>Internal and</td> <td></td> <td></td> <td></td> <td></td>	Inclusione Inclusione Inclusione Inclusione Inclusione 2020-121 Progress Messure Data as of Inclusione Inclusione 2020-121 Inclusione Inclusione 2035 Inclusione Inclusione 2036 Inclusione Inclusione 2037 Inclusione Inclusione 2036 Inclusione	Incommender Incommender Incommender Incommender Incommender Incommender 2020-21 Incommender 2020-21 Incommender Incommender Annuary 5, 2021. Incommender Incommender	District Total			A TANK	Internal and				
explorate case constrained constrained <thcolstained< th=""> constrained <thconstrained< th=""> <thconstrained< th=""></thconstrained<></thconstrained<></thcolstained<>	Interpretente Interpretente 2020-21 Progress Measure Data as of <u>January 5, 2021</u> 2020-21 Progress Measure Data as of January 5, 2021. Anuary 100% Aniary 100%	Interpretine clash Interpretine clash 2020-21 Progress Meesure Data as of January 5, 2021 January 5, 2021 Montestrike Precent of reacher interlained List visa Workshins Precent of reacher interlained List visa Montestrike Sign Sign Sign Montestrike Sign Sign Montestrike Sign Montestrike Sign Sign Montestrike Sign Sign	Black/White Gap								
2020-121 Progress Measure Data as of January 5, 2021 Zuruary 5, 2021 Anuary 5, 2021 Average State Bata as of January 5, 2021 Average State Bata as of January 5, 2021 Average State Bata as of Techerer Relations (Stee Bat, 2, 2020 Average State Bata as of Techerer Relations (Stee Bat, 2, 2020 Average State Bata as of Techerer Relations (Stee Bat, 2, 2020 Average State Bata as of Techerer Relations (Stee Bat, 2, 2020 Average State Bata as of Techerer Relations (Stee Bat, 2, 2020 Average State Bata as of State Bata as of Techerer Bata as of State Bata and Bata as of State Bata and Bata Bata and Bata Bata as of State Bata and Bata Bata Bata Bata Bata Bata Bata Bat	2020-2.1 Progress Measure Data as of January 5, 2021 January 5, 2021 Mod Antionary Explanary Colspan="2">Mod Antionary Explanary Expl	2020-21 Progress Measure Date as of January 5, 2021 Anuary 5, 2021 January 5, 2021 Ww Action steap Procent of Teachers Relatined States Internated States Ray 1, 2020 Ww Action steap Procent of Teachers Relatined States Ray 1, 2020 Ww Action steap Procent of Teachers Relatined States Relatined States Ray 1, 2020 Ww Action state Procent States Ray 1, 2020 Work Ray 1, 2020 Procent States Ray 1, 2020 Monor Ray 1, 2020 Procent States Ray 1, 2020 Work Ray 1, 2020 Procent States Ray 1, 2020 Monor Ray 1, 2020 Procent States Ray 1, 2020 Monor Ray 1, 2020 Procent States Ray 1, 2020 Monor Ray 1, 2020 Procent States Ray 2, 2020 Procent States Ray 2, 2020 Procent States Ray 2, 2020 Monor Ray 1, 2020 Procent States Ray 2, 2020 Monor Ray 1, 2020 Procent States Ray 2, 2020 Monor Ray 1, 2020 Procent States Ray 2, 2020 Monor Ray 2, 2020 Procent States Ray 2, 2020 Monor Ray 2, 2020 Procent Ray 2, 2020 <	Hisp/White Gap								
Innumry 5, 2021 Annumry 5, 2030 Annumry 5, 2031	Annary 5, 2021 Annary 5, 2021 Workensities Percent of Teacher Feränd stere hay 1, 2000 Monte of Teacher Stand Stand Percent of Teacher Stand Stand Worken Stand Soft Teacher Stand Stand Soft Teacher Stand Stand Worken Stand Soft Teacher Stand Stand Soft Teacher Stand Stand Soft Teacher Stand Stand Minical Stand Stand Soft Stand Stand Soft Teacher Stand Soft Stand Soft Stand Soft Stand Soft Stand Soft Stand Soft Stand Soft Stand Soft Stand Soft Stand Soft Stand Soft Stand Soft Stand Soft Stand Soft Stand Soft Stand Soft	Anuary 5, 2021 Anuary 5, 2021 Mole reserved freeher tetained d.ds. dr. dy.d. 2006 Mole reserved freeher tetained d.ds. dr. gygs Hispanic Preserved freeher tetained generic Mole register gygs granic gygs granic Mole register gygs granic gygs granic Mole register gygs granic gygs granic Mole register gygs granic gygs granic Mole register gygs granic gygs granic gygs granic Mole register gygs granic gygs granic gygs granic gygs granic Mole register gys gys gys gys gys Mole register gys gys gys gys <thgys< th=""> Mole registered regoreredr</thgys<>	2020-21 Pr	ogress Measu	re Data as of						
Abs Ansine Marketing Precent of Teacher Retained 4.14.4.28 Stock May 4, 2030 Bacy(Th) % of Teacher Statistic Minite 95% Ansin 100% Pacifiant 100% Pacifiant 100% Pacifiant 95% Minitedian 100% Pacifiant 95% Minitedian 100% Pacifiant 95% Minitedian 100% Minitedian 100% Minitedian 100% Minitedian 13% Minitedian 14% Minitedian 14% Minitedian 14% Minitedian 15% Minitedian 14% Minitedian 14% Minitedian 14% Minitedian	WW Anterent For Creations Lates Present of Treations Lates 4.14.4.28 Since May 1, 2000 Accord Part Since 95% Mills 95%	WW Action free L11. L12 Precent of Teacher Itelained L13. L12 While % of Teacher Sine My 1, 2010 No While 95% Hispanic 95% Winita 95% Minita 95% Monita 92% Monita 92% An Indian 100% Monitain 100% Monitain 95% Monitain 92% Monitain 90% Monitain 95% Monitain		January 5, 202	21						
Answer Answer<	Account of transformer Account of transformer Recr(TRI % of Transformer Hispanitic 95% Hispanitic 95% Two or More 92% Two or More 92% Amindian 100% Amindian 13% Amindian 2% Amindian 2% <	Amendment Amendment <t< td=""><td>MAP Action Step</td><td>Percent of Ter</td><td>acher Retained</td><td></td><td></td><td></td><td></td><td></td><td></td></t<>	MAP Action Step	Percent of Ter	acher Retained						
Recyctan Not reacters Milte 95% Hisperit 95% Hisperit 95% Mindian 100% An indian 10% An indian 14% An indian 16% An	nacyter xor reacters Milite 95% Hispelic 95% Hispelic 95% Two or More 92% Animalie 100% Animalie 100% Animalie 100% Animalie 100% Animalie 100% Animalie 100% Animalie 20% Aninstructional staff mirror	macyter montreasment Hispanite 95% Hispanite 95% Hispanite 95% No or More 92% Amindian 100% Amindian 10% Amindian									
Write 95% Hispanic 95% Hispanic 95% Hispanic 95% Hispanic 95% Asian 100% An Indian 100% An Indian 100% Asian 100% Asian 100% Asian 100% Asian 20% Asian 21%	Wilte 90% Hispanic 95% Hispanic 95% Nispanic 95% Stain 100% An indian 2.4 An inding i	White 95% Hispanic 95% Hispanic 95% Two of Nore 95% Two of Nore 95% Amindian 100% Amindian 100% Pact Istander 95% Amindian 100% Pact Istander 95% Amindian 100% Pact Istander 95% Amindian 100% Amindian 100% Amindian 95% Amindian 95% Amindian 100% Amindian 95% Amindian 26% Amindian 26% Amindian 28% Amindian 28 Amindian 2	Race/Eth	N OF A	cachers						
Hispenic 95% Two or More 97% Two or More 97% Am indian 100% Am indian 10% Am indian 1.5% Amonterial for the theory and supports for the achievement of Arrican American students to achieve and the theory and the th	Hispenic 95% Black 97% Two or More 92% Two or More 92% Two or More 92% Am Indian 100% Am Indian 100% Per Islande 50% Per Islande -2% Britick -5% Gutrick -5% SuicyAmar Gap -1% Source: SDIRC Human Resources -1%	Hispenic 95% Black 97% Two or More 92% Two or More 92% Am Indian 100% Am Indian 2% Soft 2% Complexitient cape -3% Concet: SOIRC Human Resources -3% Source: SOIRC Human Resources -3% Sou	White	5	80						
Black 97% Two or More 92% Two or More 92% Am Indian 100% Am Indian 100% Pac Islander 50% District 24 District 25% District 25% District 24 District 25% District 25% District 25% District 24% District 25% District 25% District 25% District 25% District 24% District 25% District 25% Distendistrict 25	Black 97% Two or More 92% Two or More 92% Am Indian 100% Am Indian 50% Destrict 51% Meredian -1% Substrict -1% Source: 51% Aman Resources -1% Source: 1% Source: 51% Aman Resources Source: 51% Aman Resources Source: -1% Source: -1% Source: -1% Source: -1% Source: <td< td=""><td>Black 97% Two or More 92% Two or More 92% Am Indian 100% Am Indian 100% Pac Islander 50% Backing 23% District 50% Pac Islander 50% Backing 23% Lucymmic dag -13% Amined car -13% Suffer data -28 Maymine care -13% Suffer data -28 Maymine care -13% Suffer data -28 Maymine care -13% Suffer data -28 Mayment care -13% Suffer data -14% Suffer data</td><td>Hispanic</td><td>6</td><td>5%</td><td></td><td></td><td></td><td></td><td></td><td></td></td<>	Black 97% Two or More 92% Two or More 92% Am Indian 100% Am Indian 100% Pac Islander 50% Backing 23% District 50% Pac Islander 50% Backing 23% Lucymmic dag -13% Amined car -13% Suffer data -28 Maymine care -13% Suffer data -28 Maymine care -13% Suffer data -28 Maymine care -13% Suffer data -28 Mayment care -13% Suffer data -14% Suffer data	Hispanic	6	5%						
Two or More 92% An Inclian 100% An Inclian 100% Pac Islander 50% Pac Islander 2% Intercess -3% Intect on theres -3% <	Two or More 92% An indian 100% An indian 100% Pac islander 50% Marindian 100% Pac islander 50% Marindian 100% Pac islander 50% Marindian 50% Marindian 50% Marindian 51% Marindian 51% <t< td=""><td>Two or More 92% Am Indian 100% Am Indian 100% Pac Islander 50% Pac Islander 50% Murket dap 50% Murket dap -2% Murket dap -3% Murket dap -3%</td><td>Black</td><td>6</td><td>7%</td><td></td><td></td><td></td><td></td><td></td><td></td></t<>	Two or More 92% Am Indian 100% Am Indian 100% Pac Islander 50% Pac Islander 50% Murket dap 50% Murket dap -2% Murket dap -3%	Black	6	7%						
Acian 100% An Indian 100% Pac tslander 50% Pac tslander 96% Pac tslander 50% Pac tslander 96% District 96% Let/Winte Gas -3% Let of instructional staff mirroring the demographics of the student population Let of instructional staff mirroring the demographics of the student population Let of onstructional staff mirroring the demographics of the student population Let of or constructional staff mirroring the demographics of the student for students to achieve mastery	Asian 100% Am Indian 100% Pac Islander 50% Pac Islander 50% District 96% Source: 50% District 13% District 14% Distructis of the student population	Asian 100% Am indian 100% Pac islander 50% Pac islander 50% Pac islander 96% District 96% District 96% Mixely Winke Sap -2% KapyMine Sap -1% Surver: SDIRC Human Resources -1% Surver: SDIRC Human Resources -1% Surver Safer accountability related to strategically placed at low performing schools -1% 1: Need for consistent accountability related to strategic actions and supports for the achievement of African American students to achieve mastery -1 1: Need for additional academic support for African American students to achieve mastery -1	Two or More	6	2%						
Am Inclian 100% Pac Islander 50% Pac Islander 50% District 96% Let/Volue Gap -2% Let/Volue Gap -1% Amile Gap -1% Let/Volue Gap -1% Amile Gap -1% Let Concest Solid Luman Resources -1% Amile Gap -1% Let Concest Solid The Gam Resources -1% Let Consistent accountability related to strategic actions and supports for the achievement of African American students for the achievement of African American students to achieve mastery	Am Indian 100% Pac tslander 50% Pac tslander 50% Bitrict 56% Bitrict -1% Bitrit -1%	Am Indian 100% Pac Islander 50% Pac Islander 50% District 96% BustyNnike Gap -2% Kmy/Nnike Gap -1% Source: SDIRC Human Resources -1% Source: SDIRC Human Resources -1% Source: SDIRC Human Resources -1% Source is of instructional staff mirroring the demographics of the student population -1% Stign instructional staff mirroring the demographics of the schlevement of African American students -1% Ti See of on dictional academic support for African American students -1% Ti See of or additional academic support for African American students -1%	Asian	10	140						
Pact Islander 50% District 96% District 13% Instructional staff mirroring the demographics of the student population Instructional staff mirroring the demographics of the student of Mircen American students for the achievement of African American students 1. Need for consistent accountability related to strategic actions and supports for the achievement of African American students 1. Need for additional academic support for African American students to achieve mastery	Pact Islander 50% District 96% District 96% MacyNink Gap -2% MacyNink Gap -1% Source: 50 IR Luman Resources Source: 50 IR Luman Resources Ist volume Gap -1% Barriers Addressed -1% It is himpact teachers are not strategically placed at low performing schools	Pac Islander 50% District 96% District 96% Ister American -2% Source: SDIRC Human Resources -1% Source: SDIRC Human Resources -1% Source: SDIRC Human Resources -1% Istribute addressed -1% 3: High Impact Leachers are not strategically placed at low performing schools - 11: Need for consistent accountability related to strategic actions and supports for the achievement of African American students to achieve mastery -	Am Indian	10	0%						
District 96% Included Stap -2% Included Stap -3% Included Stap -1% Included Staff mirroring the demographics of the student population -1% Included Staff mirroring the demographics of the student population -1 1: Lack of instructional staff mirroring the demographics of the student population -1 1: Need for consistent accountability related to strategic actions and supports for the achievement of African American students -1 1: Need for additional academic support for African American students -1	District 96% Bits of Mathematics -2% Analy Minime Gap -2% Source: -1% Source: 50 IRC Human Resources Barriers Addressed 1. Lack of Instructional staff mirroring the demographics of the student population 3. High impact teachers are not strategically placed at low performing schools 11. Need for consistent accountability related to strategic actions and supports for the achievement of African American students 12. Need for additional academic support for African American students	District 96% Resc/White Gap -2% King/White Gap -3% King/White Gap -1% Source: SDIRC Human Resources -1% Source is the off of instructional staff mirroring the demographics of the student population	Pac Islander	S	0%						
uct/White Kip -2% my/White Kip -1% my/White Kip -1% ource: SDIRC Human Resources -1% artifers Addressed -1% :: Lack of instructional staff mirroring the demographics of the student population - :: High impact teachers are not strategically placed at low performing schools - 1: Need for consistent accountability related to strategic actions and supports for the achievement of African American students - 2: Need for additional academic support for African American students to achieve mastery -	Initial Market Gap -2% Analynmine Gap -1% Source: 50/RC Human Resources Barriers Addressed -1% 1.1 Lack of instructional staff mirroring the demographics of the student population	State -2% Marce Gap -1% Source: SDIRC Human Resources -1% Strips import teachers are not strategically placed at low performing schools - 11. Need for consistent accountability related to strategic actions and supports for the achievement of African American students - 12. Need for additional academic support for African American students -	District	16	6%						
	-15 -15 Source: SDIRC Human Resources -15 Source: SDIRC Human Resources -15 Source: SDIRC Human Resources -15 Barriers Addressed	Mag/MMMe Gap -1% Source: SDIRC Human Resources -1% Barriers Addressed	Black/White Gap	2	2%						
ource: SDIRC Human Resources arriers Addressed :: Lack of instructional staff mirroring the demographics of the student population :: High impact teachers are not strategically placed at low performing schools 1: Need for consistent accountability related to strategic actions and supports for the achievement of African American students 2: Need for additional academic support for African American students	Source: SDIRC Human Resources Barriers Addressed 1: Lack of instructional staff mirroring the demographics of the student population 3: High impact teachers are not strategically placed at low performing schools 11: Need for consistent accountability related to strategic actions and supports for the achievement of African American students 12: Need for additional academic support for African American students to achieve mastery	Source: SDIRC Human Resources Barriers Addressed 1: Lack of instructional staff mirroring the demographics of the student population 3: High impact teachers are not strategically placed at low performing schools 11: Need for consistent accountability related to strategic actions and supports for the achievement of African American students 12: Need for additional academic support for African American students to achieve mastery	Hisp/White Gap	2	1%						
arriers Addressed . Lack of instructional staff mirroring the demographics of the student population .: High impact teachers are not strategically placed at low performing schools 11. Need for consistent accountability related to strategic actions and supports for the achievement of African American students 2. Need for additional academic support for African American students to achieve mastery	Barriers Addressed 3: High impact teachers are not strategically placed at low performing schools 11: Need for consistent accountability related to strategic actions and supports for the achievement of African American students 12: Need for additional academic support for American students to achieve mastery	Barriers Addreaxed 3: Lack of instructional staff mirroring the demographics of the student population 3: High impact teachers are not strategically placed at low performing schools 11: Need for consistent accountability related to stratetgic actions and supports for the achievement of African American students 12: Need for additional academic support for African American students to achieve mastery	Source: SDIRC+	iuman Resources							
. Lack of instructional staff mirroring the demographics of the student population C High impact teachers are not strategically placed at low performing schools 11. Need for consistent accountability related to stratetic actions and supports for the achievement of African American students 22. Need for additional academic support for African American students to achieve mastery	 Lack of instructional staff mirroring the demographics of the student population High impact teachers are not strategically placed at low performing schools Need for consistent accountability related to strategic actions and supports for the achievement of African American students Need for additional academic support for African American students to achieve mastery 	 Lack of instructional staff mirroring the demographics of the student population High impact teachers are not strategically placed at low performing schools Need for consistent accountability related to strategic actions and supports for the achievement of African American students Need for additional academic support for African American students to achieve mastery 	Barriers Address	8							
: High impact teachers are not strategically placed at low performing schools 1: Need for consistent accountability related to stratetic actions and supports for the achievement of African American students 2: Need for additional academic support for African American students to achieve mastery	3: High impact teachers are not strategically placed at low performing schools 11: Need for consistent accountability related to stratetgic actions and supports for the achievement of African American students 12: Need for additional academic support for African American students to achieve mastery	 High impact teachers are not strategically placed at low performing schools Need for consistent accountability related to strategic actions and supports for the achievement of African American students Need for additional academic support for African American students to achieve mastery 	1: Lack of instruc	ctional staff mirror	ing the demographic	s of the student po	pulation				
 Need for consistent accountability related to stratetic actions and supports for the achievement of African American students Need for additional academic support for African American students to achieve mastery 	11: Need for consistent accountability related to stratetgic actions and supports for the achievement of African American students 12: Need for additional academic support for African American students to achieve mastery	11: Need for consistent accountability related to stratetgic actions and supports for the achievement of African American students 12: Need for additional academic support for African American students to achieve mastery	3: High Impact te	achers are not stra	stegically placed at I	ow performing sch	ools				
Need for additional academic support for African American students to achieve mastery	12: Need for additional academic support for African American students to achieve mastery	12: Need for additional academic support for African American students to achieve mastery	11: Need for con	sistent accountabil	lity related to stratet	gic actions and sur	pports for the achie	wement of African A	merican students		
			12: Need for add	itional academic su	upport for African Ar	nerican students to	o achieve mastery				

15-19 15-20 15-20 6 of 101 5 of Applicants Moplicants Not 101 66% 60 13 12 8% 7 7 12 8% 7 1 1 1% 1 1 1 1% 1 1 1 1% 1 1 1 1% 1 1 1 1% 1 1 1 1% 1 1 1 1% 1 1 1 1% 1 1 1 1% 1 1 1 1% 1 1 1 1% 1% 1 1 1% 1% 1 1 1% 1% 1 1 1% 1% 1 1 1% 1% 1 1 1% 1% 1	15-16 16-13 <th< th=""><th></th><th></th><th></th><th>5 Year Basel</th><th>Baseline Report for the Racial/Ethnic Breakdown of New Hires</th><th>the Racial/Eth</th><th>inic Breakdow</th><th>in of New Hire</th><th></th><th></th><th></th></th<>				5 Year Basel	Baseline Report for the Racial/Ethnic Breakdown of New Hires	the Racial/Eth	inic Breakdow	in of New Hire			
R off Applicants % of Applicants M off Applicants 101 66% 60 60 5 3% 13 60 12 8% 7 7 12 8% 7 7 12 13% 13% 1 1 13% 1 1 1 13% 1 1 1 13% 1 1 1 13% 1 1 1 13% 1 1 1 13% 1 1 1 13% 13% 1 1 13% 13% 1 1 13% 14% 1 1 53% Black/White Gap 82 Hisp/White Gap 623% Hisp/White Gap 1	R of Applicants % of Applicants M of 65% % of 65% % of 60 Not 60 101 56% 56% 50 13 12 8% 7 7 1 12 1% 1% 1 1 12 1% 1% 1 1 13 1% 1% 1 1 14 58% Black/White Gap 52% Black/White Gap		1	5-16	16-	17	17-	18	1	119	19	20
101 66% 60 5 3% 13 12 8% 7 1 1% 1 1 1% 1 1 1% 1 1 1% 1 1 1% 1 1 1% 1 1 1% 1 1 1% 1 1 1% 1 1 1% 1 1 1% 1 1 1% 1 1 1% 1 1 1% 1 1 1% 1 1 1% 1 1 1% 1 1 1% 1% 1 1% 1% 1 1% 1% 1 1% 1% 1 1% 1% 1 1% 1% 1	101 66% 60 5 3% 13 12 8% 7 1 1% 1% 1 1% 1% 1 1% 1% 1	Race/Eth	# of Applicants	% of Applicants	a of Applicants	% of Applicants	a of Applicants	% of Applicants	a of Applicants	% of Applicants	a of Applicants	% of Applicants
5 3% 13 12 8% 7 1 1% 1 1 1% 1 1 1% 1 1 1% 1 1 1% 1 1 5% 8% 1 5% 8% 1 5% 8% 1 5% 8% 1 5% 8% 1 5% 1%	5 3% 13 3 12 8% 7 7 7 1 1% 1% 1 1 1 1% 1% 1 1 1 1% 1% 1 1 1 1% 1% 1 1 1 5% 1% 1 1 1 5% 1% 1 1 1 5% 1% 1 1 1 5% 1% 1 1 1 5% 1% 1 1	White	76	81%	109	86%	113	82%	101	66%	60	73%
12 8% 7 1 1% 1 1 1% 1 1 1% 1 1 5% 1 Black/White Gap 5% Black/White Gap Hisp/White Gap 62% Hisp/White Gap	12 8% 7 1 1% 1 1 1% 1 1 1% 1 1 1% 1 1 1% 1 1 5% Black/White Gap Hisp/White Gap 5.3% Hisp/White Gap	Hispanic	9	6%	1	1%	5	4%	5	3%	13	16%
1 1% 1 1 1% 1 1 1% 1 1 1 1	1 1% 1 1 1% 1 1 1 1% 1 1 1 1 1 1 1 1 1 1 1 1 1 1 1 1 1	Black	11	12%	14	11%	13	9%6	12	8%	7	346
1 1% 1 1 1% 1 1 1 1 1 1 1 Black/White Gap 58% Black/White Gap Hisp/White Gap 62% Hisp/White Gap	1 1% 1 1 1% 1 1 1 1	Two or More										
ISANTATION ISANTATION ISANTATION ISANTATION Black/WMhite Gap 58% Black/WMhite Gap ISANTATION Hisp/White Gap 62% Hisp/White Gap ISANTATION	Istack/White Gap Istack/White Gap Istack/White Gap 53% Black/White Gap 53% Black/White Gap Istack/White Gap Istack/White Gap Istack/White Gap Istack/	Asian			2	2%	1	396	1	1%	1	1%
ISA Black/White Gap Seis Black/White Gap Filip/White Gap 62% Hisp/White Gap	Islack/White Gap 53% Black/White Gap 82 Hisp/White Gap 53% Black/White Gap 82	Am Indian	1	1%	1	1%	2	1%			1	1%
ISA ISA Black/White Gap 58% Black/White Gap Hisp/White Gap 6.2% Hisp/White Gap	Ising/White Gap 55% Bluck/White Gap Hisp/White Gap 53% Hisp/White Gap	ac islander				147.9						
Black/White Gap 58% Hisp/White Gap 62%	Biuck/White Gap 55% Biuck/White Gap Hisp/White Gap 52% Hisp/White Gap	Nistrict Total		94	12	- u	1 1	37		154		
Hisp/White Gap 62%	Hisp/White Gap 62% Hisp/White Gap		Black/White Ga		black/White Gap	75%	Black/White Gap	73%	Black/White Gap		Black/White Gap	65%
2020-21 Progress Messure Data as of January 5, 2021 WMXnim Miniotan Miniotan Alian Jis Miniotan Sintervieweith Miniotan Sintervieweith Miniotan Sintervieweith Miniotan Sintervieweith Miniotan Sintervieweith </td <td>2020-2.1 Progress Messure Data as of January 5, 2021 WXXrisi WXXrisi MXristi A. WXXrisi Mitsi A. WXXrisi Mitsi A. MXXrisi Mitsi A. MXXrisi Mitsi A. MX resure Data as of January 5, 2021 MX resure Data as of January 5, 2021 MX resure Data as of January 5, 2021 MX resures and Present of 2000-21 Applicants Mitsi A. Gent Applicants Applicant</td> <td></td> <td>Hisp/White Ga</td> <td></td> <td>Hisp/White Gap</td> <td>85%</td> <td>Hisp/White Gap</td> <td>79%</td> <td>Hisp/White Gap</td> <td></td> <td>Hisp/White Gap</td> <td>57%</td>	2020-2.1 Progress Messure Data as of January 5, 2021 WXXrisi WXXrisi MXristi A. WXXrisi Mitsi A. WXXrisi Mitsi A. MXXrisi Mitsi A. MXXrisi Mitsi A. MX resure Data as of January 5, 2021 MX resure Data as of January 5, 2021 MX resure Data as of January 5, 2021 MX resures and Present of 2000-21 Applicants Mitsi A. Gent Applicants Applicant		Hisp/White Ga		Hisp/White Gap	85%	Hisp/White Gap	79%	Hisp/White Gap		Hisp/White Gap	57%
State asse Section to the section of Applicants Sec Applicants	Statats Statats Rec/Eh of Appficants % of Applicants Nink 29 18% Hispanic 12 18% Hispanic 13 14% On Note 1 14% Note 1 14% Note 1 14% Note 1 14% An Indian 97 67% An Indian 97 67% An Indian 97 63% An Indian 97 63% An Indian 97 63% An Indian 63% 63% Anter Addresed 15% 15%	WAP Action tep: 4.3, 4.4,		Count and Percent of								
Intercritity at on Appricants and Appricants While 79 81% Hispanit 12 23% Hispanit 13 54% No Indian 1 15% Acian 5% 5% Anitor for and stated at low performing schools 6% Intercritices 5% 5% Intercritices 5% 5% Intercritices 6% 6% Intercritices 5% 5% Interendint contracting the demographits of the student poo	Intercrition a of Applications a of Applications While 79 8154 Historic 13 8154 Historic 13 8154 Bileck 14 158 Horizonic 13 158 No rindian 1 158 No rindian 1 158 No rindian 1 158 Asian 9 158 Asian 67% 67% Estimation 63% 63% Anisotronic staff 63% 63% Activity related 63% 63% Activity related at low performing schools 168 168 Activity related to strategic actions and supports for the achievement of African American students achievement of	3,4.14,4.15										
write 73 0.478 Ilspanic 12 12% Ilspanic 13 13% In Indian 1 13% An Indian 1 15% An Indian 1 15% An Indian 1 15% An Indian 1 15% An Indian 1 57% Anti-Antiser 6.7% 6.7% Interval Resources 6.9% 6.7% Interval Resources 15% 15% Anteractional staff mirroring the demographics of the student population 16% instructional staff mirroring the demographics of the student population Atied in most tracteristic actions and supports for the achievement of African American students 16% instructional staff	Human 23 0.13 Hispanic 13 13 Hispanic 13 13 Hispanic 13 13 Ho or Mark 1 13 Ho or Mark 1 13 An Indian 1 13	Make/ CUI	2 5 *	ppmanus	HO ID R	proditio						
Black 14 14% Ann Indian 1 15% Ann Indian 1 15% Ann Indian 1 15% Ann Indian 1 15% Ann Indian 9 57% Ann Indian 97 67% Stander 55% 55% Interview 69% 55% Interview 69% 69% Interview 66% 69% Interview 66% 69% Interview 66% 66% Interview </td <td>Black 14 14% Action 1 15% Action 67% 67% Interval 63% 63% Action 63% 64% Action 63% 64% Action 64% 64% Action 64% 64% Action 64% 64%</td> <td>Histoanic</td> <td></td> <td>10</td> <td>10</td> <td></td> <td></td> <td></td> <td></td> <td></td> <td></td> <td></td>	Black 14 14% Action 1 15% Action 67% 67% Interval 63% 63% Action 63% 64% Action 63% 64% Action 64% 64% Action 64% 64% Action 64% 64%	Histoanic		10	10							
No or More 1 1% Asian 1 1% An Indian 9 67% Asistic Total 9 67% Attriangle 67% 67% Attriangle 67% 63% Attriangle 63% 63% Attriangle 64% 64% Attriangle	No or More 1 1% Acian 1 1% Arian 1% 1% Arian 1 1% Arian 67% 65% Inter Addresset 65% 65% Arcticiting the demographics of the student population 1 1 Articitional staff mirroring the demographics of the student population 1 1 Articitional staff mirroring the demographics of the student population 1 1 Articitional staff mirroring the demographics of the student population 1 1 Articitional staff mirroring the demographics of the student schools 1 1 Area for consistent accountability related to strategic actions and supports for the achievement of African American students 1 Area for additional academic support for African American students 1 1	Black		14	14	*						
Asian Asian Am Indian 1 Amount 67% Intervalue 63% Intervalue 64% Intervalue 64% Intervalue 64% Intervalue <t< td=""><td>Asian Asian Am Indian 1 156 Am Indian 1 156 Am Indian 97 156 Astict Total 97 57% Introversion 67% 69% Introversion 69% 69% Introversion 69% 69% Inters Addressed 69% 69% Introversion 69% 69% Interstances 69% 69% Interstance 60% 69% Interstances 60% 69% Interstances 60% 69% Interstances 60% 69% Interstances 60% 60% Interstances 60% 60% Interstances 60% 60% Interstance 60% 60% Interstance 60% 60% Interstance 60% 60% Interstances 60% 60% Interstance 60% 60% Inted for additional scafemic support for</td><td>wo or More</td><td></td><td>1</td><td>1</td><td>*</td><td></td><td></td><td></td><td></td><td></td><td></td></t<>	Asian Asian Am Indian 1 156 Am Indian 1 156 Am Indian 97 156 Astict Total 97 57% Introversion 67% 69% Introversion 69% 69% Introversion 69% 69% Inters Addressed 69% 69% Introversion 69% 69% Interstances 69% 69% Interstance 60% 69% Interstances 60% 69% Interstances 60% 69% Interstances 60% 69% Interstances 60% 60% Interstances 60% 60% Interstances 60% 60% Interstance 60% 60% Interstance 60% 60% Interstance 60% 60% Interstances 60% 60% Interstance 60% 60% Inted for additional scafemic support for	wo or More		1	1	*						
Am Indian 1 156 ac Islander 1 156 ac Islander 1 156 bistrict Total 97 156 bistrict Total Bise/White Gap 67% bistrict Total Bise/White Gap 67% bistrict Total Bise/White Gap 67% bistrict SDRIC Human Resources 69% 69% rifer Addressed 1 1 ct Instructional staff mirroring the demographics of the student population 1 High Impact teachers are not strategically placed at low performing schools 1 Need for consistent accountability related to strategic actions and supports for the achievement of African American students	Am Indian 1 15 Am Indian 1 15 as Islander 1 15 Istrict Total 97 15 Istrict Total 1 57% Istrict Total 57% 59% Intervieweday 63% 63% Intervieweday 64% 64% Intervieweday 64% 64%	Asian										
ac Islander <u>1</u> 156 bitrict Total <u>1</u> 97 156 hitrict Total <u>Black/White Gap</u> 67% 67% 63% <u>Hits/White Gap</u> 69% urce: SDRIC Human Resources rice: SDRIC Human Resources rice Addressed Lack of Instructional staff mirroring the demographics of the student population Lack of Instructional staff mirroring the demographics of the student population High Impact teachers are not strategic ally placed at low performing schools . Need for consistent accountability related to strategic actions and supports for the achievement of African American students	ac Islander <u>1 1%</u> istrict Total <u>8tect/Minut Gap</u> 67% istrict Total <u>8tect/Minut Gap</u> 67% ince: SDRIC Human Resources urce: SDRIC Human Resources Inter Addressed trifers Addressed trifers Addressed trifer Addressed is to be a low performing schools is need for consistent accountability related to strategic actions and supports for the achievement of African American students is need for additional academic support for African American students is need for additional academic support for African American students is need for additional academic support for African American students to achieve mastery	Am Indian										
Strict Total 97 97 Strict Total Black/White Gap 67% Inter Madressed 63% 63% urce: SDRIC Human Resources 63% 63% Intervalues of Instructional staff mirroring the demographics of the student population 1 1 High Impact teachers are not strategically placed at low performing schools 1 1 1	Strict Total 97 97 istrict Total Black/Winne Gap 67% Iters/Winne Gap 67% 69% Urce: SDRIC Human Resources 69% 69% Inter Addressed 1 69% Lack of Instructional staff mirroring the demographics of the student population 1 1 Lack of Instructional staff mirroring the demographics of the student population 1 1 High Impact teachers are not strategic actions and supports for the achievement of African American students to achieve mastery 1 1 Inded for additional academic support for African American students to achieve mastery 1 1 1	ac Islander		1	16	8						
Black/White Gap 67% Black/White Gap 67% Hisp/Mine Gap 63% Interview 64% <	Black/White Gap 67% Hisy/White Gap 69% Urce: SDRIC Human Resources 69% Inters Addressed 69% Lack of Instructional staff mirroring the demographics of the student population 1 Lack of Instructional staff mirroring the demographics of the student population 1 High Impact teachers are not strategic actions and supports for the achievement of African American students American students Need for additional academic support for African American students American students 1	listrict Total		9								
Hisy/white Gap 69%. urce: SDRIC Human Resources criters Addressed . Lack of Instructional staff mirroring the demographics of the student population . High Impact teachers are not strategically placed at low performing schools . Consistent accountability related to strategic actions and supports for the achievement of African American students .	Hisp/White Gap 69% urce: SDRIC Human Resources 69% urriers Addressed 1 Lack of Instructional staff mirroring the demographics of the student population 1 Lack of Instructional staff mirroring the demographics of the student population 1 High Impact teachers are not strategically placed at low performing schools 1 Insect for consistent accountability related to strategic actions and supports for the achievement of African American students 1 Insect for additional academic support for African American students 1 1		Black/	White Gap	67							
urce: SDRIC Human Resources rriers Addressed Lack of instructional staff mirroring the demographics of the student population High impact teachers are not strategically placed at low performing schools Leved for consistent accountability related to strategic actions and supports for the achievement of African American students	urce: SDRIC Human Resources urriers Addressed Lack of instructional staff mirroring the demographics of the student population High impact teachers are not strategically placed at low performing schools Listed for consistent accountability related to strategic actions and supports for the achievement of African American students Red for additional academic support for African American students to achieve mastery		Masih	White Gap	69	194						
triers Addressed Lack of instructional staff mirroring the demographics of the student population High impact teachers are not strategically placed at low performing schools L: Need for consistent accountability related to stratetgic actions and supports for the achievement of African American students	trifers Addressed Lack of instructional staff mirroring the demographics of the student population High impact teachers are not strategically placed at low performing schools Li Need for consistent accountability related to strategic actions and supports for the achievement of African American students See for additional academic support for African American students to achieve mastery	ource: SDRIC	Human Resource:	s								
Lack of instructional staff mirroring the demographics of the student population High impact teachers are not strategically placed at low performing schools : Need for consistent accountability related to stratetgic actions and supports for the achievement of African American students	Lack of instructional staff mirroring the demographics of the student population High impact teachers are not strategically placed at low performing schools I: Need for consistent accountability related to strategic actions and supports for the achievement of African American students I: Need for additional academic support for African American students to achieve mastery	rriers Addre	ssed									
High Impact teachers are not strategically placed at low performing schools I: Need for consistent accountability related to stratetgic actions and supports for the achievement of African American students	High impact teachers are not strategically placed at low performing schools : Need for consistent accountability related to stratetgic actions and supports for the achievement of African American students :: Need for additional academic support for African American students to achieve mastery	Lack of instr	uctional staff mirri	oring the demographi	ics of the student po	opulation						
c: Need for consistent accountability related to stratetic actions and supports for the achievement of African American students	1. Need for consistent accountability related to stratetisc actions and supports for the achievement of African American students 2. Need for additional academic support for African American students to achieve mastery	High Impact	teachers are not st	trategically placed at	low performing sci	hools						
	:: Need for additional academic support for African American students to achieve mastery	L: Need for co	insistent accountal	bility related to strate	etgic actions and su	upports for the achi	evement of African	American students				
:: Need for additional academic support for African American students to achieve mastery	Particle	: Need for ad	ditional academic	support for African	American students !	to achieve mastery						

Image: Second	x7 x of interviewers ematically prior to dudes May throug 0% 0%	and	s of Interviewers	11	12.10	19-20	02
# of Interviewers Int	% of interviewers ematically prior to cludes May throug	5	% of Interviewers			Contraction of the local division of the loc	
	ematically prior to cludes May throug	April 2019. h June 2019.	1.0	# of Interviewers	% of Interviewers	# of Interviewers	% of Interviewers
	ematically prior to cludes May throug	April 2019. h June 2019.		23	\$61	269	19%
	ematically prior to cludes May throug	April 2019. h June 2019.				10	3%
	dudes May throug 0% 0%	h June 2019.		9	21%	59	17%
	%0 %0						
kn indian sc Islander	š š						
	% %					12100	
District Total	*6				29	340	0
Black/White Gap 0% Black/White Gap	0%	Black/White Gap	16	Black/White Gap	N65 0	Black/White Gap	62%
ap 0% Hisp/Wh	and and	Hisp/White Gap	940	Hisp/White Gap	19%	Hisp/White Gap	76%
2020-21 Progress Measure Data as of January 5, 2021	, 2021						
AAAP Action Count and Percent of 2020-21 Interviewers Steps 4.35							
Race/Eth # of Interviewers % of Interviewers	viewers						
White 60 66%	*						
Hispanic 8 9%	8						
Black 22 24%	8						
Two ar More							
Am indian 1 1%							
Pac Islander District Total							
Black/White Gap 42%	*						
Hisp/White Gap 57%	×						
Source: SDIRC Human Resources							
Barriers Addressed							
1: Lack of instructional staff mirroring the demographics of the student population	opulation						
3: High Impact teachers are not strategically placed at low performing schools	noois						
11. Need for consistent accountability related to strategic actions and supports for the achievement of African American students	pports for the achi	evement of African A	Umerican students				
12: Need for additional academic support for African American students to achieve mastery	to achieve mastery						

Image:	Isolation Isolation <t< th=""><th></th><th></th><th></th><th>5 Year Baseline</th><th>Report for t</th><th>le Racial/Ethn</th><th>ic Breakdown</th><th>aseline Report for the Racial/Ethnic Breakdown of Interviewees</th><th></th><th></th><th></th></t<>				5 Year Baseline	Report for t	le Racial/Ethn	ic Breakdown	aseline Report for the Racial/Ethnic Breakdown of Interviewees			
Interviewees and Interv	Inductivation Sol Interviewees Sol Interviewees Sol Interviewees April 2019. 35 83% April 2019. 3 7% April 2019. 3 7% Interviewees 0% Interviewees Interviewees 0% Interviewees Interviewees 0% Xisp/White Gap 0% 0% Xisp/White Gap 0% African American students		15	-16	16-1	1	17	18	18	61	19:	20
35 85% 461 0 kally prior to April 2013. 3 7% 66 3 s May through June 2013. 3 7% 66 2 2 ok itstythrough June 2013. 3 7% 10% 33 56 ok itstythrough June 2013. 0% tube/VMinte Gaip 7% 10% 2 2 ok itstythrough June 2013. 0% tube/VMinte Gaip 7% tube/VMinte Gaip 2 56 tube/VMinte Gaip 2 56 tube/VMinte Gaip 2 56 tube/VMinte Gaip 56 tube/VMinte Gaip 2 56 tube/VMinte Gaip tube/VMinte Ga	35 85% 461 4 April 2013. 3 7% 66 1 April 2013. 3 7% 66 1 1 April 2013. 3 7% 66 1 1 1 April 2013. 3 7% 7% 66 1	Race/Eth	a of interviewees	% of interviewees	# of interviewees	6 of Interviewees	8 of Interviewees	% of Interviewees	# of Interviewees	% of Interviewees	-	% of Interviewer
Item Internet Item Int	April 2013.	White							35	83%	461	82%
Item Is builty prior to April 2019. 3 7% 66 1 Is May through june 2019. Image: Small state 2019.	April 2013. 3 7% 66 1 In unic 2013. 1 1 2 1 2 1 In unic 2013. 1 1 2 1 2 1 2 1 1 1 2 1	Hispanic							4	10%	33	6%
s May through June 2019. 2 Navi through June 2019. 2 OK Riscy White Gaap OK Riscy White Gaap 24% Hiss // White Gaap OK Riscy White Gaap 74% Hiss // White Gaap C1 tet te	Induce 2013. 2 Induct 2013. 2 Induct 2013. 2 Induct 2013 2	Black	_	This data w	ias not tracked octe	matically orige to	PTUS INV		m	14	66	12%
Columnary manogeneration 2 2 2 OK Illeck/White Gaap OK Illeck/White Gaap 26/s Static/White Gaap 56/s 56/s Static/White Gaap 56/s	Induce co.o. 2 2 Itack/White Case 0% stack/White Case 2% stack/White Case Itack/White Case 0% stack/White Case 2% stack/White Case 5% Itack/White Case 0% stack/White Case 7% stack/White Case 5% Itack/White Case 0% stack/White Case 7% stack/White Case 5%	o or More		Therefore 2	018-19 data poly inc	linder May through	A line 2019					
OK Itele/White Gap OK Itele/White Gap S64 OK Itele/White Gap OK Itele/White Gap 76% Itele/White Gap OK Itele/White Gap OK Itele/White Gap 76% Itele/White Gap OK Itele/White Gap OK Itele/White Gap 76% Itele/White Gap 21 OK Itele/White Gap 74% Itele/White Gap	Image: Normalized and Normalized a	Asian	_		THE ARM PISO CT.OTO	Sound your canon	CTOP SUINT I				2	20%
OK Itack/White Gap OK A2 S64 OK Itack/White Gap OK Itack/White Gap 76% Itack/White Gap 21 76% Itack/White Gap 76% Itack/White Gap 76%	Iterativity A2 A2 S64 Iterativity 0% Iterativity 76% Iterativity S64 Iterativity 0% Iterativity 75% Iterativity S64	m Indian									2	15
0% Ituck/White Gap 0% Ituck/White Gap 76% Bituck/White Gap 0% Itels/White Gap 0% Nisp/White Gap 74% Itels/White Gap 21 74% Nisp/White Gap 74% Itels/White Gap 21 74% Nisp/White Gap 74% Itels/White Gap 21 74% Nisp/White Gap 74% 21 74% Itels/White Gap	Biology Write Gap OS Biology Write Gap 76% Biology Mrite Gap rifesy/Write Gap OS Hesy/Write Gap 74% Hesy/Write Gap	trict Total								2	56	
0% filse/White tap 0% Nise/White tap 74% Hise/White tap 21	Ifsay/White Gap 0% Nigy/White Gap 74% Hisp/White Gap		Black/White Gap			*6	Black/White Gap	*	Mark/White Gap	L	Black/White Gap	
2020-21 Progress Measure Data as of January 5, 2021 2020-21 Interviewers Arking Arkin Arking Arkin Arking Arking Arking Arking Arking Arking	2020-21 Progress Measure Data as of January 5, 2021 2020-21 Interviewers Measure Data as of January 5, 2021 Measure Data as of January 5, 2021 Advisor of 2020-21 Interviewers Measure Data as of January 5, 2021 Measure Data as of January 5, 2021 Measure Data as of January 5, 2021 Advisor of Advisor of 2020-21 Interviewers Measure Data as of Advisor of 2020-21 Interviewers Measure Data as of Advisor of 2020-21 Interviewers Minite of 2020-21 Interviewers Measure Data as of Advisor of 2020-21 Interviewers Measure Data as of Advisor of 2020-21 Interviewers Measure Data as of Advisor of 2020-21 Interviewers Ad		Hisp/White Gap			9%	Hisp/White Gap	56	Hisp/White Gap		Hisp/White Gap	76%
Whitem Count and Percent of 2020-21 Interviewees 64.4.4.1. Count and Percent of 2020-21 Interviewees 64.4.4.1. a of Interviewees 64.4.4.1. a of Interviewees 64.4.4.1. a of Interviewees 64.4.1. a of Interviewees 64.4.1. a of Interviewees 64.1.1. 333 65.1.1.1.1. 168.1.1.1.1.1.1.1.1.1.1.1.1.1.1.1.1.1.1.	Whitem Count and Percent of 2000-21 Interviewces Att AL Count and Percent of 2000-21 Interviewces Att AL Count and Percent of 2000-21 Interviewces Att AL Billion Att AL 333 Spanic 379 Spanic 379 Spanic 379 Spanic 370 Spanic 370 <t< th=""><th>202</th><th>0-21 Progress</th><th>Measure Data</th><th>as of January 5</th><th>2021</th><th></th><th></th><th></th><th></th><th></th><th></th></t<>	202	0-21 Progress	Measure Data	as of January 5	2021						
Inclusion Sol Interviewees Sol Interviewees Mile 333 74% Isanic 333 74% Isanic 333 74% Isanic 37 8% Isanic 16% 16% Indian 2 0% Islander 1 0% Istander 0% 5% Interviewees 5% 16% Istander 3 5% Interviewee 5% 5% Interviewees 5% 5% Interviewee 66% 66% Interviewees 56% 66% Interviewees 56% 66% Interviewees 66% 66% Interviewees 66% 66%	Intervieweet % of Interviewees Mile 33 74% Spanic 33 74% Spanic 33 74% Spanic 33 10% Spanic 33 10% Spanic 33 10% Spanic 35 10% Interviewees 0% 10% Intervieweet 0% 10% Islander 1 0% Islander 1 0% Islander 1 0% Islander 5% 6% Ket Total 451 66% Stat Total 5% 66% Ket Total 5% 66% Ket Total 66% 66% Ket Total 5% 66%	AP Action pr4.2, 4.3, 1,4.8, 4.9, 10, 4.11	8	unt and Percent of	2020-21 Interviewed							
Milte 333 74% spanic 37 8% or More 72 16% or More 0 1% or More 0% 0% islander 1% 0% islander 0% 0% islander 3% 1% islander 5% 1% islander 5% 5% istrictional staff 5% 5%	Milte 333 74% spanic 37 8% or More 6 14% or More 6 14% testing 0% 9% testing 43 58% isting 43 58% isting 43 58% isting 43 58% isting 66% 56% c: SDRC Human Resources 58% c: SDRC Human Resources 43 statuticing the demographics of the student population 1 frimpest teachers are not strategic action and supports for the achinevent of African American students 1 frimpest teachers are not strategic actions and supports for the achinevent of African American students 1	ce/Bth	# of inter	rviewees	% of Inten	fiewees						
spanic 37 36 86 stant 72 166 156 or More 72 166 156 or More 2 06 156 or More 2 06 156 billander 1 06 06 stander 1 06 06 stander 6 06 06 standymmeticse 66% 66% 66% standymmeticse 58% 66% 66% standymmeticse 66% 66% 66% standymeticse 58% 66% 66% standymeticse 58% 66% 66% standymeticse 58% 66% 66% standymeticse 58% 66	spanic 37 8% spanic 72 16% or More 72 16% or More 72 16% or More 0 15% Islander 1 0% Islander 0% 0% Islander 0% 0% islander 0% 0% islander 0% 0% islander 1 0% islander 1 0% islander 5% islander islander 5% 6% istructional staff 5% 6% istructional staff 5% 6% instructional staff mirroring the demographics of the student population 5% inmaact taachers are not strategically placed at low performing schools 6% in maact taachers are not strategically placed at low performing schools 6% in maact taachers are not strategically placed at low performing schools 6%	White	3	33	745							
Black 72 16% or More 6 14 or More 6 15 Asian 0% 0% Asiance 0% 0% Islander 1 0% Islander 5% 5% Astandame 66% 66% Cc: SDIRC Human Resources 66% 66% Cc: SDIRC Human Resources 66% 66% Addresser 66% 66% Impact teachers are not strategically placed at low performing schools 66%	Black 72 16% or More 6 1% or More 0% 1% Kalan 2 0% Kalan 2 0% Kalan 2 0% Kalan 2 0% Kalan 5% 5% Islander 453 58% Katoral 66% 66% Ce: SDIRC Human Rape 66% 66% Ce: SDIRC Human Rape 66% 66% Ce: SDIRC Human Rape 58% 66% Ce: SDIRC Human Rape 66% 66% Ce: SDIRC Human Rape 58% 66% Ce: SDIRC Human Rape 66% 66% Ce: SD	spanic	m	13	68							
or More 6 1% Asian 6 1% Asian 0% 0% Corr SDIRC Humain Resources 5% 6% Addresset Addresset 6% Addresset Addresset Addresset	or More 1% Asian 6 1% Asian 2 0% Islander 1 0% Islander 1 0% Islander 3 0% Islander 5% 5% Istat/Minn Gap 5% 5% KitwyMinn Gap 5% 5% KitwyMinn Gap 66% 5% Addresset 66% 5% Addresset 66% 5% Addresset 66% 5% Addresset 66% 66% Addresset 66% 66%	Black	1	22	169							
Acian 6 1% Initian 2 0% Istander 1 0% Istander 1 0% Istander 1 0% Istander 5% 5% Istanter 5% 5% Istanter 66% 5% Ce: SDIRC Human Resources 66% 5% Ce: SDIRC Human Resources 66% 5% Ce: SDIRC Human Resources 66% 5% Ce for constant Resources 66% 5% Ce for instructional staff mirroring the demographics of the student population 5% 6% Ce for constant accountability related to strated cations and suboorts for the achievement of African American students 6% 6%	Actian 6 1% Indian 2 0% Islander 1 0% Islander 1 0% Islander 3 5% Inter/White Gap 5% 5% Inter/White Gap 6% 6% Ces: SDIRC Human Resources 6% 6% Addressed 5% 6% Addressed 6% 6% Addressed 6% 6%	o or More										
Initial 2 0% Istander 1 0% Istander 5% 5% Istander 5% 5% Istander 6% 5% Ce: SDIRC Human Resources 5% 5% Istandersed 1 1 Impact teachers are not strategically placed at low performing schools 6% American students Impact teachers are not strategically placed at low performing schools 6% American students	Indian 2 0% Islander 1 0% Islander 1 0% Islander 1 0% Islander 1 0% Islander 5% 5% Islander 5% 5% Islander 66% 5% Ce: SDIRC Human Resources 66% 5% Cer SDIRC Human Resources 66% 5% Islander State 66% 5% Islander State 66% 5% Islander Resources 66% </td <td>Asian</td> <td></td> <td>9</td> <td>196</td> <td></td> <td></td> <td></td> <td></td> <td></td> <td></td> <td></td>	Asian		9	196							
Islander I 0% Istander 1 0% Interventional staff 453 58% Interventional staff 56% 56% Instructional staff 66% 56% Ce: SDIRC Human Resources 66% 56% Ce: SDIRC Human Resources 66% 56% Instructional staff finitroring the demographics of the student population finitest tachers are not strategically placed at low performing schools Instructional staff finitroring the demographics of the schievement of African American students finitest tachers are not strategically placed at low performing schools	Islander 1 0% Infet Tatal 45.4 0% Infet Tatal 45.4 0% Infet Tatal 45.4 58% Infet Tatal 66% 66% Cot SDIRC Human Resources 66% 66% Cot SDIRC Human Resources 66% 66% Cot Instructional staff mirroring the demographics of the student population 66% Cot Instructional staff mirroring the demographics of the student population 66% Cot Instructional staff mirroring the demographics of the student population 66%	n indian		2	¥0							
risk Total 453 Index/White Gap 58% Index/White Gap 58% Index/White Gap 56% Ce: SDIRC Humain Resources 66% Cer SDIRC Humain Resources 66%	risk Total 453 Instruction 453 Instruction 58% Instruction 56% Ce: 50 iRC Human Resources Cer: SDIRC Human Resources Instructional staff mirroring the demographics of the student population 56% of instructional staff mirroring the demographics of the student population 56% of consistent accountability related to strategic actions and supports for the achievement of African American students 66%	: Islander		1	0%							
Inscription Cop 58% Number Cop 58% Number Cop 66% East Addressed 66% Call Instructional staff mirroring the demographics of the student population 66% Chimachine Staff mirroring the demographics of the student population 66% Chimachine Staff mirroring the demographics of the student population 66% Chimachine Staff mirroring the demographics of the schools 66%	Inter/White Gap 58% Nam/White Gap 58% Nam/White Gap 66% Eets Addressed 66% ck of instructional staff mirroring the demographics of the student population 66% phill instructional staff mirroring the demographics of the student population 66% phill instructional staff mirroring the demographics of the schools 66% phill instructional staff mirroring the demographics of the schools 66%	trict Total		43	51							
Number Case 66% Cet: SDIRC Human Resources 66% ers Addressed 66% ck of instructional staff mirroring the demographics of the student population 66% ck of instructional staff mirroring the demographics of the student population 66% ck of instructional staff mirroring the demographics of the student population 66%	Hany Annae Gas 66% Ce: SDIRC Human Resources 66% ers Addressed 66% ck of instructional staff mirroring the demographics of the student population 66% ability transports for the student population 66% ability related to strategic actions and supports for the achievement of African American students 66%		Black/W	Thine Gap	585							
ce: SDIRC Human Resources less Addressed ck of instructional staff mirroring the demographics of the student population gh impact taschers are not strategically placed at low performing schools leed for consistent accountability related to strategic actions and supports for the achievement of African American students	ce: SDIRC Human Resources lers Addressed ck of instructional staff mirroring the demographics of the student population gh impact taachers are not strategically placed at low performing schools deed for consistent accountability related to strategic actions and supports for the achievement of African American students		Hinp/W	Nite Gap	663							
ters Addressed ck of instructional staff mirroring the demographics of the student population gh impact teachers are not strategically placed at fow performing schools teed for consistent accountability related to strategic actions and supports for the achievement of African American students	lers Addressed ck of instructional staff mirroring the demographics of the student population gh impact teachers are not strategically placed at low performing schools leed for consistent accountability related to strategic actions and supports for the achievement of African American students	ce: SDIRC	C Human Resources									
ick of instructional staff mirroring the demographics of the student population gh impact teachers are not strategically placed at low performing schools Veed for consistent accountability related to stratetyic actions and supports for the achievement of African American students	ck of instructional staff mirroring the demographics of the student population gh impact teachers are not strategically placed at low performing schools Veed for consistent accountability related to strategic actions and supports for the achievement of African American students	iers Addre	ssed									
igh impact teachers are not strategically placed at low performing schools. Veed for consistent accountability related to stratetyic actions and supports for the achievement of African American students.	gh impact teachers are not strategically placed at low performing schools Veed for consistent accountability related to stratetgic actions and supports for the achievement of African American students	ick of instr	uctional staff mirrol	ring the demograph	ics of the student po	pulation						
Veed for consistent accountability related to stratetic actions and supports for the achievement of African American students	veed for consistent accountability related to stratetic actions and supports for the achievement of African American students	gh Impact	teachers are not stru	ategically placed at	t low performing sch	ools						
		Need for co	insistent accountable	lity related to strat	eteic actions and sup	ports for the achi-	wement of African	Imerican students				

13: High cost of living

Row Labels	Hispanic	White	Hispanic White African American Asian Ha	Asian	Hawaiian	n Native		Multi Race Total Employees	% Hispani % White	% White	% African	% Asian	% Hawaiid % Native	% Native	% Multi Race
ALTERNATIVE CENTER FOR EDUCATI		m	7		Ļ			10	0.0%	30.0%	70.0%	0.0%	0.0%	0.0%	0.0%
BEACHLAND ELEMENTARY		36	2					38	0.0%	94.7%	5.3%	0.0%	0.0%	0.0%	0.0%
CITRUS ELEMENTARY	2	55	4					59	3.4%	93.2%	6.8%	0.0%	0.0%	0.0%	0.0%
CURRICULUM & INSTRUCTIONAL		7	2					6	0.0%	77.8%	22.2%	0.0%	0.0%	0.0%	0.0%
DODGERTOWN ELEMENTARY	1	31	9					37	2.7%	83.8%	16.2%	0.0%	0.0%	0.0%	0.0%
ESE SCHOOL WIDE		80						80	0.0%	100.0%	0.0%	0.0%	0.0%	0.0%	0.0%
FELLSMERE ELEMENTARY	6	39	1	1		_	1	1 41	22.0%	95.1%	2.4%	2.4%	0.0%	2.4%	2.4%
GIFFORD MIDDLE SCHOOL	1	38	6					47	2.1%	80.9%	19.1%	0.0%	0.0%	0.0%	0.0%
GLENDALE ELEMENTARY	Э	41	e					44	6.8%	93.2%	6.8%	0.0%	0.0%	0.0%	0.0%
INDIAN RIVER ACADEMY	4	35	e					1 37	10.8%	94.6%	8.1%	0.0%	0.0%	0.0%	2.7%
LIBERTY ELEMENTARY	e	36	m				m	42	7.1%	85.7%	7.1%	0.0%	0.0%	7.1%	0.0%
OSCEOLA ELEMENTARY		39	m				2	2 41	0.0%	95.1%	7.3%	0.0%	0.0%	4.9%	4.9%
OSLO MIDDLE SCHOOL	1	43	19				1	1 61	1.6%	70.5%	31.1%	0.0%	0.0%	1.6%	1.6%
PELICAN ISLAND ELEMENTARY	2	34	1					35	5.7%	97.1%	2.9%	0.0%	0.0%	0.0%	0.0%
PRE-KINDERGARTEN PROGRAM		7						2	0.0%	100.0%	0.0%	0.0%	0.0%	0.0%	0.0%
ROSEWOOD ELEMENTARY	3	41	1					42	7.1%	97.6%	2.4%	0.0%	0.0%	0.0%	0.0%
SEBASTIAN ELEMENTARY	2	27	7					34	5.9%	79.4%	20.6%	0.0%	0.0%	0.0%	0.0%
SEBASTIAN RIVER HIGH SCHOOL	7	96	9				-	1 105	6.7%	91.4%	8.6%	0.0%	0.0%	0.0%	1.0%
SEBASTIAN RIVER MIDDLE SCHL	7	47	10	2		_		2 57	12.3%	82.5%	17.5%	3.5%	0.0%	0.0%	3.5%
STORM GROVE MIDDLE SCHOOL	2	61	5			_		67	3.0%	91.0%	7.5%	0.0%	0.0%	0.0%	0.0%
Strategic Planning and Support Services		1						1	0.0%	100.0%	0.0%	0.0%	0.0%	0.0%	0.0%
TEACHER CERT/STAFF DEVELOPMENT		3	2			_	_	~	0.0%	60.0%	40.0%	0.0%	0.0%	0.0%	0.0%
TREASURE COAST ELEMENTARY	1	45	2	1				49	2.0%	91.8%	4.1%	2.0%	2.0%	0.0%	0.0%
Treasure Coast Technical College		4	1					5	0.0%	80.0%	20.0%	0.0%	0.0%	0.0%	0.0%
VERO BEACH ELEMENTARY	1	39	7	1		_		1 46	2.2%	84.8%	15.2%	2.2%	0.0%	0.0%	2.2%
VERO BEACH HIGH - FLC	3	30	7	1				38	7.9%	78.9%	18.4%	2.6%	0.0%	0.0%	0.0%
VERO BEACH HIGH SCHOOL	80	102	11			_	1	1 113	7.1%	90.3%	9.7%	0.0%	0.0%	0.9%	0.9%
WABASSO SCHOOL FOR EXCEPTIONAL	1	11	1					12	8.3%	91.7%	8.3%	0.0%	0.0%	0.0%	0.0%
Grand Total	61	959	126	9		-		10 1090	5.6%	88.0%	11.6%	0.6%	0.1%	0.7%	0.9%

INSTRUCTIONAL							KEY
Title	Location	Vacancies	Vacancies Date Vacated	DI BOL	Posted	Hire Submitted	New Openings
TEACHER ELEMENTARY	Beachland	1	1/4/2021	4800	٢	approved AA candidate	approved/complete
TEACHER KINDERGARTEN	Beachland	1	1/8/2021	4875	Y - Per Mr. Bass	In Process	
TEACHER, READING	AltEd	1	12/4/2020	4846	V - Per Mr. Bass	in Process	
TEACHER, MUSIC	Citrus	0	1/4/2021	4864	٨	approved/complete	
TEACHER GRADE 2 (LTS)	Citrus	1	2/1/2021	4898	٨		
TEACHER ADULT EDUCATION	TCTC	1	12/11/2020	4856 Y	٧	In Process	
TEACHER EXCEPTIONAL ED - VE	Rosewood	0	10/13/2020			Filled by internal transfer	
TEACHER GRADE 2	Rosewood	1	11/3/2020	4770 Y	۲		
TEACHER LANGUAGE ARTS MIDDLE	Gifford Middle	0	8/3/2020	4403 Y	٨	approved/complete	
TEACHER MATH MIDDLE	Gifford Middle	0	8/3/2020	4759 Y	٨	approved/complete	
TEACHER LANGUAGE ARTS MIDDLE	Gifford Middle	1	12/18/2020	4867 Y	٧	In Process	
TEACHER EXCEPTIONAL ED - VE	Gifford Middle	1	1/22/2021	4881 Y	۷.	In Process	
TEACHER GRADE 4	Felismere	1	8/3/2020	4638 Y	٨	In Process	
TEACHER GRADE 3	Fellsmere	1	1/4/2021	4861	Υ	In Process	
TEACHER KINDERGARTEN	Felismere	0	11/16/2020	4815 Y	٨	approved/complete	
TITLE I RSRC (READNG)	Fellsmere	0	8/3/2020			Filled by internal transfer	
TEACHER EXCEPTIONAL ED - VE	Wabasoo	0	10/26/2020	4713		approved/complete	
TEACHER EXCEPTIONAL ED - VE	Wabasoo	1	1/22/2021	4823 Y	۲	In Process	
TEACHER EXCEPTIONAL ED - VI	ESE	1	12/11/2020	4842 Y		In Process	
SPEECH AND LANG PATH	ESE	1	1/29/2021	4866 Y	A		
TEACHER LANG ARTS	SGMS	0	12/18/2020	4857 Y		In Process/AA candidate	
TEACHER GRADE 3	Dodgertown	1	8/3/2020	4668 Y	٨	In Process	
TEACHER GRADE 3	VBE	1	8/3/2020	4360 Y	*		
TEACHER GRADE 3	VBE	1	8/3/2020	4360 Y			
TEACHER INTERMEDIATE	Uberty	1	11/19/2020	4835 Y	٨	In Process	
TEACHER SOCIAL STUDIES MIDDLE	Sebastian Midd	0	11/20/2020	4788	4788 Y-per Mr. Bass	approved/complete	
TEACHER GRADE 4	Glendale	0	9/25/2020	4703 Y	*	approved/complete	
TEACHER GRADE 5	Glendale	1	10/5/2020	4743	×	In Process	
TEACHER GRADE 5	Glendale	0	1/15/2021		Move to 3rd Grade	LONG TERM SUB	
TEACHER, ESE	Glendale	1	2/3/2021	4904	٢		
TEACHER, ESE	Glendale	1	1/11/2021	4874 Y	~		
TEACHER EXCEPTIONAL ED - VE	Oslo Middle	0	10/26/2020			Filled by internal transfer	
TEACHER PHYISCAL EDUCATION	Oslo Middle	0	11/3/2020	4798	4798 Y-per Mr. Bass	Inprocess	
TEACHER LANGUAGE ARTS MIDDLE	Oslo Middle	0	11/16/2020	4832 Y		Inprocess	
TEACHER READING	Oslo Middle	0	11/4/2020	4799	4799 Y-per Mr. Bass	Inprocess	
TEACHER LANGUAGE ARTS SR HIGH	Sebastian High	0	9/25/2020	4729 V		approved/complete	

TEACHER MATH SR HIGH	Sebastian High	0	8/10/2020	4728 Y	app	approved/complete	
TEACHER SOCIAL STUDIES SR HIGH	Sebastian High	0	8/26/2020	4695 Y	app	approved/complete	
TEACHER EXCEPTIONAL ED - VE	Sebastian High	0	10/9/2020	4747 Y	app	approved/complete	
TEACHER SOCIAL STUDIES	Sebastian High	1	1/4/2021		2004 m		
TEACHER SOCIAL STUDIES	Sebastian High	1	2/12/2021		2		
TEACHER SOCIAL STUDIES	VBHS	1	3/1/2021	4892 Y	Inp	n Process	
TEACHER EXCEPTIONAL ED - VE	VBHS	1	11/20/2020	4807 Y			
TEACHER LANGUAGE ARTS SR HIGH	VBHS	0	11/6/2020	4736 Y	app	approved AA candidate	
FEACHER GRADE 4	TCE	1	10/2/2020	4781 Y			
TEACHER GRADE 3	TCE	1	11/6/2020	4787 Y			
TEACHER GRADE 4	TCE	1	1/4/2021	4835 Y			KEY
TITLE I RSRC (MATH)	TCE	0	10/2/2020	4774 Y	Fill	Filled by internal transfer	New Openings
Total		22					approved/complete

Joint Plan Section IV – Representation of African American Teachers and Instructional Staff

Joint Plan – District Progress Update – Action Steps & Artifacts January 2021 - March 2021

Joint Plan Section IV – Representation of African American Teachers and Instructional Staff

Required Goal: The School Board shall endeavor to maintain a reasonable representation of African American teachers and instructional staff at each school compared to the percentage of African American teachers and instructional staff at the school's corresponding level. The District shall endeavor to employ at least one African American teacher at each school, and if this is not possible to encourage transfer to that school(s). *Joint Plan Section IV Page 5*

Action Steps

- Post instructional vacancies on the District's publicly available website and Diversity in Education website.
- Publicize the New Teacher Mentoring program at career fairs and/or HBCUs.¹
- Share and post a virtual session facilitated by Florida Atlantic University on "A Roundtable Discussion for Students Interested in Pursuing Teaching Certification and Careers in Teaching."
- Provide professional development related to Culturally Competent Interviewing Strategies to principals and assistant principals via the Canvas platform.²
- Employ at least one African American teacher at each elementary, middle, high, and alternative school.
- Generate report of race/ethnicity of all instructional staff by school.³
- Generate report of retention of African American instructional staff by school.
- Generate report of vacancies for each school that include vacancy, race/ethnicity of applicants, race/ethnicity of interviewees, and the person hired for the vacancy.⁴
- Initiate a Workforce Housing Committee to research affordable housing options in the local community.⁵
- Work collaboratively with the teacher union for competitive salary and instructional calendar.

Staff Responsible

S. Bass, Deputy Superintendent

E. Hudson Suit, Director of Human Resources

B. Hofer, Director of Recruitment, Retention, & Professional Practices

M. Smeltzer, Position Control Specialist & HR Systems Manager

Considerations for Monitoring Progress

- How many African American candidates have applied for posted teacher vacancies?
- How many principals/assistant principals completed the professional development related to Culturally Competent Interviewing Strategies?
- Has the representation of African American teachers in the District grown over time?
- Is there at least one African American teacher at each elementary, middle, high, and alternative school?
- Has the District worked with IRCEA to establish a competitive salary and instructional calendar?

Action steps also support the following recommendations made by the 2019 Equity Committee:

¹Submit documentation showing that strategies of Section III: A-L have been implemented. If strategy is not working, show what steps have been taken to improve or replace said strategy (original recommendation made for Section III of the Joint Plan).

²Provide culturally competent training for all staff.

³Monthly report detailing the race/ethnicity of current teacher and instructional staff role by principal and school, supported by an easily readable chart showing the racial ethnic makeup of their teaching and instructional staff. In Excel format.

⁴Report from principals detailing all teaching and instructional staff vacancy announcements, including the race/ethnicity of each applicant, interviewee, person selected to fill the vacancy, and rationale for hiring said person. Report should be easily readable in Excel format.

⁵Develop community partnerships to bring incentives to District for African American hiring. Sponsorships to cover hiring visits and moving expenses with yearly lease commitment. Partnerships with realtor

associations/real estate owners to supply affordable housing (original recommendation made for Section III of Joint Plan).

Artifacts of Actions Taken: Examples of instructional vacancies posted, publicity shared at career fairs and/or HBCUs related to the SDIRC New Teacher Mentoring program, Culturally Competent Interviewing Strategies professional development materials and rosters, instructional staff reports, vacancy report, agenda and participants for Workforce Housing Committee, IRCEA contract reflecting salary, instructional calendar.

Progress Update

The representation of African American teachers and instructional staff is closely tied to the recruitment efforts of the District and teacher mentoring programs. In addition to the website, instructional vacancies are posted on the "Diversity in Education" website. During virtual recruitment fairs, the brochure for the District's new teacher mentoring program is shared. Also, during the current quarter, professional development related to culturally competent interviewing strategies was initiated using the Canvas platform. On January 19, 2021, the newly established Workforce Housing Committee held its first meeting. This Committee will identify and establish affordable housing options to support District Recruitment efforts.

With regard to applicants for instructional positions, the percentage of African American applicants has shown an increase over time. During the 18-19 academic year, 8% of applicants were African American, while 10% of applicants were African American during the 19-20 academic year. As of January 27, 2021, 16% of applicants for instructional positions were African American. As related to the representation of interviewees for instructional vacancies, the percentage of African American interviewees are as follows: 18-19 - 17%, 19-20 - 12%, 20 - 21 (as of 01/27/21) – 16%. The representation of African American instructors has increased two percentage points since the 19-20 academic year and has hovered between 10% -11% during Quarters 1 – 3 during the 20-21 academic year.

Represe	entation of Certified Ins Retrieved	· · · · · · · · · · · · · · · · · · ·	nnicity (%)	
Race/Ethnicity	Quarter 4 (19-20)	Quarter 1 (20-21)	Quarter 2 (20-21)	Quarter 3 (20-21)
African American	9%	11%	10%	11%
White, Non-Hispanic	84%	82%	82%	82%



Joint Plan Explanation of Artifacts for Action Steps

School District of Indian River County #SDIRCStrongerTogether

Date:	2/19/2021
Office/Department(s):	Office of Human Capital and Operations
Report generated by:	Beth Hofer, Director of Recruitment, Retention, and Professional Practices
Action Steps 1-10:	 Joint Plan Section IV – Representation of African American Teachers and Instructional Staff Action Plan Steps Post instructional vacancies on the District's publicly available website and Diversity in Education website. Publicize the New Teacher mentoring program at career fairs and/or HBCUs. Share and post a virtual session facilitated by Florida Atlantic University on "A Roundtable Discussion for Students Interested in Pursuing Teaching Certification and Careers in Teaching." Provide professional development related to Culturally Competent Interviewing Strategies to principals and assistant principals via the Canvas platform. Employ at least one African American teacher at each elementary, middle, high, and alternative school Generate report of race/ethnicity of all instructional staff by school Generate report of vacancies for each school that include vacancy, race/ethnicity of applicants, race/ethnicity of interviewees, and person hired for the vacancy. Initiate a Workforce Housing Committee to research affordable housing options in the local community. Work collaboratively with teacher union for competitive salary and instructional calendar.

Explanation of Evidence: All job postings are listed on www.indianriverschools.org/department/jobs. We also have a contract with Diversity in Education. They pull all our listings in a process referred to as "job wrap" or "spider." Attached is an email from October between the Director of Recruitment and Ms. Trina Edwards, Publisher of Online Services and Diversity in Ed magazine. The New Teacher Mentoring Program is posted on the district website under Educator Quality and attached is the brochure for the STARR Program which is made available to all candidates at each virtual fair. The FAU Virtual Session flyer was posted and shared through Twitter. A copy of the flyer and the posting is attached. The Culturally Responsive Interviewing Course is available by invitation on CANVAS. The course icon and modules list are provided as well as a sampling of feedback from two principals. Provided are reports of the following: list of schools with number and percentage of instructional staff by race/ethnicity, a retention report by race/ethnicity, and a vacancy report with job ID that correlates to the job posting. Also included are the reports provided in Section III, Action Step 5 which give racial breakdown of applicants, interviewers, and interviewees. The Workforce Housing Committee members were approved by the SDIRC School Board last fall and the Committee held its first meeting

candidate.

Hofer, Beth

From:
Sent:
To:
Subject:

Trina Edwards <trina@diversityined.com> Friday, October 2, 2020 12:59 PM Hofer, Beth Re: FLYER AND JOB POSTINGS

CAUTION: This email originated from outside of the organization. Do not click links or open attachments unless you recognize the sender and know the content is safe.

Thanks Beth! Trina

From: "Hofer, Beth" <Beth.Hofer@indianriverschools.org> Date: Friday, October 2, 2020 at 11:54 AM To: Trina Edwards <trina@diversityined.com> Subject: FLYER AND JOB POSTINGS

Good afternoon!

Please see attached flyer and link below to our jobs page.

https://www.indianriverschools.org/departments/jobs

Let me know if you need anything else.

Have a great weekend.



BETH HOFER

Director of Recruitment, Retention and Professional Practices School District of Indian River County Beth.Hofer@indianriverschools.org

Follow @recruitSDIRC on TWITTER 772-564-3148

Under Florida law, e-mail addresses are public records. If you do not want your e-mail address released in response to a public records request, do not send electronic mail to this entity. Instead, contact this office by phone or in writing. This communication may contain privileged and confidential information intended only for the addressee(s) named above. If you are not the intended recipient, you are hereby notified that any review, dissemination, distribution or duplication of this communication is strictly prohibited. If you are not the intended recipient, please notify the sender by reply email and destroy all copies of the original message. The School Board of Indian River County, Florida expressly prohibits bullying, including cyberbullying, by or towards any student or employee. See Policy 5517.01: Bullying and Harassment for additional information.



To build a dynamic foundation for new teachers by developing relationships that foster collaboration, creativity, critical thinking, and confidence.

MISSIM

To create an environment where new teachers feel supported and have access to high quality professional development and coaching, personalized to their individual needs in the classroom.



School District of Indian River County Vero Beach, Florida 32967

Contact Us

Terri Beckham (772) 564-3025 Terri Beckham@indianriverschools.org Anitra Cummings (772) 564-3131 Anitra.Cummings@indianriverschools.org





School District of Indian River County



induction for new faculty members to County serves about 18,000 students enhance teaching performance, and ultimately have a positive impact on Team strives to provide a system of procedures. Teachers will be made The School District of Indian River professional growth. New teachers effectively assimilate to the culture and employs about 1,200 teachers. will be provided with professional learning the district's policies and The Curriculum and Instruction aware of available resources and environment and district while and community of their school opportunities for personal and support and guidance that will student achievement.

NEW TEACHER SUPPORT

Mentoring Pairing -

We have hundreds of dedicated teachers who are Clinical Educator trained and eager to assist their fellow teachers learn and grow. These mentors spend countless hours assisting new teachers navigate their new environments and professional expectations. All school-based mentoring is tailored to each individual teacher as they are surveyed quarterly by the PD Department.

Activities - New teachers will:

- Be assigned a highly trained school-based mentor.
- Receive monthly professional development on his/her campus

MINDSET MONDAY

All new teachers are encouraged to attend monthly professional development sessions at the District Office the second Monday of each month from 4-6 pm. Session topics are determined based on the needs of new teachers. These learning opportunities provide a time for collaboration with other teachers district wide.



CAREERS IN TEACHING AND/OR GRADUATE STUDIES


Presented by FAU's DOROTHY F. SCHMIDT COLLEGE OF ARTS AND LETTERS and the College of Education



1PM, FRIDAY, JANUARY 22 FREE VIRTUAL EVENT

A ROUNDTABLE DISCUSSION FOR STUDENTS INTERESTED IN PURSUING TEACHING CERTIFICATION AND CAREERS IN TEACHING

Representatives from various graduate and undergraduate programs from both Colleges and current High School and Middle School teachers will discuss the value and potential of degrees earned (graduate/undergraduate) in both Colleges for proceeding on to a teaching career in (principally) public and (also) private schools. The representatives will also discuss why teaching is a particularly good career choice at this moment and how that career can be pursued with majors and/or graduate degrees in either College. Q&A to follow. For more information, email ppeluso@fau.edu or eberlats@fau.edu





recruitSDIRC @recruitSDIRC · Jan 17 Interested in a career in teaching? Register for a free virtual event!



1PM, FRIDAY, JANUARY 22 FREE VIRTUAL EVENT

A ROUNDTABLE DISCUSSION FOR STUDENTS INTERESTED IN PURSUING TEACHING CERTIFICATION AND CAREERS IN TEACHING

Representatives from various graduate and undergraduate programs from both Colleges and summit high School and Mindle School teachers will dricuss the value and potential of degrees earned (graduate/undergraduate) in both Colleges for proceeding on to a teaching career in (principally) public and (also) private schools. The representatives will also discuss why teaching is a particularly good career choice at this moment and how that career can be pursued with majors and/or graduate degrees in wither College. Q&A to follow. For more information, small ppelusolitious due to oberlats@fau.edu



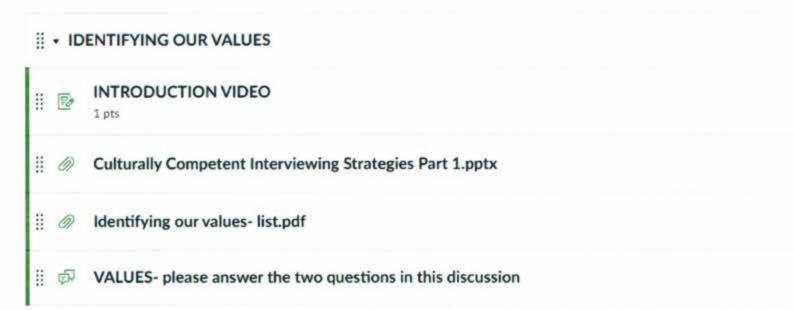
....



Culturally Responsive Interviewing... CRIS



CANVAG COURGE ICON





. REFLECTION

REFLECTION on CULTURAL RESPONSIVENESS

MODULES of COURSE



School District of Indian River County Culturally Responsive Interviewing Question Examples

How familiar is the candidate with race, equity and culture?

1. Have you ever taken part in a conversation centered on race in an educational setting? If yes, describe that conversation and how did it make you feel? If no, how comfortable would you be talking about race and its impact on education?

2. What does "Culturally Responsive Teaching" mean to you?

3. What experiences have you had that have helped you understand the impact of race, culture and ethnicity on teaching and learning?

4. What are your (or the) greatest successes and challenges teaching in a heterogeneous (levels and race) classroom?

5. How do you create equity in the classroom? How will you ensure that all students are engaged in their lessons?

6. How will the teaching and learning experience in your classroom engage African American and Latino students rigorously?

7. How do you get students to exert effective effort?

8. Discuss how you feel about students' life and culture. How will you show an interest in their activities and successes?

9. Give an example of how, when and why you will communicate with parents.

10. How have you or how will you allow for student voice to change what you teach and how you teach?

Minority Student Achievement Network (MSAN) Sample Interview Questions Targeting Equity-Literacy



I learned that interviewing with a culturally responsive lens increases the chances that a candidate understands the values of the interviewer and decreases the chances that a candidate misconstrues the intention of interview questions.

I feel the pertinent information provided by the training is a good start to bringing more diversity to the district: follow-up action is required.

Edited by Aretha Vernette on Feb 18 at 11:28pm

6 Reply



1) Please share what you have learned about interviewing with a culturally responsive lens?

To be ethically responsible to competently interview and assess diverse populations, regardless of potential cultural barriers.

2) Do you feel that the training provided information pertinent to bringing more diversity to the district?

Yes.....It opened my eyes to practical implications for use of culturally responsive interviewing strategies and culturally competent communication skills.

6 Reply

Row Labels	 Hispanic 	white	Hispanic White African American	Asian Ha	Hawailar	Native	e Multi Race	waiian Native Multi Race Total Employees % Hispani % White	% Hispani	% white	% African % Asian	% Asian	% Hawaiia % Native	% Native	% Multi Race
ALTERNATIVE CENTER FOR EDUCATI		6	7					10	0.0%	30.0%	70.0%	0.0%	0.0%	0.0%	0.0%
BEACHLAND ELEMENTARY		36	2					38	0.0%	94.7%	5.3%	0.0%	0.0%	0.0%	0.0%
CITRUS ELEMENTARY	2	55	4					59	3.4%	93.2%	6.8%	0.0%		0.0%	0.0%
CURRICULUM & INSTRUCTIONAL		~	2					6	0.0%	77.8%	22.2%	0.0%	0.0%	0.0%	0.0%
DODGERTOWN ELEMENTARY	1	31	6					37	2.7%	83.8%	16.2%	0.0%	0.0%	0.0%	0.0%
ESE SCHOOL WIDE		8						80	0.0%	100.0%	0.0%	0.0%	0.0%	0.0%	0.0%
FELLSMERE ELEMENTARY	9	39	1	1			1	1 41	22.0%	95.1%	2.4%	2.4%	0.0%	2.4%	2.4%
GIFFORD MIDDLE SCHOOL	1	38	6					47	2.1%	80.9%	19.1%	0.0%	0.0%	0.0%	0.0%
GLENDALE ELEMENTARY	3	41	3					44	6.8%	93.2%	6.8%	0.0%	0.0%	0.0%	0.0%
INDIAN RIVER ACADEMY	4	35	3					1 37	10.8%	94.6%	8.1%	0.0%	0.0%	0.0%	2.7%
LIBERTY ELEMENTARY	3	36	3				3	42	7.1%	85.7%	7.1%	0.0%		7.1%	0.0%
OSCEOLA ELEMENTARY		39	3				2	2 41	0.0%	95.1%	7.3%	0.0%	0.0%	4.9%	4.9%
OSLO MIDDLE SCHOOL	1	43	19				1	1 61	1.6%	70.5%	31.1%	0.0%	0.0%	1.6%	1.6%
PELICAN ISLAND ELEMENTARY	2	34	1					35	5.7%	97.1%	2.9%	0.0%	0.0%	0.0%	0.0%
PRE-KINDERGARTEN PROGRAM		2						7	0.0%	100.0%	0.0%	0.0%	0.0%	0.0%	0.0%
ROSEWOOD ELEMENTARY	3	41	1					42	7.1%	97.6%	2.4%	0.0%	0.0%	0.0%	0.0%
SEBASTIAN ELEMENTARY	2	27	7					34	5.9%	79.4%	20.6%	0.0%	0.0%	0.0%	0.0%
SEBASTIAN RIVER HIGH SCHOOL	7	96	6			_	10	105	6.7%	91.4%	8.6%	0.0%	0.0%	0.0%	1.0%
SEBASTIAN RIVER MIDDLE SCHL	7	47	10	2				2 57	12.3%	82.5%	17.5%	3.5%	0.0%	0.0%	3.5%
STORM GROVE MIDDLE SCHOOL	2	61	5					67	3.0%	91.0%	7.5%	0.0%	0.0%	0.0%	0.0%
Strategic Planning and Support Services		1				_		1	0.0%	100.0%	0.0%	0.0%	0.0%	0.0%	0.0%
TEACHER CERT/STAFF DEVELOPMENT		e	2					5	0.0%	60.0%	40.0%	0.0%	0.0%	0.0%	0.0%
TREASURE COAST ELEMENTARY	1	45	2	1		1		49	2.0%	91.8%	4.1%	2.0%	2.0%	0.0%	0.0%
Treasure Coast Technical College		4	1					5	0.0%	80.0%	20.0%	0.0%	%0.0	0.0%	0.0%
VERO BEACH ELEMENTARY	1	39	7	1				46	2.2%	84.8%	15.2%	2.2%	%0.0	0.0%	2.2%
VERO BEACH HIGH - FLC	m	30	7	1		_		38	7.9%	78.9%	18.4%	2.6%	0.0%	0.0%	0.0%
VERO BEACH HIGH SCHOOL	8	102	11			Ĩ		113	7.1%	90.3%	9.7%	0.0%	0.0%	0.9%	0.9%
WABASSO SCHOOL FOR EXCEPTIONAL	1	11	1					12	8.3%	91.7%	8.3%	0.0%	0.0%	0.0%	0.0%
Grand Total	61	959	301	10			0	1000	C 602	00 00	14 600	0.690	0 10/	1000	A DR

	2020-202	2020-2021 SDIRC AAAP Goal 4: Instruction	Goal 4: Instruc	tional Staff				
5 Year Ba	seline Report	5 Year Baseline Report for the Racial/Ethnic Breakdown of Retention Rates	/Ethnic Breakd	own of Reten	tion Rates			
	15-16	16-17	17-18	18-19	19-20			
Race/Eth	% of Teachers	% of Teachers	% of Teachers	% of Teachers	% of Teachers			
White								
Hispanic								
Two or More								
Asian		This data was	not tracked system	natically prior				
Am Indian		to the appi	to the approval of the 2020-2021 AAAP.	021 AAAP.				
Pac Islander								
District Total								
Black/White Gap								
Hisp/White Gap								
2020-21 Pr	2020-21 Progress Measure Data as of	re Data as of						
	January 27, 2021	21						
AND DESCRIPTION OF								
AAAP Action Step: 4.13, 4.28	Percent of Lee	Percent of Leacher Retained Since July 1, 2020						
		1 +1 =0=0						
Race/Eth	% of Te	% of Teachers						
White	36	95%					E	
Hispanic	36	95%						
Black	(6	97%						
Two or More	6	92%					18.—18.	
Asian	10	100%						
Am Indian	10	100%						
Pac Islander	50	50%						
District	36	96%						
Black/White Gap	2	-2%						
Hisp/White Gap	L-	-1%						
Source: SDIRC H	Source: SDIRC Human Resources	¢						
Barriers Addressed	pa							
1: Lack of instruc	tional staff mirrori	1: Lack of instructional staff mirroring the demographics of the student population	ts of the student po	pulation				
3: High Impact te	achers are not stra	3: High Impact teachers are not strategically placed at low performing schools	low performing schu	ools				01
11: Need for cons	sistent accountabil	ity related to stratet	tgic actions and sup	ports for the achie	11: Need for consistent accountability related to stratetgic actions and supports for the achievement of African American students	merican students		
12: Need for addi	itional academic su	12: Need for additional academic support for African American students to achieve mastery	merican students to	o achieve mastery				
13: High cost of living	iving							6:

							MET
Title	Location	Vacancies	Vacancies Date Vacated	DI BOL	Posted	Hire Submitted	New Openings
TEACHER ELEMENTARY	Beachland	1	1/4/2021	4800		approved AA candidate	approved/complete
TEACHER KINDERGARTEN	Beachland	1	1/8/2021	4875	4875 Y - Per Mr. Bass	In Process	
TEACHER, READING	AltEd	1	12/4/2020	4846	4846 Y - Per Mr. Bass	In Process	
TEACHER, MUSIC	Citrus	0	1/4/2021	4864 Y	Y	approved/complete	
TEACHER GRADE 2 (LTS)	Citrus	1	2/1/2021	4898 Y	۲ ۲		
TEACHER ADULT EDUCATION	TCTC	1	12/11/2020	4856 Y	*	in Process	
TEACHER EXCEPTIONAL ED - VE	Rosewood	0	10/13/2020			Filled by internal transfer	
TEACHER GRADE 2	Rosewood	1	11/3/2020	4770 Y	٨		
TEACHER LANGUAGE ARTS MIDDLE	Gifford Middle	0	8/3/2020	4403	٨	approved/complete	
TEACHER MATH MIDDLE	Gifford Middle	0	8/3/2020	4759	٨	approved/complete	
TEACHER LANGUAGE ARTS MIDDLE	Gifford Middle	1	12/18/2020	4867	Y	In Process	-
TEACHER EXCEPTIONAL ED - VE	Gifford Middle	1	1/22/2021	4881 Y	٢	In Process	
TEACHER GRADE 4	Felismere	1	8/3/2020	4638 Y	*	In Process	
TEACHER GRADE 3	Fellsmere	1	1/4/2021	4861 Y	×	In Process	
TEACHER KINDERGARTEN	Fellsmere	0	11/16/2020	4815 Y	٨	approved/complete	
TITLE I RSRC (READNG)	Fellsmere	0	8/3/2020			Filled by internal transfer	
TEACHER EXCEPTIONAL ED - VE	Wabasoo	0	10/26/2020	4713 Y	٧	approved/complete	
TEACHER EXCEPTIONALED - VE	Wabasoo	1	1/22/2021	4823 Y	٨	In Process	
TEACHER EXCEPTIONAL ED - VI	ESE	1	12/11/2020	4842 Y	٨	In Process	
SPEECH AND LANG PATH	ESE	1	1/29/2021	4866 Y	٨		
TEACHER LANG ARTS	SGMS	0	12/18/2020	4857 Y	٨	In Process/AA candidate	
TEACHER GRADE 3	Dodgertown	1	8/3/2020	4668 Y	٨	In Process	
TEACHER GRADE 3	VBE	1	8/3/2020	4360 Y	٨		
TEACHER GRADE 3	VBE	1	8/3/2020	4360 Y	٢		
TEACHER INTERMEDIATE	Uberty	1	11/19/2020	4835 Y	٧	In Process	
TEACHER SOCIAL STUDIES MIDDLE	Sebastian Midd	0	11/20/2020	4788	4788 Y-per Mr. Bass	approved/complete	
TEACHER GRADE 4	Glendale	0	9/25/2020	4703 Y	٨	approved/complete	
TEACHER GRADE 5	Glendale	1	10/5/2020	4743 Y	Y	In Process	
TEACHER GRADE 5	Glendale	0	1/15/2021		Move to 3rd Grade	LONG TERM SUB	
TEACHER, ESE	Glendale	1	2/3/2021	4904	٢		
TEACHER, ESE	Glendale	1	1/11/2021	4874	٢		
TEACHER EXCEPTIONAL ED - VE	Oslo Middle	0	10/26/2020		٢	Filled by internal transfer	
TEACHER PHYISCAL EDUCATION	Oslo Middle	0	11/3/2020	4798	4798 Y-per Mr. Bass	Inprocess	
TEACHER LANGUAGE ARTS MIDDLE	Oslo Middle	0	11/16/2020	4832 Y	٨	Inprocess	
TEACHER READING	Oslo Middle	0	11/4/2020	4799	4799 Y-per Mr. Bass	Inprocess	
TEACUED I ANGUAGE ABTE ED UIGU	Cohortian Hinh	•	otori aria	and the second s		ADDRESS AND ADDRESS ADDRESS	

approved/complete	approved/complete	approved/complete			in Process		approved AA candidate			KEY	Filled by internal transfer New Openings	and a second sec
4728 Y	4695 Y	4747 Y			4892 Y	4807 Y	4736 Y	4781 Y	4787 Y	4835 Y	4774 Y	
8/10/2020	8/26/2020	10/9/2020	1/4/2021	2/12/2021	3/1/2021	11/20/2020	11/6/2020	10/2/2020	11/6/2020	1/4/2021	10/2/2020	
0	0	0	1	1	1	I	0	1	1	1	0	-
Sebastian High	Sebastian High	Sebastian High	Sebastian High	Sebastian High	VBHS	VBHS	VBHS	TCE	TCE	TCE	TCE	
TEACHER MATH SR HIGH	TEACHER SOCIAL STUDIES SR HIGH	TEACHER EXCEPTIONAL ED - VE	TEACHER SOCIAL STUDIES	TEACHER SOCIAL STUDIES	TEACHER SOCIAL STUDIES	TEACHER EXCEPTIONAL ED - VE	TEACHER LANGUAGE ARTS SR HIGH	TEACHER GRADE 4	TEACHER GRADE 3	TEACHER GRADE 4	TITLE I RSRC (MATH)	Takel

			2020- 5 Year Baseline		AAAP Goal 4	2021 SDIRC AAAP Goal 4: Instructional Staff Report for the Racial/Ethnic Breakdown of Applicants	Staff of Applican	ts		
	15	15-16	16		11	17-18	11	18-19	10	19-20
Race/Eth	# of Applicants	% of Applicants	# of Applicants	% of Applicants	# of Applicants	% of Applicants	# of Applicants	% of Applicants	# of Applicants	% of Applicants
White							129	84%	1,197	82%
Hispanic							13	8%	92	6%
Black							6	6%	145	10%
Two or More										
Asian		This data wa	as not tracked sys	This data was not tracked systematically prior to April 2019.	pril 2019.		-	1%	13 2	1%
Dar Irlander		I nererore, zu	í luo едер 6т-8то	I nererore, ZU18-19 data only includes iviay through June ZU19.	June 2015.		7	%T	ח ת	%T
District Total								154		1.461
Black/White Gap							120	78%	1,052	72%
Hisp/White Gap							116	75%	1,105	76%
2020-	21 Progress A	2020-21 Progress Measure Data as of January 27,	s of January	27, 2021						
AAAP Action Step: 4.25	0	Count and Percent of 2020-21 Applicants	2020-21 Applicar	tts						
Race/Eth	# of Ap	# of Applicants	% of A	% of Applicants						
White	I	1113	1	72%						
Hispanic	1	151	-	10%						
Black	2	241	1	16%						
Two or More		27		2%						
Asian		3	1	0%						
Am Indian										
Pac Islander		3		0%						
District Total		1,538	38							
Black/White Gap	60	872	5	57%						
Hisp/White Gap	đ	962	9	63%						
Source: SDRIC F	ource: SDRIC Human Resources									
Barriers Addressed	bed									
1: Lack of instruc	ctional staff mirro	L: Lack of instructional staff mirroring the demographics of the student population	ics of the student	population						
3: High Impact te	eachers are not str	3: High Impact teachers are not strategically placed at low performing schools	Iow performing s	chools						
11: Need for con.	isistent accountab	pility related to strate	etgic actions and :	11: Need for consistent accountability related to stratetgic actions and supports for the achievement of African American students	vement of Africat	n American students				
12: Need for add	litional academic.	12: Need for additional academic support for African American students to achieve mastery	American students	s to achieve mastery						
13: High cost of living	living									

			20	2020-2021 SDIRC AAAP Goal 4: Instructional Staff	CAAAP Goal 4	Instructional	Staff			
			5 Year Base	5 Year Baseline Report for the Racial/Ethnic Breakdown of New Hires	the Racial/Et	hnic Breakdow	n of New Hire	S		
	51	15-16	16	16-17	17	17-18	18	18-19	61	19-20
Race/Eth	# of Applicants	% of Applicants	# of Applicants	% of Applicants	# of Applicants	% of Applicants	# of Applicants	% of Applicants	# of Applicants	% of Applicants
White	76	81%	109	86%	113	82%	101	66%	09	73%
Hispanic	9	6%	1	1%	5	4%	5	3%	13	16%
Black	II	12%	14	11%	13	9%6	12	8%	7	9%
Two or More										
Asian			2	2%	4	396	1	1%	T	1%
Am Indian	Ţ	1%	Ţ	1%	2	1%			T.	1%
Pac Islander		2	16							
District Total	5	94	T	127	T	137	T	154	82	2
Black/White Gap	59	69%	56	75%	100	73%	68	58%	23	65%
Hisp/White Gap	70	74%	108	85%	108	79%	96	62%	47	57%
2020-	-21 Progress N	2020-21 Progress Measure Data as of January 27, 2021	is of January 2	17, 2021						
AAAP Action Step: 4.3, 4.4,	5	Count and Percent of 2020-21 New Hires	f 2020-21 New Hir	S						
TTIL ILTIL ITIL										
Race/Eth	# of Ap	# of Applicants	% of Ap	% of Applicants						
White		P20	7 <u>/</u>	74%						
Hispanic		12	1	11%						
Black		14	1	13%						
Two or More	1915	1	1	196						
Asian										
Am Indian			6							
Pac Islander		1	1	1%						
District Total		10	107							
Black/White Gap		65	6.	61%						
Hisp/White Gap		67	9	63%						
Source: SDRICI	Source: SDRIC Human Resources	10								
Barriers Addressed	sed									
1: Lack of instru	ictional staff mirro	1: Lack of instructional staff mirroring the demographics of the student population	iics of the student p	opulation						
3: High Impact t	eachers are not sti	3: High Impact teachers are not strategically placed at low performing schools	t low performing so	chools						
11: Need for con	nsistent accountab	11: Need for consistent accountability related to stratetgic actions and supports for the achievement of African American students	etgic actions and s	upports for the achi	evement of African	1 American students				
12: Need for add	ditional academic	12: Need for additional academic support for African American students to achieve mastery	American students	to achieve mastery						
13: High cost of living	living									

			20	2020-2021 SDIRC AAAP Goal 4: Instructional Staff	AAAP Goal 4	: Instructional	Staff			
			5 Year Baselir	5 Year Baseline Report for the Racial/Ethnic Breakdown of Interviewers	he Racial/Ethr	nic Breakdown	i of Interviewe	rs		
	15	15-16	16	16-17	17	17-18	18-19	19	19-20	20
Race/Eth	# of Interviewers	% of Interviewers	# of Interviewers	% of Interviewers	# of Interviewers	% of Interviewers	# of Interviewers	% of Interviewers	# of Interviewers	% of Interviewers
White							23	79%	269	79%
Hispanic									10	3%
Black							9	21%	59	17%
Two or More										
Asian		This data w	vas not tracked syst	This data was not tracked systematically prior to April 2019.	April 2019.					
Pac Islander			וו לוווח חמומ חבד-סדחס	ווובובוטוב, בטבס-בס מפנפ טוווץ וווכוטעבס ואופץ נווו טעצוו זמווב בטבס				- 1 ₂ :		
District Total							2	29	340	0
Black/White Gap							17	59%	259	62%
Hisp/White Gap						0.0			259	76%
2020-	-21 Progress N	Measure Data a	2020-21 Progress Measure Data as of January 27, 2021	7, 2021						
AAP Action Step: 4.25	20	ount and Percent of	Count and Percent of 2020-21 Interviewers	sua						
Race/Eth	# of Inte	# of Interviewers	% of Inte	% of Interviewers						
White		60	66	66%						
Hispanic	1075	00	6	9%6						
Black		22	24	24%						
Two or More										
Asian										
Am Indian	NO.	1	T	1%						
Pac Islander										
District Total		5	91							
Black/White Gap	ei.	38	42	42%						
Hisp/White Gap		52	21	57%						
Source: SDIRC	Source: SDIRC Human Resources									
Barriers Addressed	sed									
1: Lack of instru	uctional staff mirro	sring the demograph	1: Lack of instructional staff mirroring the demographics of the student population	opulation						
3: High Impact t	teachers are not str	rategically placed a	3: High Impact teachers are not strategically placed at low performing schools	hools						
11: Need for cor	nsistent accountab	vility related to strat	tetgic actions and su	11: Need for consistent accountability related to stratetgic actions and supports for the achievement of African American students	evement of African	American students				
12: Need for add	ditional academic.	support for African	12: Need for additional academic support for African American students to achieve mastery	to achieve mastery						
13: High cost of living	f living									

		2020-2021 SDIR(2020-2021 SDIRC AAAP Goal 4: Instructional Staff	al Staff			
		5 Year Baseline Report for the Racial/Ethnic Breakdown of Interviewees	he Racial/Ethnic Breakdov	vn of Interviewe	es		
	15-16	16-17	17-18	18	18-19	19-20	20
Race/Eth	# of Interviewees % of Interviewees	# of Interviewees % of Interviewees # of Interviewees % of Interviewees	# of Interviewees % of Interviewees	es # of Interviewees	% of Interviewees	# of Interviewees	% of Interviewees
White				35	83%	461	82%
Hispanic				4	10%	33	6%
Black				3	7%	66	12%
Two or More							
Asian	This data w	This data was not tracked systematically prior to April 2019.	April 2019.			2	0%
Am Indian	Therefore, 2	Therefore, 2018-19 data only includes May through June 2019.	gh June 2019.			2	0%
Pac Islander	30				2 40		
District Total				4	42	564	54
Black/White Gap				32	76%	395	70%
Hisp/White Gap				31	74%	428	76%
2020	2020-21 Progress Measure Data as of January 27, 2021	as of January 27, 2021					
AAAP Action			1-74				
Step: 4.2, 4.3, 4.7, 4.8, 4.9,	Count and Percent of	Count and Percent of 2020-21 Interviewees					
4.10, 4.11							
Race/Eth	# of Interviewees	% of Interviewees					
White	333	74%					
Hispanic	37	8%					
Black	72	16%					
Two or More							
Asian	6	1%					
Am Indian	2	0%					
Pac Islander	1	0%					
District Total	4	451					
Black/White Gap	261	58%					
Hisp/White Gap	296	66%					
Source: SDIRC	Source: SDIRC Human Resources						
Barriers Addressed	ssed		-				
1: Lack of instru	1: Lack of instructional staff mirroring the demographics of the student population	nics of the student population					
3: High Impact	3: High Impact teachers are not strategically placed at low performing schools	at low performing schools					
11: Need for co.	11: Need for consistent accountability related to stratetgic actions and supports for the achievement of African American students	tetgic actions and supports for the ach	ievement of African American stude	nts			
12: Need for ad	12: Need for additional academic support for African American students to achieve mastery	American students to achieve mastery					
13: High cost of living	fliving						

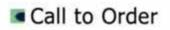
SCHOOL DISTRICT OF INDIAN RIVER COUNTY



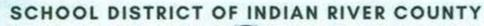
WORKFORCE HOUSING COMMITTEE

AGENDA

January 19, 2021 5:30pm District Office-TEC



- Welcome and Introductions
- Establish group norms
- Assignment of roles for meetings
 - Facilitator, timekeeper, note-taker
- Mission of Committee and desired outcomes
- Current & Desired State of Housing
- Action steps for next meeting
- Calendar (set dates for future meetings)
- Other discussion
- Adjournment





WORKFORCE HOUSING COMMITTEE

Our School District is seeking members for the Workforce Housing Committee (WHC), which is an advisory committee to the School Board. Click here to apply, and submit your application to Nancy Esplen, Executive Assistant to the School Board.



The purpose of the Workforce Housing Committee is to address the issue of affordable housing opportunities for SDIRC employees and create incentive strategy recommendations.



WORKFORCE HOUSING COMMITTEE VOLUNTEER APPLICATION

The School District of Indian River County is seeking members for the Workforce Housing Committee (WHC), which is an advisory committee of the School District of Indian River County. This is a two-year commitment to attend quarterly meetings which will be held the 2nd week of January, March, June, and August 2021.

1.	NAME:	
2.	ADDRESS:	
3.	PREFERRED CONTACT INFORMATION:	
	HOME: ()	OFFICE: ()
	CELL: ()	
4.	AREAS OF EXPERIENCE:	
	-	
5-	AREAS OF INTEREST:	
	2	
6.	INDIAN RIVER COUNTY RESIDENCE SIN	CE:
7.	BIOGRAPHY: Please attach a biography information you feel relevant for consider	of yourself, your accomplishments, and any additional ration. (no more than 250 words)
OATH:	"I affirm that I am a resident of Indian Rive	County and that I am not employed by the School District of
Indian	River County and have no personal gain reg	arding the volunteer position for which I am applying. I students of the Indian River County School District."
Signati	ure	Date
Note:	Please submit your application to:	
	Nancy Esplen, Executive Assistant to the	School Board
	School Board of Indian River County	5 409 PLB 3 20 PT
	6500 57th Street, Vero Beach, Florida 329	57
	Phone: 772-564-3200	
	E-mail: Nancy.Esplen@indianriverschool	s.org

SDIRC MISSION: Transforming education to inspire & empower ALL students to maximize their full potential.

Joint Plan Section V – Partial Unitary Status and Continued Plan Supervision

Joint Plan Section V – Partial Unitary Status and Continued Plan Supervision

Required Goal: The School District will continue under this [August 2018] Desegregation Order while the plan developed by the parties for achieving full unitary status is implemented. *Joint Plan Section V Page 6*

Action Steps

- Conduct a Joint Meeting of the NAACP and School Board of Indian River County.¹
- In February 2021, provide the newly established Equity Committee with a summary of action steps for the time period from January 2021 to March 2021, for which a progress update will be provided in March 2021.
- In February 2021 and March 2021, attend scheduled Equity Committee meeting and ensure relevant district staff members are in attendance.²
- In March 2021, update the "Joint Plan District Progress Update" with artifacts of actions taken for the designated time period and share the updated document with the Equity Committee.

designated time period and share the aparted document with the Equity committee.				
Staff Responsible				
D. Moore, Superintendent				
C. Jacobs, Director of Strategic Initiatives & Systems Compliance				
B. Davis, Administrative Assistant				
Considerations for Monitoring Progress				

Has the Equity Committee been provided with information to assess progress related to the Joint Plan?

Action steps also support the following recommendations made by the 2019 Equity Committee:

¹We recommend the NAACP and Board meet quarterly and/or biannually, in addition to annual progress meeting. (Both parties agreed)

²We recommend that the Superintendent emphasize to District Staff that compliance with the Desegregation Order is non-negotiable.

Artifacts of Actions Taken: Agenda of the Joint NAACP and School Board meeting, attendance roster of district staff attending Equity Committee Meeting, supports provided.

Progress Update

A Joint Meeting of the NAACP and School Board occurred on February 9, 2021. The Joint Meeting included discussion of the Fourth Joint Status Update, with a draft of a Fourth Joint Status Update created based upon the information that was shared. The Fourth Status Update was submitted to the court on February 12, 2021.

During the scheduled Equity Committee Meeting that took place on February 16, 2021, a process for sharing the District's planned action steps and provision of artifacts for monitoring progress was presented to Equity Committee Members by Dr. David K. Moore. Subsequently, each Equity Member was individually emailed a copy of the "Joint Plan – District Progress Update – Action Steps" document to support a clear understanding of all Equity Committee members on the District's planned action steps for the Joint Plan for the time period from January 2021 – March 2021. The current document, updated with artifacts and progress monitoring, will be provided to the Equity Committee earlier than the anticipated March 2021 timeline. At the February 16, 2021 Equity Committee Meeting, district staff members were present. The next Equity Committee meeting is scheduled for March 2, 2021 and relevant district staff members are expected to be in attendance.



Joint Plan Explanation of Artifacts for Action Steps

School District of Indian River County #SDIRCStrongerTogether

Date:	2/18/2021
Office/Department(s)	Office of the School Board Office of the Superintendent Department of Strategic Initiatives & Systems Compliance
Report generated by:	Dr. Christina Jacobs, Director of Strategic Initiatives & Systems Compliance
Action Step (please include the description provided in the District Progres Update Joint Plan):	Joint Plan Section V – Partial Unitary Status and Continued Plan Supervision Action Steps: • Conduct a Joint Meeting of the NAACP and School Board of Indian River County.

Explanation ofThe attached is the agenda for the Joint Meeting between the NAACP and School Board that
took place on 02/9/21.

Results of Action Taken: The NAACP and School Board discussed the content of the correspondence that would be sent to the Court for the Fourth Joint Status Update, as well as future meetings, and roles/responsibilities of the involved parties. Based upon discussion and information shared at the Joint Meeting, a Fourth Joint Status Update was drafted. This draft document was provided to representatives of the NAACP for review and feedback. Feedback was provided and the collectively signed Fourth Joint Status Update was filed with the Court on February 12, 2021.

Reflection/Next Steps: The next Joint Meeting between the NAACP and School Board is scheduled to occur on Tuesday, March 9, 2021, prior to the due date for the submission of the Fifth Joint Status Update to the Court.



Tuesday, February 9, 2021 Review of the Joint Plan with the NAACP

District School Board of Indian River County, Florida 6500 57th Street Vero Beach, FL 32967

If a person decides to appeal any decision made by the Board with respect to any matter considered at these meetings, he will need to ensure that a verbatim record is made which includes the testimony and evidence upon which the appeal is to be made.

Time: Immediately following the 5:01 Business Meeting/Approximately 6:00 p.m.

Room: Joe N. Idlette, Jr. Teacher Education Center (TEC)

Governor DeSantis' Executive Order 20-69 expired November 1, 2020. As a result of the public health emergency that exists in the State of Florida arising out of the coronavirus; and in light of the guidelines established by the Centers for Disease Control and the local/state Department of Health for the protection of all members of the community; and in order to continue to perform essential functions in a manner consistent with law and School Board policy, all persons are invited to participate in the following meetings by watching the meetings live-streamed at https://www.youtube.com/schooldistrictofindianrivercounty. For those without internet access, you may come to the meeting location to attend the meetings in person. The meeting room will be set up in compliance with the CDC recommendations that space will be provided based upon social distancing. Additional areas outside the meeting room will be available to watch the meetings on video screens. All individuals attending the meetings in person are encouraged to wear face coverings.

1. MEETING OPENING

A. Call Meeting to Order

B. Purpose of the Meeting

2. ITEMS BEING DISCUSSED

A. Agenda to be Jointly Agreed Upon Prior to Posting Review from NAACP presented by Dr. Warrior.

3. ADJOURNMENT

A. Adjournment

4. LEGAL DISCLOSURES

- A. Disclosure
- B. Additional Material from Meeting



include the

Update Joint Plan):

Joint Plan Explanation of Artifacts for Action Steps

School District of Indian River County #SDIRCStrongerTogether

Date: 2/18/2021 Office/Department(s): Office of the Superintendent Department of Strategic Initiatives & Systems Compliance Report generated by: Dr. Christina Jacobs, Director of Strategic Initiatives & Systems Compliance **Action Step (please**

Joint Plan Section V – Partial Unitary Status and Continued Plan Supervision In February and March 2021, attend scheduled Equity Committee meeting and ensure relevant district staff members are in attendance. description provided in the District Progress

Explanation of The Superintendent has set the expectation that relevant district staff be in attendance at **Evidence:** scheduled Equity Committee meetings. Aligned with the establishment of equity as a priority for the District, the attendance of district staff at Equity Committee meetings ensures that they maintain current knowledge of the work of the Equity Committee, while being available to address any questions that Equity Committee members may have. The attached evidence is the District Staff Sign-In Sheet for the Equity Committee Meeting that took place on 02/16/21.

Results of Action A range of district staff members were present to develop an ongoing understanding of the Taken: work, as well as address any questions raised by the Equity Committee. Given that the primary item on the 02/16/21 meeting agenda was the selection of the Equity Committee Chair, no questions were asked of district staff members present.

Reflection/Next Steps: The continued presence of district staff members at the Equity Committee meetings is key to creating a clearer understanding of the nature of the work associated with the Joint Plan. District staff will be in attendance at the scheduled Equity Meeting on Tuesday, March 2, 2021.

Equity Committee Meeting Sign-In Sheet for District Staff – February 16, 2021

	Name:	Physically Present Sign/Initial:	Attending Virtually:
1.	David K. Moore Ed.D.	1 30	
2.	Scott Bass		
3.	Pam Dampier	Janle Caper	
4.	Ron Fagan	V BO	
5.	Richard Myhre	JEN JEN	/
6.	Dr. Christina Jacobs	Auro	
7.	Dr. Deborah Long	Bid	
8.	Dr. Colleen Lord		
9.	Dr. Brian McMahon		
10.	Dr. Sharon Packard		
11.	Dr. Edwina Suit		
12.	Camille Batory	1	
13.	Kelly Baysura	Heer B	web = a
14.	Robyn Bethel	Roh BAD	
15.	Victoria Burney		
16.	Libby Diehl	010	
17.	Cynthia Emerson	St.h_	
18.	Beth Hofer	V fel	
19.	Heather Holden	Heat the	
20.	Jennifer Idlette		
21.	Karen Malits		
22.	Robert Michael		
23.	Michelle Olk		
24.	Anne Rieben		
25.	Eric Seymour	V BK	
26.	Traci Simonton		\checkmark
27.	Michael Smeltzer		
28.	Jon Teske		
29.	Nick Westenberger		
30.	Cristen Maddux	C M	
31.	Sara Willimen	BN	
32.	Chin Hiser	BO.	
33	Brend Davis	V	



Joint Plan Section VI – African American Student Achievement / Resource Allocation

Joint Plan – District Progress Update – Action Steps & Artifacts January 2021 - March 2021

Joint Plan Section VI – African American Student Achievement / Resource Allocation

Required Goal: The School District's African American Achievement Plan shall be to eliminate the achievement gap as compared to white students, identify barriers to the academic achievement of African American students, list the strategies, procedures, and programs that will be implemented to improve the academic performance of African American students, and address the disparate discipline of African American students, as well as the placement of African American students in special programs, such as exceptional student education (ESE) and alternative education programs. *Joint Plan Section VI Page 6*

Action Stone					
	Action Steps				
•	Revise the "Checklist of Gifted Characteristics" to include characteristics that assist in identifying gifted students from underrepresented populations. ¹				
•	Revise the required intellectual test score, in alignment with state feedback, for Gifted "Plan B" to capture a broader range of intellectual profiles. ¹				
•	Provide professional development and technical support related to revisions to the "Checklist of Gifted Characteristics" and revised Gifted "Plan B criteria." ^{1, 2}				
•	Provide training to all principals and assistant principals in Courageous Conversations as part of the United Through Equity micro-credentialing. ^{1, 2}				
•	Require that all out-of-school suspensions are approved by the principal's supervisor prior to assigning an out-of-school suspension to a student. ¹				
•	Conduct Cabinet Level reviews of academic and discipline data, including racial/ethnic disparities in achievement and discipline.				
•	Conduct DataCom reviews with principals to identify identified needs related to achievement and discipline disparities and follow-up action steps. ¹				
•	Provide additional district problem solving and technical support to schools, as identified as needed through district data reviews, related to identified achievement and discipline disparities. ^{1, 2}				
	Staff Responsible				
	S. Bass, Deputy Superintendent				
	P. Dampier, Assistant Superintendent of Strategic Planning & Support Services				
	R. Myhre, Assistant Superintendent of Curriculum & Instruction				
	K. Baysura, Director of Academic Success				
	C. Lord, Director of Educator Quality				
	D. Taylor-Long, Coordinator of Equity, Family, & Community Engagement				
	R. Bethel, Director of Student Services				
	B. McMahon, Coordinator of Accountability & Research				
	D. Matthews, ESE Program Specialist				
	J. Rojas, ESE Program Specialist				
	Considerations for Monitoring Progress				
•	Has the percentage of African American students identified as eligible for gifted services increased over time?				
•	What feedback was provided related to the PD session(s) provided on United Through Equity?				
•	Has the number and percentage of African American students assigned out-of-school suspension decreased over				

- time? Has the risk ratio for out-of-school suspension of African American students decreased over time?
- Has the achievement gap improved over time?

Action steps also support the following recommendations made by the 2019 Equity Committee:

¹Develop an African American Achievement Plan (Link: <u>SDIRC 2020-2021 African American Achievement Plan</u>) that reflects measurable goals that mirrors Pinellas County's Bridge the Gap Plan. It should include:

- Statistics for removals for all black students, as well as, the current statistics for African American ESE removals. Specify in and out of school suspensions, arrests, and any other infractions that result in students being removed from the classroom. Please provide a breakdown by school.
- Input charts that are easily readable for parents. In this chart, show all ethnicities by grade, including all grade levels, by school. Ethnicities should be color coded to help parents/student better identify, understand, and decipher information.

²Provide culturally competent training for all staff (original recommendation made for Joint Plan Section IV).

Artifacts of Actions Taken: Revised "Checklist of Gifted Characteristics," revised, state-approved Plan B criteria, example of approval form for out-of-school suspensions, PD materials for Unity Through Equity, rosters of participants in United Through Equity PD, PD feedback for United Through Equity PD, agendas for Cabinet level review of achievement and discipline data, evidence of technical support and problem solving to schools related to achievement and discipline disparities.

Progress Update

During Quarter 3, revisions to the District's state-approved Plan B criteria for gifted eligibility were made and included revisions to the Gifted Characteristics Checklist that is used as part of the gifted screening and eligibility processes, as well as a revision to the required intelligence quotient (IQ) score (from IQ \geq 119 to IQ \geq 115) needed to be identified for gifted eligibility. The goal of these revisions is to support increased identification of underrepresented student populations in gifted. Additionally, professional development has been provided to relevant staff related to these revisions. A review of the percentage of African American students identified as gifted shows that the percentage has remained relatively stagnant over time. Continued monitoring of gifted eligibility by race will occur to better determine the impact of these changes. Also, within the area of Exceptional Student Education, additional professional development sessions have been provided to ESE staff members for the revised prereferral checklist being used prior to identifying students with a disability and culturally responsive strategies. The checklist includes rule-out factors that must be considered prior to an ESE evaluation to ensure that there are no factors unrelated to a disability that can be identified as the primary factor contributing to a student's learning difficulties, and also an assurance that culturally responsive strategies are being implemented with the student in the classroom setting. From Quarter 4 of 2019-2020 to Quarter 3 of 2020-2021, the percentage of African American students identified with a disability has decreased by one percentage point (i.e., 23% to 22%).

During January and February 2021, Courageous Conversations professional learning was provided to principals and assistant principals as part of the United Through Equity Framework that has been developed to increase the cultural competence of staff employed by the District. The United Through Equity framework provides four modules and a practicum that lead to the microcredentialing of staff in cultural competence. Feedback provided (see attached artifacts) related to the Courageous Conversations sessions was positive overall.

To address disparities in discipline, all principals are required to request approval from the Deputy Superintendent prior to assigning an out-of-school suspension to a student. The District continues to provide the Alternative to Out-of-School Suspension program in lieu of out-of-school suspensions to provide students with a structured, supportive educational experience while minimizing the loss of instructional time. Also, to address existing disparities in discipline (and achievement), a District DataCom session was conducted on 02/17/21 with principals to identify needs related to discipline or academic disparities and to provide needed follow-up supports. Various trainings in the use of the PowerBI platform to identify discipline and academic disparities have been conducted during Quarter 3, with staff members ranging from administrators to instructional coaches and department chairs. Additionally, four Cabinet level reviews of data have been conducted thus far during Quarter 3 to plan and support for all of the efforts previously mentioned.

Current progress monitoring data related to disparities in discipline show modest decreases in the African American – White Risk Ratios (RR) for Office Discipline Referrals from Quarter 4 2019-2020 (RR = 2.08) to Quarter 3 2020-2021 (RR = 1.88). This means that African American students are currently 1.88 times as likely as White students to receive an Office Discipline Referral. With regard to classroom removals (i.e., in-school and out-of-school suspensions), the African American – White Risk Ratios (RR) also showed a slight decrease from Quarter 4 2019-2020 (RR = 2.57) to Quarter 3 2020-2021 (RR = 2.38), which mean that African American students are 2.38 times as likely than White students to be assigned an in- or out-of-school suspension. While slight decreases in discipline risk ratios are observed, an increased representation of African American students at the Alternative Center for Education (ACE) has been observed. At the end of the 2019-2020 academic year, 47% of students enrolled at the ACE were African American, while presently 77% of the students enrolled are African American. It is important to note that discipline data should be interpreted with caution given that students were in varied instructional settings during the time period monitored.

With regard to the achievement gap, current data related to various assessments administered shows increases from Quarter 1 to Quarter 3 of the current academic year. The percentage of African American students showing proficiency on i-Ready Diagnostics or performing at a level that typically correlates to a level 3 or higher on statewide assessments on Unit Assessments have increased during this time. While increases on these assessments have been observed, there currently is no clearly identified pattern of the achievement gap closing between African American and White students, with African American students showing more progress compared to White students on some assessments, while the reverse is true for other assessments.

Percentage of Stude	ents within Each Racial/Et Retriev	hnic Subgroup Enrolle ed on 02/23/21	ed in the Brick & Mor	tar Setting
Race/Ethnicity	Quarter 4 (19-20)	Quarter 1 (20-21)	Quarter 2 (20-21)	Quarter 3 (20-21)
African American		56%	71%	82%
American Indian/Alaskan Native	All students received remote	70%	68%	85%
Asian	instruction because	63%	70%	78%
Hispanic	of school closures	64%	79%	86%
Other	due to COVID-19.	67%	75%	81%
White, Non-Hispanic		75%	83%	88%

Ρ	ercentage of Each Racial/Eth Retr	nic Subgroup Eligible fo rieved 02/23/21	or Gifted Education	
Racial Subgroup	17-18	18-19	19-20	20-21
African American	0.98%	1.17%	1.11%	1.07%
White, Non-Hispanic	6.41%	6.50%	6.27%	5.98%

Percentage of Each	Racial/Ethnic Subgroup Retrie	Identified for Except eved 02/23/21	ional Student Educa	tion (ESE)
Race/Ethnicity	Quarter 4 (19-20)	Quarter 1 (20-21)	Quarter 2 (20-21)	Quarter 3 (20-21)
African American	23%	22%	22%	22%
American Indian/Alaskan Native	*	8%	8%	8%
Asian	7%	9%	9%	8%
Hispanic	16%	16%	16%	16%
Other	17%	17%	17%	16%
White, Non-Hispanic	15%	14%	14%	14%
Disparities in	n Office Discipline Refer	rals – African America	an-White (Risk Ratio))*

Joint Plan – District Progress Update – Action Steps & Artifacts January 2021 - March 2021

	Retrie	eved 02/23/21		
	Quarter 4 (19-20)	Quarter 1 (20-21)	Quarter 2 (20-21)	Quarter 3 (20-21)
African American – White	2.08	2.78	2.13	1.88

* Risk ratio data should be interpreted with caution given that students were enrolled in varied instructional settings during the 2020-2021 academic year.

Dispariti	ies in Classroom Remova Retrie	ls – African American- eved 02/23/21	White (Risk Ratio)*	
	Quarter 4 (19-20)	Quarter 1 (20-21)	Quarter 2 (20-21)	Quarter 3 (20-21)
African American – White	2.57	2.88	2.39	2.38

*Risk ratio data should be interpreted with caution given that students were enrolled in varied instructional settings during the 2020-2021 academic year.

Racial/Ethnic Representation in the Alternative Disciplinary School (Alternative School for Education) Retrieved 02/23/21						
Retrieved 02/25/21 Race/Ethnicity Quarter 4 (19-20) Quarter 1 (20-21) Quarter 2 (20-21) Quarter 3 (20-21)						
African American	47%	33%	51%	77%		
Hispanic	13%	10%	5%	NA		
Other	6%	10%	5%	4%		
White, Non-Hispanic	34%	48%	38%	19%		

i-Ready Diagnostic Performance – Reading Percentage of Students Performing On or Above Grade Level (i-Ready Diagnostic Results Provided for Students Enrolled in the Brick & Mortar Setting Quarter 1 & Quarter 2)				
Racial Subgroup	Quarter 4 (19-20)	Quarter 1 (20-21)	Quarter 2 (20-21)	Quarter 3 (20-21)
African American	Dete net eveileble due te	25%	39%	NA – Diagnostic
White, Non-Hispanic	Data not available due to school closures.	44%	60%	not administered during Quarter 3

i-Ready Diagnostic Performance – Mathematics Percentage of Students Performing On or Above Grade Level (i-Ready Diagnostic Results Provided for Students Enrolled in the Brick & Mortar Setting Quarter 1 & Quarter 2)				
Racial Subgroup	Quarter 4 (19-20)	Quarter 1 (20-21)	Quarter 2 (20-21)	Quarter 3 (20-21)
African American	Data not available due to	28%	29%	NA – Diagnostic
White, Non-Hispanic	school closures.	37%	53%	not administered during Quarter 3

For the following tables: Each year, performance on Unit Assessments is analyzed in comparison to achievement on the statewide assessments in each subject area. While it depends on the grade level and subject area, typically a Unit Assessment Weighted Average score of between 55-65% correlates to a level 3 on the statewide assessment.

Unit Assessments – English Language Arts Percentage of Students Performing at 55%+ Retrieved 02/23/21				
Racial Subgroup	Quarter 4 (19-20)	Quarter 1 (20-21)	Quarter 2 (20-21)	Quarter 3 (20-21)
African American	Data not available due to	20%	28%	31%
White, Non-Hispanic	school closures.	45%	53%	57%

Unit Assessments – Combined Math (Math, Algebra 1 & Geometry) Percentage of Students Performing at 55%+ Retrieved 02/23/21				
Racial Subgroup	Quarter 4 (19-20)	Quarter 1 (20-21)	Quarter 2 (20-21)	Quarter 3 (20-21)
African American	Data not available due to	30%	27%	35%
White	school closures.	41%	47%	49%

Unit Assessments – Science & Biology Percentage of Students Performing at 55%+ Retrieved 02/23/21				
Racial Subgroup	Quarter 4 (19-20)	Quarter 1 (20-21)	Quarter 2 (20-21)	Quarter 3 (20-21)*
African American	Data not available due to	20%	26%	34%
White	school closures.	38%	43%	48%

Unit Assessments – Civics & US History Percentage of Students Performing at 55%+ Retrieved 02/23/21				
Racial Subgroup	Quarter 4 (19-20)	Quarter 1 (20-21)	Quarter 2 (20-21)	Quarter 3 (20-21)*
African American	Data not available due to	9%	13%	18%
White	school closures.	15%	18%	21%



Evidence of Progress Monitoring

School District of Indian River County #SDIRCStrongerTogether

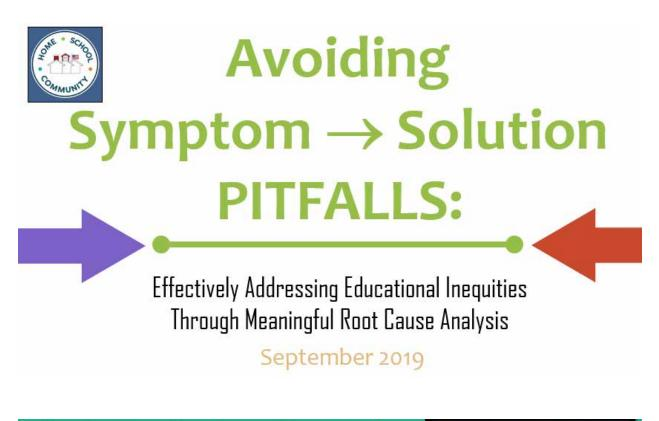
Date:	2/18/2021
School/Department:	Office of Strategic Planning and Support Services
Action Step # and Description: (If more than one action step is evidenced here, please include all action step #'s and a brief description of each.)	 Joint Plan Section VI – African American Student Achievement / Resource Allocation Action Step: Provide additional district problem solving and technical support to schools, as identified as needed through district data reviews, related to identified achievement and discipline disparities
Explanation of Evidence:	A Pre-Referral Checklist is used at each school site prior to parental consent for an ESE evaluation and the eligibility meeting. The Checklist includes rule-out factors that must be considered prior to an ESE evaluation and eligibility determination to ensure that there are not outside factors or extenuating circumstances contributing to the student's educational struggles. The checklist that was utilized in the past was updated August 2020 to include an

are onal e an additional rule-out factor that specifically states that culturally responsive strategies are being implemented within the classroom setting. Utilization of these strategies ensure students' struggles are not related to the lack of implementation of culturally responsive practices. The ESE Program Specialist who provides direct support and technical assistance for Cultural Responsiveness provided a training to all ESE Resource Specialists and School Psychologists regarding common characteristics of culturally diverse and culturally linguistic learners not typically recognized by teachers, and additionally, specific evidenced based culturally responsive strategies. This training was provided to the school psychologists on 10.20.20; 11.17.20; and 2.16.21, respectively. The training was provided to the ESE Resource Specialists on 10.14.20; 10.23.20; 11.18.20; 1.8.21; and 2.16.21. Additionally, the Interim Director of Exceptional Student Education provided a training on evidence based culturally responsive practices to all ESE resource specialists on September 23rd, between 12:30 and 1:30 pm. All trainings were provided via Microsoft Teams. The resource specialists were given a pre and post-test with the expectation to demonstrate a knowledge base of at least 80% or greater to demonstrate understanding of the content. Post test results revealed 100% of Resource Specialists met 80% or higher. The resource specialists were asked to keep written documented logs of pre-referral checklists which are being submitted on a monthly basis to the ESE Program Specialist for Cultural Responsiveness who reviews for fidelity.

Results of Action Taken:	The updated checklist is being utilized at all school sites before s student is evaluated for Exceptional Student Educational Services to ensure that culturally responsive strategies and practices are being implemented in the classroom setting. Additionally, trainings have been repeated to encourage mastery of the content. Post-tests confirm that staff are competent.
Reflection:	Our expectation is that given this revision of the checklist, trainings and technical assistance

around culturally responsive practices, over time we will see a significant reduction in overrepresentation for ESE eligibility in our minority subgroups, specifically, black males, and we will see a reduction in disparity and disproportionality in black male students identified as having a disability.

Clips of The Professional Development and Training Provided to ESE Staff



In education, there is a golden triangle of quantity, quality, and equity. You just can't ignore one, while strengthening others. -Sitaram Yechury

Equality



The assumption is that everyone benefits from the same supports. This is equal treatment.



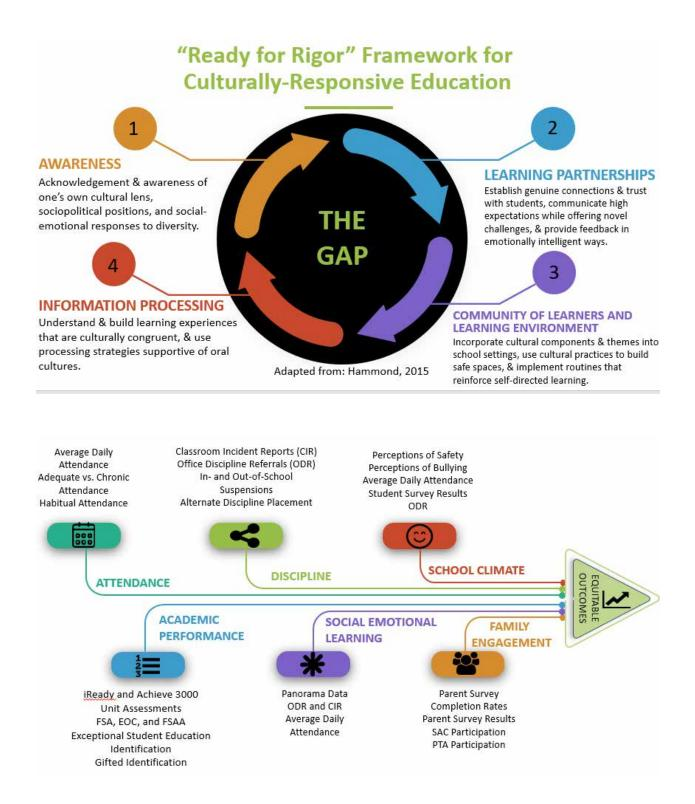
Equity

Everyone gets the supports they need (this is the concept of "affirmative action"), thus producing equity.



All 3 can see the game without supports or accommodations because the cause(s) of the inequity was addressed. The systemic barrier has been removed.





Ready for Rigor Framework COMPONENT 1: AWARENESS Strategy Crosswalk for Culturally Responsive & Inclusive School Settings				
Acknowledgement	& awareness of one's own cultural lens, sociopoli	itical positions, a	and social-emotional responses to diversity.	
Domain	Strategy	Marzano Element(s)	Source/Reference	
Academic Performance	Establish an understanding of the primary cultural archetypes and how they impact student learning and performance.	36, 52	Hollie (2 nd Ed.), 2018 Srinivasan, 2019	
Discipline & School Climate	Utilize the "Mindful Reflection" protocol developed by Dray and Wisneski (2011) to process through cross-cultural interactions with students.	56	Dray & Wisneski, 2011; Hammond, 2015	
Social Emotional Learning	Practice self-compassion, through conducting self- directed check-ins using the SPIRE Model of Whole- Being Wellness: Spiritual, Physical, Intellectual, Relational, Emotional.	55, 56	Stockman & Gray, 2018 https://wholebeinginstitute.com/self-care-coach- pt1-spire/	
School Climate	Conduct a self-assessment related to implicit bias.	55, 56	Project Implicit, 2001; https://implicit.harvard.edu/implicit/takeatest.htm	
School Climate	Create opportunities to expose one's self to cultural experiences which are reflective of one's student which he/she serves to learn more about alternate ways of interacting with the world.	36, 55, 56	Hammond, 2015	

	Strategy Crosswalk for Culturally Responsive & In	Construction of the second		
Establish genuine connections & trust with students, communicate high expectations while offering novel challenges, & provide feedbac in emotionally intelligent ways.				
Domain	Strategy	Marzano Element(s)	Source/Reference	
Academic Performance	Incorporate Universal Design for Learning principles into instruction, including student choice in modalities of responding to prompts or tasks, to increase connection with what they value.	47, 48, 49	Yeager, 2017 Hollie (2 rd Ed.), 2018 http://www.cast.org/	
Academic Performance & Social Emotional Learning	Cultivate understanding of the overall importance of validation and affirmation of students' backgrounds in culturally responsive approaches, including honoring the words that students bring from home.	36	Hollie {2 nd Ed.}, 2018	
Discipline	Provide students with opportunities to practice resolving conflicts peacefully, by having students rehearse being on opposite sides of a conflict while using reflective listening skills, identifying solutions to disputes, and engaging in positive self-expression.	30, 35	Stockman & Gray, 2018	
School Climate	Establish "welcoming rituals" on a daily basis for establishing consistency, equity in voice, respectful listening, student connection, and belonging.	4, 37	Srinivisan, 2019 Hollie (2 nd Ed.), 2018	
School Climate	Practice validating marginalized students through acknowledging the realities of inequity and how inequities have influenced the majority culture's perspectives on the behaviors of marginalized individuals, while communicating the resiliency of marginalized populations.	31, 37	Hammond, 2015	


Understand & build le	arning experiences that are culturally congruent, & use	processing strategies su	pportive of oral cultures.
Domain	Strategy	Marzano Element	Source/Reference
Academic Performance	Strategically incorporate "Brain Breaks" to which involves opportunities to reset the brain utilizing movement, music, or reflective practices, and supports increased storage of information in long-term memory.	27	Willis, 2016
Academic Performance	Provide explicit opportunities for student to practice metacognitive conversations about their own learning and the strategies they used when engaged in the learning process. Consider providing sentence frames as conversation starters.	13, 19, 31	Hammond, 2015
Academic Performance	Determine what students already know and gain understanding as to how they organized it in their schema, then create culturally based connections or "scalfolds" between the existing schema and the new content.	13, 15, 19	Hammond, 2015
Academic Performance	Create instructional conditions that stimulate neuron growth and myelination by giving work that is relevant and focused on problem solving. The brain must be stretched beyond its comfort zone to stimulate growth.	13, 15, 19	Hammond, 2015
scademic Performance	Plan instruction that deliberately moves students' brains through the three stages of information processing: input (information brain decides to pay attention to), elaboration (making information memorable and meaningful), and application (applying knew knowledge through deliberate practice and real life application).	10, 13, 15, 19	Hammond, 2015
ademic Performance &	Incorporate Project-Based Learning Opportunities into instruction to cultivate critical thinking skills through the	13,	Graeber, 2012





Big Picture

So why do we teach as if all our students are the same?





"Culturally responsive teachers have unequivocal faith in the human dignity and intellectual capabilities of their students." (Geneva Gay, 2000, pp. 43-44)










	Practices	Existing	Implement	Outcome or Change
The goal is to provide opportunity!	Socio-cultural consciousness	How are you influenced by Cultural differences?	Examine your way of thinking or current mindset	Recognize and confront biases
	Attitude	How do you feel about culturally diverse students?	An affirming attitude impacts student learning	Schools and classrooms become inclusive and diverse
	Commitment and Skills	ls your school role impacting diversity?	Confront barriers and develop skills for collaboration	Over time, schools will become more equitable
	Knowledge of Student's Life	How much do you really know about your students?	Teachers learning about a student's past experiences	Recognizes multiple perspectives
EQUALITY EQUITY REALITY				

Linguistically Diverse

Multicultural Literature and A Print-Rich Classroom

Literacy can serve as a springboard providing students with access to multicultural literature and books. Reading lessons involving multicultural literature then to lessons involving written responses about multicultural experiences. These reading and writing opportunities evoke a community of active learning inclusive of race, language and culture.



What that Looks Like in English or Reading Classroom...

> Ask students to share what happened to them on their way to school or about a particular event in their lives. Now, you have promoted cultural sensitivity. This prompt can be shifted to a writing activity.

High School teachers can include novels such as *Night*, by Elie Wiesel and learn about the Jewish culture and the Holocaust, or African-American culture from authors such as Zora Neale Hurston, who lived in Florida and is buried in close by Ft. Pierce.





REVISED PRE-REFERRAL CHECKLIST

Pre-Referral Documentation Checklist Required for <u>All Staffings K-12</u> (Except Gifted, HHB + SIP (IF INTERVENTIONS NOT NECESSARY))			
lexo	ept Gifted, HHB + SIP (Pin	ERVENTIONS NOT NECESSARY])	
Student Name	nt Name Grade		
ID#			
Parent Permission Signed	45 days	60 days	
	REQUIREM	NTS	
Parent Conference Notes a	nd Dates		
Parent Notification of Scree	NG (NG 457)		
Vision and Hearing Results			
Guided Observation Summa	ary Forms		
(1) Teacher RFA	A MARTINIA CO		
	tion as related to the are	a of concern	
Progress Monitoring Data			
Attendance for the year; at	tendance in intervention		
Documentation of parent o			
Problem solving pages inclu	iding meeting notes comp	oleted by MTSS team	
Report Card	2000 Markey Alexandra (1976)	15 705 Jan 1	
Evaluation reports, team su			
Release of Information form	n completed, if applicable		
SLD Consideration:			
understanding or in using language, ability to listen, speak, read, write, s to, dyslexia, dyscalculia, dysgraphia	spoken or written, that m spell, or do mathematics. / , or developmental aphasis / the result of a visual, hea	more of the basic learning processes involve ay manifest in significant difficulties affectir associated conditions may include, but are n a. A specific learning disability does not inclu ring, motor, intellectual, or emotional/beha al, or economic factors.	ng the ot limited ide
Parent Permission to Evaluate	e (obtained prior or at me	eeting)	
SLD Eligibility Summary Draft			
Graphic documentation of re	peated measures of achie	vement provided to parents	
		rategies accurately linked to the	
		level of intensity and fidelity	\sim
(teams are to utilize the CR S	trategy crosswalk)		$\left(\right)$
			0



Evidence of Progress Monitoring

School District of Indian River County #SDIRCStrongerTogether

Date:	2/18/2021
School/Department:	Office of Strategic Planning and Support Services
Action Step # and Description: (If more than one action step is evidenced here, please include all action step #'s and a brief description of each.)	identifying gifted students from underrepresented populations
Explanation of Evidence:	The Gifted Characteristics Checklist it used at each school site as part of the screening process and evaluation for gifted eligibility. The former Gifted Characteristics Checklist was thoroughly revised to reflect characteristics commonly seen in students who are gifted, who may be viewed by teachers in a negative or problematic manner. Some examples include: disagreeing with peers and teachers; having difficulty moving from a preferred topic to a non-preferred topic; may be perceived as overreactive or emotional; not concerned with "fitting in" with peers; produces work samples that are not reflective of potential; etc Additionally, the revised checklist is more culturally and linguistically sensitive and responsive. Characteristics that may have been perceived as culturally loaded were removed and characteristics that have shown to be free of cultural bias and more culturally sensitive were added. The ESE Program Specialist for Cultural Responsiveness and Gifted Services provided multiple and repeated trainings to both the School Psychologists, Teachers of the Gifted, and the ESE Resource Specialists. School Psychologists were provided the training and/or technical assistance on 10.20.20; 11.17.20; 12.1.20; 12.1.5.20; and 2.16.21, respectively, via Microsoft Teams. Training and technical assistance were provided to the ESE Resource Specialists on 12.15.20; 1.8.20; and 2.16.21 via Microsoft Teams. Training and technical assistance were provided to the ESE Resource Specialists on 12.15.20; 1.8.20; and 2.16.21 via Microsoft Teams. The revised Gifted Characteristics Checklist was uploaded into FOCUS for immediate use on 1.12.21. Lastly, the IQ cut-off score for Plan B Gifted Eligibility was reduced from 119 to 115 in order to increase gifted eligibility in underrepresented subgroups, including culturally and linguistically diverse students. Culturally diverse students are defined as those who are being reared in any group that differs significantly in

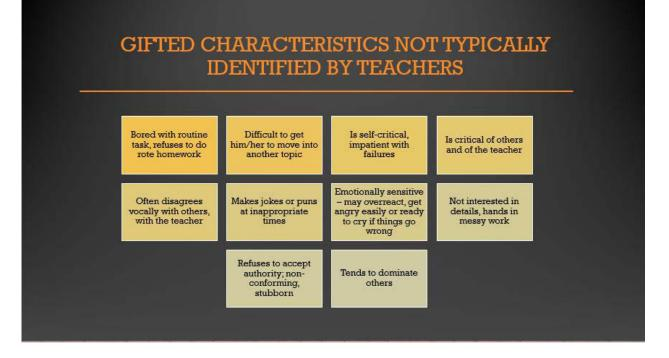
values and attitudes from the dominant culture. To qualify for the Option B Plan, the student must either be identified as having economic disadvantage (free or reduced lunch candidates) or identified as one of the 4 categories of English Language Learners (ELL). Students who fall under the Plan B Option are now required to meet an IQ of 115 (reduced from 119) on a standard full battery test of Intelligence, as oppose to meeting the original Plan A Eligibility Option IQ cut-off score of 130. This is a one standard deviation difference (15pts). This is in place to control for unearned disadvantage such as economic disadvantage, lack of exposure, and language barriers. Furthermore, it provides equitable opportunities regarding eligibility, services, and programming. **Results of Action** The updated checklist is now being utilized at all school sites. Pertinent ESE staff have been Taken: repeatedly trained to promote increased understanding and effective implementation. Administrators have been notified of the changes and revisions on October 15th, 2020. School Psychologists are currently disseminating training to pertinent school-based staff at their school sites. Written and electronic documentation logs are collected by the ESE Program Specialist for Cultural Responsiveness and Gifted Services for monthly review. **Reflection:** We hypothesize that with the changes and revisions that have been made, we will see increased gifted eligibility in our underrepresented populations, including culturally and linguistically diverse students, especially our black student population.



WHO ARE THE 'CULTURALLY AND LINGUISTICALLY DIVERSE'? "Culturally diverse students : those being reared in any group that differs significantly in values and attitudes from the dominant culture."

(Barbara Clark, Growing Up Gifted, p. 499.)

Culturally and linguistically diverse (CLD) students who are gifted need to be provided opportunities to develop their gifted talents as others that have been deemed gifted learners.

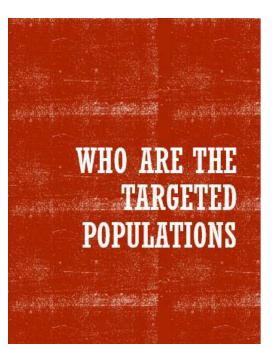


CULTURALLY AND LINGUISTICALLY DIVERSE GIFTED STUDENTS


Acquire language with ease and rapidity	
Set high standards for themselves	
Use creative ability in problem solving	
Demonstrate strong leadership skills in their own culture	
Show abilities in fine or practical arts	
Have a richness in imagination and informal language	
Easily adapt to new situations	
Self-directed	



DISTRICT PLAN TO INCREASE PARTICIPATION OF UNDERREPRESENTED STUDENTS IN THE PROGRAM FOR STUDENTS WHO ARE GIFTED



- LY: K 12 grade ELL students enrolled in classes specifically designed for ELL students.
- LP = K 12 grade ELL students for whom the reading/writing test is pending
- LF = K 12 grade former ELL students who exited the program within the last two years
- Students whose primary language spoken in the home is other than English (as indicated on their initial registration form) whose score on a test of English proficiency indicates a CALP level of fluent, but only within the first two years of being enrolled in a classroom where instruction is delivered primarily in English
- Low SES as defined as students who are eligible for the government-subsidized free or reduced lunch program.



A student is eligible for special instructional programs for the gifted under Plan B from kindergarten through grade 12, if the student demonstrates:

The need for a special program as indicated by one or more of the following statements checked in the referral paperwork.

- Ability above regular class curricula
- Interest far advanced for regular classwork
- Social maturity above classmates
- Needs stimulation of advanced program
- A majority of characteristics of gifted students according to a standard scale or checklist completed by at least one of the student's teachers. Please see forms included below.
- Above average intellectual development as measured by an intelligence quotient of 115 or above on an individually administered standardized test of intelligence.

UPDATED GIFTED CHARACTERISTICS CHECKLIST

Please read through, and mark with an X as appropriate, the following list of behaviors in the areas of creativity, leadership, motivation, and learning that are associated with gifted learners.

- 1. Demonstrates strong leadership skills in their own culture
- 2. Has an expanded vocabulary
- 3. Becomes deeply involved with topics or problems
- 4. Often turns in work that is inconsistent with ability level; may hand in messy work
- 5. Will attempt the challenge of new and different topics
- 6. Often disagrees vocally with others, possibly including the teacher
- 7. Asks many questions to gain a deeper understanding
- 8. Is resourceful; tries to reason things out independently and in ingenious ways
- 9. Transfers learning to new situations
- 10. Eagerly shares ideas or discoveries
- 11. Can be perfectionistic
- 12. Becomes bored with routine tasks; is reluctant to do rote work
- 13. Acquires languages with ease and rapidity

- 14. Is self-critical and can be impatient with own failures
- 15. Demonstrates idealism and sense of justice at an earlier age than peers
- 16. Does not mind being different from peers
- 17. Displays intense concentration in areas of interest
- 18. Is a "self-starter"; needs little external motivation
- 19. Expresses ideas well
- 20. Generates many ideas or solutions to problems
- 21. Displays a richness in imagery and language
- 22. Displays originality
- 23. Has a vivid imagination
- 24. Demonstrates ability to express feelings and emotions
- 25. Can give directions clearly and effectively
- 26. Is able to see and consider the perspective of others
- 27. Carries responsibility well
- 28. Initiates activities
- 29. Has the ability to think logically
- 30. Demonstrates resiliency, or the ability to cope, when presented with challenging circumstances
- 31. Has the ability to take on adult roles at home, such as managing the household and supervising siblings, (may negatively impact school attendance and achievement)
- 32. Has a strong sense of self, pride, and/or worth
- 33. Is critical of others which may include adults in authority (i.e., teachers, parents, coaches, etc.)
- 34. Makes jokes or puns at inappropriate times
- 35. Can be emotionally sensitive, anger easily, and/or be over-reactive
- 36. Can be non-conforming or stubborn
- 37. Uses creative abilities in problem solving
- 38. Rapidly processes information in complex ways
- 39. Is observant
- 40. Is excited about new ideas
- 41. Tries to adapt or improve things

- 42. Has an excellent memory
- 43. Is able to retain more information with less repetition
- 44. Foresees consequences and implications of decisions
- 45. Likes structure
- 46. Is self-confident
- 47. Is persistent about areas of passion
- 48. Exhibits creative and inventive expression (I.e., various art forms)
- 49. Has the ability to take novel information and make connections with previously learned material
- 50. Is difficult to get him/her to move from a desired topic of interest to a less desired topic

Scoring Rubric

25 or more endorsed/51%-100%=3pts

16-25 endorsed/31%-50%=2pt

15 endorsed or less/0-30%=0pt

UPDATES UPLOADED IN RESOURCE SPECIALIST TEAMS FOLDER FOR REVIEW

Updates regarding gifted eligibility:

- The new IQ cutoff score for PLAN B ELIGIBILITY (only) is now 115 as opposed to 119. I will update the power point trainings accordingly.
- Any student that that falls into the Plan B option/category, who has been tested within THIS CURRENT SCHOOL YEAR and earned an IQ score of at least 115, should have a new eligibility meeting scheduled.
- I worked with a team of school psychologists to update/revise the gifted characteristic checklist. It was adjusted to be more culturally and linguistically sensitive and responsive. It now also includes characteristics less commonly recognized by teachers, but through research and evidence, are shown to be characteristics commonly seen in students who are gifted. It has been approved and is ready for use. RS's, we will hold a training with you specific to the new checklist and answer any questions you may have. (A huge thanks to Traci McGough and Jennifer Oseroff)!

Procedural updates on the Plan B students who have met the new 115 cut-off score this school year:

- A meeting is to be scheduled for Plan B students that now meet eligibility with the new 115 IQ cut-off score.
- A new consent must be obtained since a meeting was already held and students were originally DNQ'd.
- No additional testing is required as the previous testing is still current and valid.
- A new eligibility discussion is to be held, and development of an Educational Plan is to be completed.
- This can all be done a one meeting. Please call parents to schedule meeting and provide appropriate PWN.



Evidence of Progress Monitoring

School District of Indian River County #SDIRCStrongerTogether

Date:	2/18/2021
School/Department:	Office of Strategic Planning and Support Services
Action Step # and Description: (If more than one action step is evidenced here, please include all action step #'s and a brief description of each.)	 Joint Plan Section VI – African American Student Achievement / Resource Allocation Action Steps: Revise the "Checklist of Gifted Characteristics" to include characteristics that assist in identifying gifted students from underrepresented populations. Provide professional development and technical support related to revisions to the "Checklist of Gifted Characteristics" and revised Gifted "Plan B criteria"

Explanation of Evidence:

Procedures for the provision Indian River (IR) Multi- Tiered System of Supports (MTSS) Tier 2 Enrichment Support Services have been developed to assist in meeting the academic needs of students who could benefit from supplemental enrichment supports through the IR MTSS framework. Elementary schools who should consider integrating these supports into their Multi-Tiered System of Supports framework are those in which a chronic underrepresentation of students found eligible for gifted services has been identified. This school year, five schools have been identified with chronic underrepresentation. They are Vero Beach Elementary, Pelican Island Elementary, Dodgertown elementary School, Sebastian Elementary School, and Fellsmere Elementary School. The Tier 2 enrichment support services are designed with the intent to increase the probability that additional students are identified for gifted services within the school, with the school's responsibility for identifying students in need of gifted services remaining the same. The enrichment support services will be provided during the block of time that gifted services are provided at the assigned school and within time frames identified as appropriate by the school and will be provided by a gifted-endorsed teacher. This scheduling provides the additional benefit by providing students already in the gifted program, along with high achieving peers, increased accelerated cooperative learning opportunities and time for peer interaction. A list of Fall iReady scores for students scoring 83% or higher in math or reading were disseminated to schools on October 15th, 2021. This, along with other considerations outlined in the directions (can be viewed in the evidence and artifacts section) should be reviewed when determining which students would likely benefit from the enrichment programming. The ESE Program Specialist for Cultural Responsiveness and Gifted Services has provided multiple and repeated trainings to both the School Psychologists, Teachers of the Gifted, and the ESE Resource Specialists. School Psychologists were provided the training and/or technical assistance on 10.20.20; 11.17.20; and 2.16.21, respectively. Training and technical assistance were provided to the ESE

Resource Specialists on 10.14.20; 11.18.20; 1.8.21; 2.16.21. These trainings were provided via Microsoft Teams.

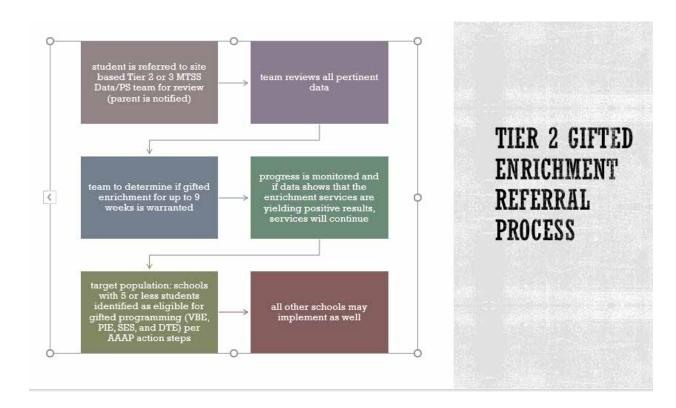
Results of Action
Taken:As a result of the list of students with iReady scores at or above the 83rd % being
disseminated to schools, identification and notification to schools with significant
underrepresentation, and explicit and repeated training provided to pertinent staff,
students who may not have qualified for gifted services under traditional eligibility
requirements are now benefitting from gifted enrichment services provided by a teacher
who is gifted endorsed.

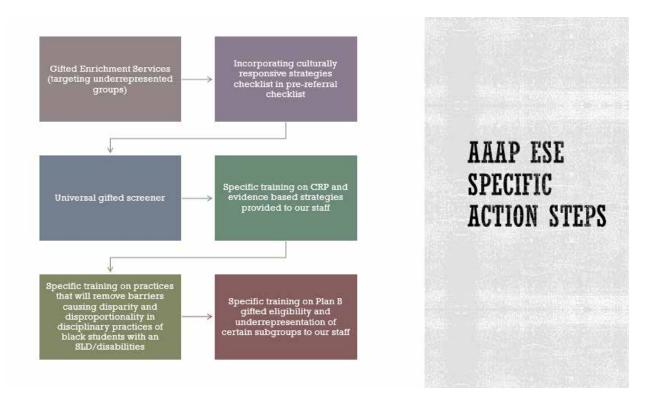
Reflection:It is hypothesized that schools with underrepresented populations, especially including
students who are culturally and linguistically diverse, will have increased opportunity for
gifted enrichment services.

TRAINING AND PD SNAP SHOTS

TIER 2 GIFTED ENRICHMENT REFERRALS-POTENTIAL CANDIDATES

- those scoring higher than the 83rd % on Iready diagnostic, but did not meet gifted screening criteria
- 4th-6th graders scoring a level 4 or 5 on FSA, but did not meet gifted screening criteria
- students referred by teachers that show evidence of being a student who would benefit from gifted enrichment services and more rigor





GIFTED ENRICHMENT INSTRUCTONS AND LOG



School District of Indian River County Indian River Multi-Tiered System of Supports

Tier 2 Enrichment Support Services – Referral and Implementation Procedures



Procedures for the provision IR MTSS Tier 2 Enrichment Support Services have been developed to assist in meeting the academic needs of students who could benefit from supplemental enrichment supports through the IR MTSS framework. Elementary schools who may consider integrating these supports into their Multi-Tiered System of Supports framework are those in which a chronic underrepresentation in students found eligible for gifted services has been identified. The Tier 2 enrichment support services are designed with the intent to increase the probability that additional students are identified for gifted services within the school, with the school's responsibility for identifying students in need of gifted services are provided at the assigned school and within time frames identified as appropriate by the school, and will be provided by an gifted-endorsed teacher. This scheduling provides the additional benefit by providing students already in the gifted program and high achieving peers increased, accelerated cooperative learning opportunities and time for peer interaction.

1. Schools identified to received formalized, district-supported Tier 2 Enrichment Services meet the following criteria:

- a. During the two previous academic years, the total school gifted population (grades K-5) has been 10 or less students, and
- b. During the first day of the current academic year, the total school gifted population is five (5) or less students (K-5)
- 2. Schools identified using these criteria through a district-level review process by the Program Specialist for Psychological and Gifted Services at the beginning of the academic year, will be notified via written notice that they may want to integrate these supports into their multi-tiered framework.
- 3. After the school receives their notification of the option of supporting IR MTSS Tier 2 Enrichment Services within their school setting, a committee review of student data for grades K-5 will be conducted to identify potential candidates for enrichment support services. This committee should, at a minimum, contain the following members: school-based administrator, ESE resource specialist, and school psychologist.
- 4. The review process should occur twice a year (once at the beginning of each school semester). The review process of student data should consider, but is not limited to, the following elements: previous FSA scores, district unit test scores, iReady scores, student grades, classroom assessment data, previous consideration for gifted eligibility, teacher report of need for enrichment services. Please see Worksheet for Enrichment Support Services for documentation of this review process.
- 5. Based upon this review process, students demonstrating the strongest overall need for enrichment support services should be identified. The number of available student seats for IR MTSS Tier 2 Enrichment Support Services will be determined based upon the existing population of students receiving gifted services and can be calculated using the following formula:

The number of students receiving gifted services + the number of student seats for enrichment support services = 8 students.

- 6. Following the committee identification of students for enrichment support services, the school-based ESE Resource Specialist will send the Parent Notice for IR MTSS Tier 2 Enrichment Support Services to the student's parents/guardians. This notice will explain the purposes, delivery method, and timeframes of the enrichment support services to be provided. This notice will clearly outline to parents that the enrichment support services are offered on a 9-week to semester basis. Notice for enrichment support services will be sent out at the beginning of each semester, as the identified students may change based upon committee review, upon identification of a student need to benefit from core instruction and supports in his/her general education classroom, and also to increase the availability of this opportunity to additional students who may benefit within the overall school population.
- 7. While students are receiving enrichment support services, the school reserves the right to make adjustments to the student's receipt of the support services based upon any academic concerns identified as related to the student's non-participation in core instruction as a result of participation in Tier 2 enrichment support services programming. If it is determined through committee review that it is in the best interest of a student's educational progress and development to discontinue these supports, this determination will be discussed with the student's parent/guardian to identify the best method of transition back into core instruction in the general education classroom during the enrichment support services block.
- 8. Students will not be expected to make up work that occurred in their general education classroom, while in attendance in the enrichment support services block. Any specific questions or concerns parents/guardians may have related to student performance during the enrichment support services block may be addressed by contacting the student's teacher for the enrichment support services block.



School District of Indian River County Indian River Multi-Tiered System of Supports

Tier 2 Enrichment Support Services – Worksheet for Enrichment Support Services

Student	Grade Level	FSA Reading	FSA Math	Reading iReady	Math iReady	Reading Unit Tests (Avg)	Math Unit Tests (Avg)	Grades	Other

GIFTED ENRICHMENT SCHOOL EXAMPLE 2020-21 LOG- REDACTED



Enrichment Support T2/ DTE

STUDENT	GR.	11-9-20	11-16-20	11-23-20	11-30-20
MW -	1st	x	x	No School	Х
CP-	1st	x	x	No School	x
DM	2nd	x	x	No School	х
ZC	2nd	x	x	No School	х
JA	2 nd	x	x	No School	x
SQ	2nd		x	No School	x
JG	4th	x	x	No School	х

GIFTED ENRICHMENT SERVICES- EXAMPLE MATERIALS

Teaching Resources (comprehensive but not exhaustive)

for 2020-2021 Enrichment Support w/ Gifted

Beth Lieberman; SDIRC; ESE Gifted Resource K-12

ELA:

Active Questioning; Nancy Johnson

Mindanderings; Bob Stanish

Brainstorms CODE.Org

Brittanica BrainBusters

Scholastic.com

Thesuburbanmom.com; escape rooms (based on literature)

TECHNOLOGY and Computer Skills

Code.Org \ Computer Science Fundamentals

CODE.Org

LOGIC AND PROBLEM SOLVING

Masterminds Math; Opie and McAvin

Enhancing Independent Problem Solving in Math; Hresko and Herron

Co-Operative Learning, Thinking and Problem Solving; Sonnenberg and Windsor

Puzzle It! Logic Puzzles, Challenges, and Tricks; Moshe Levy

WooJr.com

Chesskid.com

Kidchess.com

YouTube/RubeGoldberg

SCIENCES and SOCIAL STUDIES

Visual Thinking Strategies; Philip Yenawine

Smithsonianeducation.org/si.edu/openaccess

www.kids.nationalgeographic.com

Spaceplace.nasa.gov

www.youtube.com/user/ScienceChannel



Joint Plan Explanation of Artifacts for Action Steps

School District of Indian River County #SDIRCStrongerTogether

Date:	2/22/2021
Office/Department(s)	: Office of Human Capital and Operations
Report generated by:	Beth Hofer, Director of Recruitment, Retention, and Professional Practices
Action Step:	 Joint Plan Section VI – African American Student Achievement / Resource Allocation Action Step: Require that all out-of-school suspensions are approved by the principal's supervisor prior to assigning an out-of-school suspension to a student.
Explanation of Evidence:	In an effort to provide alternatives to out-of-school suspension, all principals are required to submit a Student Suspension Form to the Deputy Superintendent for approval. Once approved, the school may move forward with the suspension. All other forms of alternative methods should be discussed prior unless it is a major discipline incident. Attached are examples of submitted suspension approval forms along with a sampling of emails from Mr. Scott Bass, Deputy Superintendent, showing approval of suspension.
Results of Action Taken:	As a result, schools are using ALTOSS (Alternative to Out of School Suspension) Program instead of out-of-school suspensions when possible. ALTOSS provides students the opportunity to complete their work in a safe, structured and educational experience. This program allows students the opportunity to avoid falling behind and also stresses the importance of making a student's education a priority.

Reflection/Next Steps: All school administrative teams will continue to build positive relationships with all students and families so that the appropriate resources and support are available at all times. Alternatives to out-of-school suspensions will continue to be a priority. When absolutely necessary, administrators will seek guidance and approval for an out-of-school suspension.



Date
02/17/2021
Grade
8
Number of days
5



School		

Alternate Center for Education

Student's Name

Dates of suspension

5

Date 02/11/2021 Grade 12 Number of days

Reason for Request

During the 2nd block transition and were having a mutual verbal exchange for approximately 20 seconds, which led to the rushing to attack the second second



School	Date
Osceola Magnet	01/10/2021
Student's Name	Grade
	5
Dates of suspension	Number of days
2/11/21-11/16/21-11/17/21	3

Reason for Request

vas found to be guilty of a bullying allegation. There is evidence of cyberbullying and verbal bullying in class. The bullying has been happening for over a month. The bullying is so severe that the parents mother has been keeping the student home in hopes that the verbal abuse would reside to no prevail.



Date

Grade

2-9-21

Number of days

10

School VBHS

Student's Name



Dates of suspension

2-10 -> 2 -25

Reason for Request

Student was messing around at the bell and flicked a lighter and burned a students hair IN A: SMAIL area. NOT intentional they are friends but A very serious UN SAFE act. Both parents were contacted and NO Changes were pressed by victim. Student WAS Violated due to VOP - Transported TO DJJ. Oreg



School	Date
Sebastian River Middle	02/17/2021
Student's Name	Grade
	8
Dates of suspension	Number of days
2/18, 2/19, 2/22, 2/23, 2/24/21	5
Reason for Request	



School	Date
Sebastian River Middle	02/17/2021
Student's Name	Grade
	8
Dates of suspension	Number of days
2/18, 2/19, 2/22, 2/23, 2/24/21	5

Student Suspensio	n Form
School	Date
Student's Name	02/17/2021 Grade
Dates of suspension 2/18, 2/19, 2/22, 2/23, 2/24/21	Number of days

Reason for Request



School	Date
Sebastian River Middle	02/17/2021
Student's Name	Grade
	8
Dates of suspension	Number of days
2/18, 2/19, 2/22, 2/23, 2/24/21	5
Reason for Request	

Hofer, Beth

From: Sent: To: Subject: Bass, Scott Friday, February 12, 2021 9:15 AM Hofer, Beth; Correa, Marie-Solange FW: GMS OSS Approval

approved

Scott Bass Deputy Superintendent School District of Indian River County 6500 57th Street Vero Beach, FL 32967 772-564-3075 Scott.bass@indianriverschools.org

www.indianriverschools.org

From: Jones, Tosha <TOSHA.Jones@indianriverschools.org> Sent: Thursday, February 11, 2021 6:48 PM To: Bass, Scott <Scott.Bass@indianriverschools.org> Subject: GMS OSS Approval

Name of student:

Description of the incident:

was skipping class. The bell rang for class change and he was located in the 1300 Math Building coming out of the Bathroom. The Math Coach was directing him to go to the Discipline Office as he heard a radio call that he was MIA. While directing the provide the office he pushed Mr. Schwenger and used obscene profanity towards him in ear shot of other students and staff members.

ESE Status: n/a

Number of total days suspended during the current school year 0

Other students involved and their consequences n/a Etc.



Tosha Jones, Principal Gifford Middle School 772-564-3607(Office) 772-321-3891(Cell) Tosha.Jones@indianriverschools.org TOGETHER WE MAKE OUR SCHOOL A SUCCESS

Under Florida law, e-mail addresses are public records. If you do not want your e-mail address released in response to a public records request, do not send electronic mail to this entity. Instead, contact this office by phone or in writing. This communication may contain privileged and confidential information intended only for the addressee(s) named above. If you are not the intended recipient, you are hereby notified that any review, dissemination, distribution or duplication of this communication is strictly prohibited. If you are not the intended recipient, please notify the sender by reply email and destroy all copies of the original message. The School Board of Indian River County, Florida expressly prohibits bullying, including cyberbullying, by or towards any student or employee. See Policy 5517.01: Bullying and Harassment for additional information.



School VBHS

Student's Name

Contraction of the local division of the loc	and the second se	
	and and a second se	
1		

Dates of suspension

1-29 2-3-21

Date 28-21

Grade

Number of days

Reason for Request

Fight ON Compus before 15 bell. Campus disruption and disrepath 1 Attitude and language. How to be detained by 'SRO Jays Greg Al


Student Suspension Form School Vero Brach High School Date 28/21 Student's Name Grade Dates of suspension Number of days return 2/16 monday Reason for Request initiated a fight on compus at 7:10 a.m. stated that he and Student exchanged Social media "communications the night before that led to the fight.

School	Date
Alternate Center for Education	01/28/2021
Student's Name	Grade
	8
Dates of suspension	Number of days
1/27, 1/28 & 1/29	3

Reason for Request

The student entered class, we went through our class preliminaries, and students were assic tasks to complete. Three students started their assignment and the student in question went sleep. One student completed his assignment and asked if he could wake her and I gave permission. The student was not able to wake her so he went to his seat, after some time, st up and started a heated conversation with the student who tried to wake her. She approache and threw his binder and work materials to the ground and got in his face. Mr. Smith entered classroom and stood between them preventing an outright altercation, she continued to curs him while pushing desks and chairs around the classroom. The then took a chair from the computer desk and smashed it on the floor. At this time the deputy was called in for assistan she walked out of the classroom. vThe student entered class, we went through our class preliminaries, and students were assigned tasks to complete. Three students started their assignment and the student in question went to sleep. One student completed his assignment asked if he could wake her and I gave permission. The student was not able to wake her so went to his seat. after some time, she got up and started a heated conversation with the stuc who tried to wake her. She approached him and threw his binder and work materials to the o and got in his face. Mr. Smith entered the classroom and stood between them preventing an outright altercation, she continued to curse at him while pushing desks and chairs around the classroom. The then took a chair from the computer desk and smashed it on the floor. At this the deputy was called in for assistance and she walked out of the classroom. The student en class, we went through our class preliminaries, and students were assigned tasks to complet Three students started their assignment and the student in question went to sleep. One stud completed his assignment and asked if he could wake her and I gave permission. The stude not able to wake her so he went to his seat. after some time, she got up and started a heater

From: Brown, Dariyall <<u>Dariyall.Brown@indianriverschools.org</u>> Sent: Tuesday, January 26, 2021 2:53 PM To: Brown, Dariyall <<u>Dariyall.Brown@indianriverschools.org</u>> Subject: Property Damage pic 2





School	Date
Vero Beach Elementary	01/14/2021
Student's Name	Grade
	1
Dates of suspension	Number of days
01/15/2021	1

Reason for Request

Student has had multiple physical aggressions toward staff members within the week. While trying to maintain student safety, the assistant principal was kicked in the leg resulting in a 3 inch bruise. Student pulled the hair of the behavior tech assigned to the classroom and would not let go. Student slammed behavior tech's arm in the door, resulting in injury that prompted immediate attention at a doctor's office.

Student is a kindergarten student but the drop down would not allow for that selection.

Lyndsey Matheny, Principal, contacted Mr. Scott Bass prior to the implementing the suspension.



School Ve	ro B	each High Sc	hool	
Student's Na	ame 📢			
Dates of sus	spensio	n		
1/12/21	-	1/14/21		

1/18	121
Grade	10+h
	er of days

Reason for Request

stole another student's iphone while it was on the gym floor during class. then ditched the phone in the bleachers while students were being searched. - Video confirms incident. - changed to OSS because student refused to attend. Confirmed by guardian on 1/12/21.



School	Date
Vero Beach Elementary	01/07/2021
Student's Name	Grade
	4
Dates of suspension	Number of days
01/08/2021	1

Reason for Request

Student had two knives on campus on 1/7/2021. Student showed the knives to another student at car pick up at approximately 3:40 pm. After the teacher was notified, she was able to verify that the student did have two knives. Aunt came into the school to discuss and verified that the two knives were from the home.

Lyndsey Matheny, Principal, contacted Mr. Scott Bass prior to the implementing the suspension.



School VBHS

Student's Name



Dates of suspension


1/6- 1/12

Date Grade

Number of days

S

Reason for Request



Hofer, Beth

From: Sent: To: Cc: Subject: Bass, Scott Thursday, January 28, 2021 12:17 PM Brown, Dariyall Correa, Marie-Solange; Hofer, Beth RE: Property Damage pic 2

Approved

Scott Bass Deputy Superintendent School District of Indian River County 6500 57th Street Vero Beach, FL 32967 772-564-3075 <u>Scott.bass@indianriverschools.org</u>

www.indianriverschools.org

From: Brown, Dariyall <Dariyall.Brown@indianriverschools.org> Sent: Thursday, January 28, 2021 8:55 AM To: Bass, Scott <Scott.Bass@indianriverschools.org> Cc: Correa, Marie-Solange <MarieSolange.Correa@indianriverschools.org> Subject: Fw: Property Damage pic 2

Hofer, Beth

From: Sent: To: Subject: Attachments: Bass, Scott Thursday, January 28, 2021 12:25 PM Hofer, Beth; Correa, Marie-Solange FW: doc03340320210128081545.pdf

approved

Scott Bass Deputy Superintendent School District of Indian River County 6500 57th Street Vero Beach, FL 32967 772-564-3075 Scott.bass@indianriverschools.org

www.indianriverschools.org

-----Original Message-----

From: Ahrens, Greg <GREG.Ahrens@indianriverschools.org> Sent: Thursday, January 28, 2021 8:23 AM To: Bass, Scott <Scott.Bass@indianriverschools.org> Cc: O'Keefe, Shawn <Shawn.Okeefe@indianriverschools.org> Subject: FW:

-----Original Message-----From: SDIRC Xerox <sdircxerox@indianriverschools.org> Sent: Thursday, January 28, 2021 8:16 AM To: Ahrens, Greg <GREG.Ahrens@indianriverschools.org> Subject:

Scanned Document Attached.

Sent from a Kyocera Copier

Under Florida law, e-mail addresses are public records. If you do not want your e-mail address released in response to a public records request, do not send electronic mail to this entity. Instead, contact this office by phone or in writing. This communication may contain privileged and confidential information intended only for the addressee(s) named above. If you are not the intended recipient, you are hereby notified that any review, dissemination, distribution or duplication of this communication is strictly prohibited. If you are not the intended recipient, please notify the sender by reply email and destroy all copies of the original message. The School Board of Indian River County, Florida expressly prohibits bullying, including cyberbullying, by or towards any student or employee. See Policy 5517.01: Bullying and Harassment for additional information.



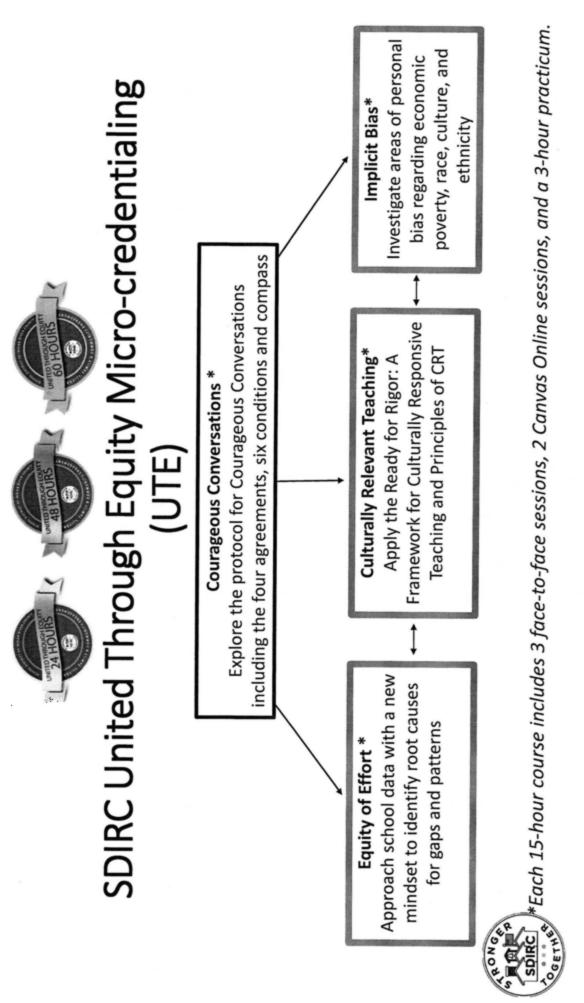
Joint Plan Explanation of Artifacts for Action Steps


School District of Indian River County #SDIRCStrongerTogether

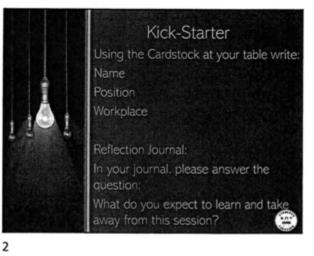
Date:	2/19/2021
Office/Department(s): Office of Curriculum & Instruction Department of Educator Quality
Report generated by	: Colleen H. Lord, Ed.D., Terri Beckham, and Deborah Long, Ed.D.
Action Step (please include the description provideo in the District Progre Update Joint Plan):	
Explanation of Evidence:	The attached evidence documents the United Through Equity (UTE) Framework which includes a practicum and four courses – Courageous Conversations, Equity of Effort, Culturally Relevant Teaching, and Implicit Bias. The attached evidence includes the Framework and the face-to-face and online course content for Courageous Conversations. Courageous Conversations is the first course in the 60-hour UTE micro-credential. The attached evidence documents the attendance and content delivered at the January 13, 2021 and February 17, 2021, Courageous Conversations professional learning for principals and assistant principals. The agendas, rosters, and pictures document the dates and participants of the training. The PD materials for the Courageous Conversations professional development verify the content delivered to the administrators and the online component of United Through Equity via Canvas, our Learning Management System. The participant feedback from those attending Courageous Conversations provides insight into the relevance and quality of the content delivered in the sessions.
Results of Action Taken:	The United Through Equity Framework was created beginning October 2, 2020 and the most recent session held on February 16, 2021. The team consists of professional development specialists, Director of Educator Quality, and Coordinator of Equity, Family, and Community Engagement. Courageous Conversations, a five-session course, has been fully developed. Courageous Conversations includes three face-to-face (six hours) and two online sessions (6 hours) conducted and documented in Canvas. Twenty-three principals and thirty-four assistant principals attended the Courageous Conversations Sessions. (100% of administration in attendance) The school administrators have also completed two Courageous Conversations modules online in Canvas as part of the course. Principals and assistant principals had several opportunities to reflect on their own beliefs, values, and

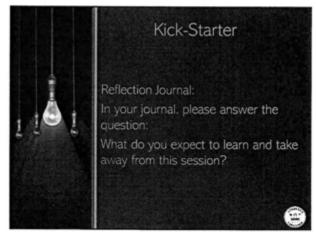
actions and related it to their position as school leaders. They did this both in their reflection journal and in groups with their colleagues.


Reflection/Next Steps: The UTE Framework provides a robust, systemic professional development on equity. The Departments of Educator Quality and Equity and Family & Community Engagement will review the feedback from the sessions delivered and make necessary revisions. The Culturally Responsive Teaching coursework will be completed and ready for delivery in the summer and 2021-22 school year. Additional sessions will be delivered in the fourth quarter of the 2020-21 school year to district and school administrators. The Departments of Educator Quality and Equity and Family & Community Engagement will review the feedback and make revisions as necessary for future professional development. By the end of three calendar school years, it is our goal to have trained 100% of the employees within the School District of Indian River County in this UTE micro-credentialing.













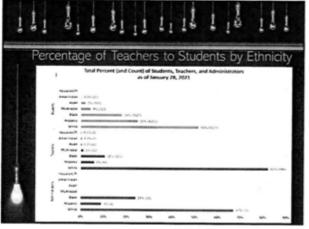









































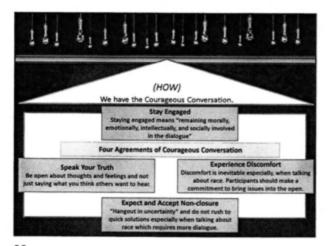


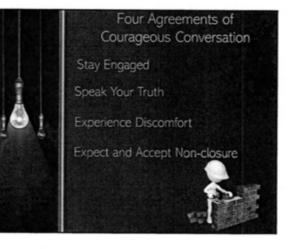


















conversation, and the problem being addressed.

26



Six Conditions of **Courageous** Conversations

Establish Racial Context


Develop Understanding of Race

Monitor the Parameters of the Conversation

Establish agreement of working definition of race

Examine the presence and role of

Whiteness



28

Moving Forward

After today's session,

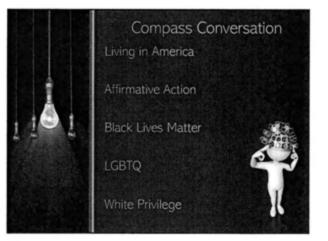
workspace tomorrow?

how will YOU be


walk into your


30

different when you













31



















Condition 1: Establish Racial Context



How does my own race impact me personally, locally, and immediately?

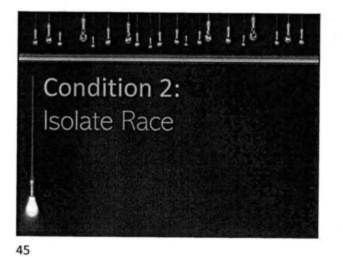


42

How much is your life impacted by race?



43




1 2 1 8 1 2 1 1 2 1 1 2 1 1 8 1 2 1

The Why...

Assist educators in avoiding the tendency to divert attention from race.

46

Where would you land on the compass as it relates to isolating race?



47

Why is it important to isolate race in the conversation rather than avoiding it altogether or addressing it in conjunction with other diversity issues such as poverty and gender?

1 2 1 2 1 2 1 1 1 1 1 2 2 1 2 1 2 1


Condition 3: Develop Understanding of Race

Normalize social construction and multiple perspectives. (Acknowledge the process through which racial meaning is inherited, interpreted, and pass down from one generation to the next.)


50

The Why...


Enables educators to develop will, skill, and capacity to listen to and engaging with conflicting racial perspectives and experiences.



51




Condition 4: Monitor the Parameters of the Conversation



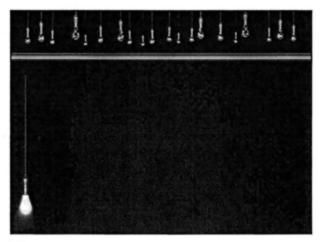
56

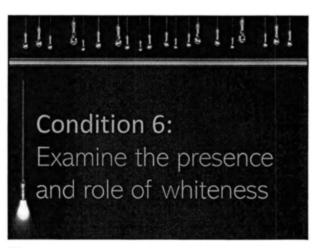
2/18/2021



1 4 1 6 1 4 4 1 1 4 1 1 4 4 1 8 1 4 1

Condition 5: Establish agreement of working definition of race





59

60

SDIRC PRINCIPAL PROFESSIONAL LEARNING January 13, 2021

RONGE

SDIRC

Dr. Debra Long, Anitra Cummings, Terri Literacy Director Mandy Rowland, State Regional Literacy Jennifer Bacchiochi, State Regional Beckham & Fran McDonough David K. Moore, Ed.D Matina Pappalardo Fran McDonough Dr. Colleen Lord Presenter(s) Leslie Connelly Cindy Emerson Rick Myhre Scott Bass Director Talent Development & Support Talent Development & Support Talent Development & Support Talent Development & Support Organizational & Fiscal Strategic Plan Academic Success Academic Success Responsibility Lunch Unity Through Equity: Courageous Conversations Curriculum & Instruction Professional Learning & The Science of Reading Teacher Evaluation ESE Training Operations Session Welcome OGETHER 11:30-12:00 9:00-11:30 8:00-8:30 Time 8:30-9:00 1:30-2:45 3:00-3:30 S00 3:30-4:00

SDIRC PRINCIPAL PROFESSIONAL LEARNING February 17, 2021

OGETHER

RC

RONGE

Time	Session	Strategic Plan	Presenter(s)
8:00-12:00	School Learning Walks	Academic Success	All
1:00-1:30	Superintendent's Message	Academic Success	David K. Moore, Ed.D.
1:30-3:30	Unity Through Equity: Courageous Conversations	Talent Support & Development	Dr. Deborah Long, Anitra Cummings, Leslie Connelly & Fran McDonough
3:30-4:00	Literacy Walk Throughs	Academic Success	Leslie Connelly & Fran McDonough
4:00-4:30	Curriculum & Instruction	. Academic Success	Richard Myhre

2/10/2021

Audience

Protessional Growth Roster Tool

7513006: Principal Meetings 20-21

16, 18

 #1 Aug 19 2020 8:00AM - 5:00PM online via Teams

During this monthly session, school-based principals will be trained on best practices and information as it relates to teaching and learning. Alignment to the District's strategic plan will yield in consistent professional learning offerings at the school and district based levels. During the second semester, administrators were provided PD, 3 two hour sessions, focused around our micro-credentialing UTE -Courageous Conversations.

	Meeting Date(s) Location(s)	online via Teams #2 Sep 9 2020 8:00, online via Teams #3 Oct 7 2020 8:00/ online via Teams #4 Oct 14 2020 2:00 TEC #6 Dec 2 2020 8:00/ TEC #7 Jan 13 2021 8:00 TEC #8 Feb 17 2021 8:00 TEC #9 Mar 10 2021 8:00 TEC #10 Apr 14 2021 8:00 TEC	AM - 5:00PM 0PM - 5:00PM 0AM - 5:00PM 0AM - 5:00PM 0AM - 5:00PM 0AM - 5:00PM 0AM - 5:00PM							Hours		-		
	Owner/Manager	TEC Colleen Lord - Colle ACADEMIC SUCCE ACADEMIC SUCCE ACADEMIC SUCCE EQUITY, CULTURE,	een.Lord@indianrive (SS: Strategy 1.1: Cro (SS: Strategy 1.2: Re (SS: Strategy 1.3: Es & CLIMATE: Strategy	eate and in vise and in tablish & in ty 2.1: Exp	nplement a nplement a nprove syst and eviden	comprehe tems for st ce-based	nsive, rese udent trans social-emo	arch-base itions tional and	mental h	Cost # Enrolled	+			
(Goal(s) •	EQUITY, CULTURE, EQUITY, CULTURE, COMMUNICATION (community mem COMMUNICATION (and	& CLIMATE: Strateg & ENGAGEMENT: S	trategy 3.1	and profes: Implemen	sional deve t varied ap	proaches t	nd learning to engage	g relate					
		COMMUNICATION	& ENGAGEMENT: S	trategy 3.3	: Strategica	lly identify	and offer o	district and	schoo					
	• vurpose(s)	C - Florida Educator												
		-All-												
		-All- -All-												
`	•	-748-												
F	rogram/Sponsor	District Catalog Contact: Gregory M	acDonald											
	# Name Dis	strict Building	Approval Hours#	1 Hours#	2 Hours#3	B Hours#4	Hours#!	5 Hours#	6 Hours#2	7 Hours#8	B Hours#9	Hours#10	0 Hours#11	Evals
	1. Bacon, Chadwick 0051 - OSCEOLA		Complete 9.00	9.00	9.00	3.00	8.00	9.00	7.00	8.00	9.00	9.00	9.00	
	2. Bass, William	LEMENTARY	Complete 9.00	9.00	9.00	1.00	1.00	9.00	7.00	0.00	9.00	9.00	9.00	
	3 Beckham, There		Complete 9.00	9.00	9.00	2.00	6.00	9.00	6.00	2.50				Č.
	9443 - TEACHER Bieber, Anne	CERT/STAFF DEVE									9.00	9.00	9.00	٠
		ROVE MIDDLE SCHO	Complete 9.00	9.00	9.00	3.00	8.00	9.00	7.00	0.00	9.00	9.00	9.00	•
	0033 - ALTERNA	TIVE CENTER FOR	Complete 9.00	9.00	9.00	3.00	8.00	9.00	7.00	8.00	9.00	9.00	9.00	۰
	 Connelly, Leslie 9200 - CURRICU 	LUM & INSTRUCTIO	Complete 9.00	9.00	9.00	2.00	7.00	9.00	5.00	4.00	9.00	9.00	9.00	٠
	7. Cummings, Anitr 9443 - TEACHER	a CERT/STAFF DEVE	Complete 9.00	9.00	9.00	2.00	3.00	9.00	6.00	2.50	9.00	9.00	9.00	•
	 Cummings, Christ 0291 - SEBASTI/ 	AN RIVER HIGH SC	Complete 9.00	9.00	9.00	3.00	8.00	9.00	7.00	8.00	9.00	9.00	9.00	٠
	9. Echeverria, Ram 0101 - FELLSME	on RE ELEMENTARY	Complete 9.00	9.00	9.00	3.00	8.00	9.00	7.00	8.00	9.00	9.00	9.00	٠
1	 Emerson, Cynthi 9200 - CURRICU 	a LUM & INSTRUCTIO	Complete 9.00	9.00	9.00	3.00	8.00	9.00	7.00	0.00	9.00	9.00	9.00	٠
	1. Faust, Adam 0201 - GLENDAL	E ELEMENTARY	Complete 9.00	9.00	9.00	3.00	8.00	9.00	7.00	8.00	9.00	9.00	9.00	٠
1	2. Finnegan, Rache 0061 - BEACHLA	I ND ELEMENTARY	Complete 9,00	9.00	9.00	3.00	8.00	9.00	7.00	8.00	9.00	9.00	9.00	٠
1	3 Flood, Brooke	LUM & INSTRUCTIO	Complete 9.00	9.00	9.00	3.00	8.00	9.00	7.00	8.00	9.00	9.00	9.00	٠
1	4. Flores, Casandra 0041 - ROSEWO	OD ELEMENTARY	Complete 9.00	9.00	9.00	3.00	8.00	9.00	7.00	8.00	9.00	9.00	9.00	٠
1	5. Garcia, Kimberly 0141 - CITRUS E		Complete 9.00	9.00	9.00	3.00	8.00	9.00	7.00	8.00	9.00	9.00	9.00	•
1	6. Good, Christine 0221 - INDIAN R		Complete 9.00	9.00	9.00	3.00	8.00	9.00	7.00	8.00	9.00	9.00	9.00	٠
1	7. Harris, Takeisha 0301 - LIBERTY		Complete 9.00	9.00	9.00	3.00	8.00	9.00	7.00	8.00	9.00	9.00	9.00	•
1	8 Jones, Mintosha	MIDDLE SCHOOL	Complete 9.00	9.00	9.00	3.00	8.00	9.00	7.00	8.00	9.00	9.00	9.00	٠
1	o Kohlstedt, Christ		Complete 9.00	9.00	9.00	3.00	8.00	9.00	7.00	8.00	9.00	9.00	9.00	•
	Long, Deborah	S SCHOOL FOR EACE												

https://www.mylearningplan.com/iframe/roster.asp?AID=3641647&M=V&P=1&SO=Default&SD=A&ShowSummary=

0.00

0.00

0.00

0.00

0.00

0.00

2.50

0.00

0.00

20. Long, Deborah 9112 - COORD OF EQUITY&INS SUP Complete 0.00

0.00 305 .

2/18/2021			Pro	fessional	Growth	Roster To	ol					
21. Lord, Colleen 9200 - CURRICULUM & INSTRUCTIO	Complete 9.00	9.00	9.00	3.00	8.00	9.00	7.00	8.00	9.00	9.00	9.00	۰
22. Malits, Karen 9200 - CURRICULUM & INSTRUCTIO	Complete 0.00	0.00	0.00	0.00	0.00	0.00	7.00	0.00	0.00	0.00	0.00	•
23. Matheny, Lyndsey 0161 - VERO BEACH ELEMENTARY	Complete 9.00	9.00	9.00	3.00	8.00	9.00	3.50	8.00	9.00	9.00	9.00	٠
24. Mcdonough, Frances 9200 - CURRICULUM & INSTRUCTIO	Complete 9.00	9.00	9.00	2.00	7.00	9.00	6.00	4.00	9.00	9.00	9.00	٠
25. Moore, David 9101 - SUPERINTENDENT'S OFFICE	Complete 9.00	9.00	9.00	2.00	2.00	9.00	7.00	1.00	9.00	9.00	9.00	٠
26. Moree, Rachel 0121 - PELICAN ISLAND ELEMENTA	Complete 9.00	9.00	9.00	3.00	8.00	9.00	7.00	8.00	9.00	9.00	9.00	٠
27. Myhre, Richard 9200 - CURRICULUM & INSTRUCTIO	Complete 9.00	9.00	9.00	1.00	8.00	9.00	7.00	8.00	9.00	9.00	9.00	٠
28. OKeefe, Shawn 0031 - VERO BEACH HIGH SCHOOL	Complete 9.00	9.00	9.00	3.00	8.00	9.00	7.00	0.00	9.00	9.00	9.00	٠
29. Perez, April 9200 - CURRICULUM & INSTRUCTIO	Complete 0.00	0.00	0.00	0.00	2.00	9.00	0.00	0.00	9.00	9.00	9.00	٠
30. Racine, Todd 0171 - SEBASTIAN RIVER MIDDLE	Complete 9.00	9.00	9.00	3.00	8.00	9.00	7.00	8.00	9.00	9.00	9.00	•
31. Robinson, Eddie 0271 - OSLO MIDDLE SCHOOL	Complete 9.00	9.00	9.00	3.00	8.00	9.00	7.00	8.00	9.00	9.00	9.00	۰
32. Shields, Christi 0032 - Treasure Coast Technica	Complete 9.00	9.00	9.00	3.00	0.00	9.00	7.00	0.00	9.00	9.00	9.00	٠
33. Simpson, Scott 0341 - TREASURE COAST ELEMENTA	Complete 9.00	9.00	9.00	3.00	8.00	9.00	7.00	4.00	9.00	9.00	9.00	٠
34. Vernette, Aretha 0151 - DODGERTOWN ELEMENTARY	Complete 9.00	9.00	9.00	3.00	4.00	9.00	7.00	8.00	9.00	9.00	9.00	٠
35. Whitfield, Letitia 0191 - SEBASTIAN ELEMENTARY	Complete 9.00	9.00	9.00	3.00	8.00	9.00	7.00	8.00	9.00	9.00	9.00	٠

Close & Exit

What was most beneficial for you as a principal in today's professional learning?	The Courageous Conversations Please rate the professional development was Courageous designed to have participants reflect on Conversations their own beliefs and experiences, as professional well as introducing the Courageous development i Conversations principles	Please rate the Courageous Conversations professional development in its relevance to your work.	Please rate the Courageous Conversations the Science of Reading professional professional learning provided an overview of development in its literacy instruction. Please provide any relevance to your work. feedback for this session.	Please rate the Science of Reading Professional development in its relevance to your work.
	I wanted to hear the context and			
	relevance to education emphasized. For			
	example, now racial disparities impact achievement gaps and/or discipline			
The Science of Reading	gaps. I appreciate efforts to increase			
PD was most beneficial	awareness of how our implicit biases			
to me in today's	contribute to disparities. I look forward		I enjoyed this PD. It is highly relevant to	
professional learning.	to gaining tools to close these gaps.	5	5 my daily work.	5
The Equity and BEST			Great session! This is going to help me	
Standards sessions were	Standards sessions were It was a powerful session and helped me		grow as a leader and help our teachers	
informative and	gain new insights because of working		grow by giving feedback connected to	
engaging.	with my colleagues.	4	4 literacy development.	4
The Equity conversations were	This was a wonderful conversation			
meaningful.	starter for many of us.	S	5 n/a	

forward to the future trainings in this area. Reading....looking The Science of

and although I'm not offended I feel this worthwhile. Definitely needed for all of should be tempered as we unroll it to Some political comments were made Overall, it was very informative and other employees. It could become controversial and not courageous. us to serve our children.

content pacing was easy to follow, and visuals helped tie it all together. I now have a solid understanding of what is Enjoyed the variety of presenters, needed to learn to read as well as 5 reading to learn.

> have open-minds and a growth mindset, community are not educated and do not cause. Too many of our parents, raising rational or educate their children about wish this training was available to our community for SDIRC means everyone yping, and slander becomes visible in community. As educators, most of us today. Instead the aggression, stereoeducation, the mental capacity to be have the opportunity to have these conversations. That is the true root needs to b part of the conversation today's youth, are still children themselves or do not have the yet the some members of our environment. *School, home, our school due to the home together). Not isolated.

> > with colleagues current

practices and

l enjoyed discussing

approaches in relation

to data. The

conversations provided

opportunity to learn

from others.

challenge and the different examples of 5 evidence to show literacy instruction Looking forward to this month's

ŝ

S

united through equity conversations and compass	I loved it and am so excited that we're committing to doing this as a district	5 n/a
Reviewing the BEST standards.		1
Courageous Conversations segment and The Science of Reading.	It was very good presented by Dr. Long and I am glad we were allowed with the space to practice it within the group. I am looking forward to next sessions and Canvas portion, too.	I enjoyed this session because I need to continue to learn so much about the Science of Reading plus the new ELA Standards. It always puzzle me to know how much Reading-Science there is behind what we do with our students 5 and teachers.
Different perspectives on ethnicity's	Very benefcial	5 Very Insightful
Courageous Conversations was a great P.D.	Great opportunity to have this P.D. especially in this climate.	Agree it was a great overview, would like 5 to have the opportunity to be a full P.D.

S

S

ŝ

completing the survey! walkthroughs half-day. What changes would Principal Meetings? School site PD with you like to see for session to make it more Thank you for N/A No, it was a great day! Was there anything that could have been impactful for you? changed in either N/A ou

Great meeting today. Every topic was relevant and timely.

None

n/a

n/a

thank you for letting the reading endorsed principals have an alternative activity! Keep bringing quality presenters from within and from outside. The mixture is healthy. arrangement of topics presented... snacks in the morning! More time to dig deeper I like having more in the Science of relevant P.D. during the Reading. Principal Meeting.

none

SDIRC ASSISTANT PRINCIPAL PROFESSIONAL LEARNING February 3, 2021 TEC

12 HONGE

OGETHER

SDIRC

Time	Session	Strategic Plan	Presenter(s)
8:00-8:10	Welcome	Academic Success	Colleen H. Lord, Ed.D.
8:10-10:45	Unity Through Equity: Courageous Conversations	Talent Development & Support	Colleen H. Lord, Ed.D., Terri Beckham & Fran McDonough
10:45-11:15	ESOL	Academic Success	Karen Malits
11:15-12:15	Power Bi	Academic Success	Brian McMahon, Ph.D.
		Lunch	
1:45-3:00	The Science of Reading	Talent Development & Support Academic Success	Leslie Connelly Fran McDonough
3:15-3:45	iReady	Academic Success	iReady Consultants

2/10/2021

Professional Growth Roster Tool

7513006: Assistant Principal Meetings

During this monthly session, school-based assistant principals will be trained on best practices and information as it relates to teaching and learning. Alignment to the District's strategic plan will yield in consistent professional learning offerings at the school and district based levels. During the second semester, administrators were provided PD, 3 two hour sessions, focused around our micro-credentialing UTE -Courageous Conversations.

						-								
		•	#1 Aug 27 2020 8:	30AM - 10:30AM										
			online via Teams #2 Sep 16 2020 8:3	30AM - 10:30AM										
			online via Teams											
		•	#3 Oct 23 2020 8:3 ESE PD Room Dov											
		•	#4 Nov 16 2020 8:3	30AM - 10:30AM										
			online via Teams #5 Dec 7 2020 8:30	AM - 10-30AM										
	Meeting Date(s) Location(s)		online via Teams #6 Jan 22 2021 8:3											
	Locotion(3)		TBD											
		•	#7 Feb 22 2021 8:3 TBD	0AM - 10:30AM										
		•	#8 Mar 15 2021 8:3	0AM - 10:30AM										
		•	TBD #9 Apr 19 2021 8:30	0AM - 10:30AM										
			TBD #10 May 10 2021 8									20.00		
			TBD							# Enrol		22/35		
	Owner/Manager		Colleen Lord - Coll EQUITY, CULTURE	een.Lord@indianri	verschools.	org								
		•	EQUITY, CULTURE	& CLIMATE: Strat	egy 2.1: Exp	pand evide	nce-based	social-em	otional and	1				
	Goal(s)		mental h EQUITY, CULTURE											
			guiaing p					pecific sub	set of					
		:	COMMUNICATION COMMUNICATION	& ENGAGEMENT: & ENGAGEMENT:	1.1: College 1.2: High au	and care	er Inction and r	iaonus co	urround					
	Purpose(s)	•	C - Florida Educator	s Certificate Renew	al	sonry more c	iouon and i	igorous co	UISEWORK					
	Building(s) Department(s)		-All- -All-											
	Grade(s)		-All-											
	Program/Sponsor		District Catalog											
	riogram, oponisor		Contact: Gregory M	lacDonald										
	# Name D	list	rict Building	Approval Hours Status	#1 Hours#	2 Hours#	3 Hours#	4 Hours#	5 Hours#	6 Nouroff	7.11.0			
	Ahrens, Gregor	rv		-						o nours#	7 Hoursa	F8 Hours#	9 Hours#10) Evals
	Danade Luna	BEA	CH HIGH SCHOOL	Complete 2.00	2.00	0.00	7.00	7.00	0.00	2.00	2.00	2.00	2.00	۰
	2. 0201 - GLEND/	ALE	ELEMENTARY	Complete 2.00	2.00	7.00	0.00	7.00	7.00	2.00	2.00	2.00	2.00	٠
	3. Beckham, Ther 9443 - TEACHE	ER (CERT/STAFF DEVE	Complete 2.00	2.00	2.00	7.00	4.00	5.00	2.00	2.00	2.00	2.00	•
	 Connelly, Leslie 9200 - CURRIC 	UL	UM & INSTRUCTIO	Complete 2.00	2.00	2.00	7.00	7.00	4.00	2.00	2.00	2.00	2.00	•
	E Cummings, Ani	itra	CERT/STAFF DEVE	Complete 2.00	2.00	2.00	0.00	0.00	5.00	2.00	2.00	2.00	2.00	•
	e DelTufo, Susan			Complete 2.00	2.00	7.00	0.00	7.00						
	-, Ern, Natalie		D ELEMENTARY	Complete 2.00					7.00	2.00	2.00	2.00	2.00	۰
	0051 - OSCEOL 8. Esposito, Tabet	ha I	ELEMENTARY	Complete 2.00	2.00	7.00	7.00	7.00	7.00	2.00	2.00	2.00	2.00	•
	0301 - LIBERTY	Y EI	LEMENTARY	Complete 2.00	2.00	7.00	7.00	7.00	7.00	2.00	2.00	2.00	2.00	۰
		GR	OVE MIDDLE SCHO	Complete 2.00	2.00	7.00	7.00	7.00	7.00	2.00	2.00	2.00	2.00	•
1	 Gonzalez, Vane 0031 - VERO BI 	EAG	CH HIGH SCHOOL	Complete 2.00	2.00	7.00	7.00	7.00	7.00	2.00	2.00	2.00	2.00	•
1	11. Griffin, Joy 0021 - VERO B			Complete 2.00	2.00	7.00	7.00	7.00	7.00	2.00	2.00	2.00	2.00	•
1	Heppern, Felice		COAST ELEMENTA	Complete 2.00	2.00	7.00	7.00	7.00	7.00					
1	- Holmes, Michel	e		Complete 2.00	2.00	7.00				2.00	2.00	2.00	2.00	۰
	, Kohlstedt, Ashle	ev	RIVER MIDDLE				7.00	7.00	7.00	2.00	2.00	2.00	2.00	•
	14 0191 - SEBAST	IAN	ELEMENTARY	Complete 2.00	2.00	7.00	7.00	7.00	7.00	2.00	2.00	2.00	2.00	۰
1	9200 - CURRIC		JM & INSTRUCTIO	Complete 2.00	2.00	7.00	7.00	7.00	7.00	2.00	2.00	2.00	2.00	•
	 Mcdonough, Fra 9200 - CURRICI 	ULL	es JM & INSTRUCTIO	Complete 2.00	2.00	2.00	7.00	7.00	7.00	2.00	2.00	2.00	2.00	•
1	Racine, Kristen		WN ELEMENTARY	Complete 2.00	2.00	7.00	0.00	7.00	7.00	2.00	2.00	2.00	2.00	
1	8. Ross, Latonya 0032 - Treasure			Complete 2.00	2.00	2.00	2.00	2.00	7.00					
1	o Shells, Christine	e								2.00	2.00	2.00	2.00	•
	0271 - OSLO M	IDI	DLE SCHOOL	Complete 2.00	2.00	7.00	7.00	7.00	7.00	2.00	2.00	2.00	2.00	•
	0081 - GIFFORD	DM	IDDLE SCHOOL	Complete 2.00	2.00	7.00	0.00	7.00	0.00	2.00	2.00	2.00	2.00	٠
- 2	1. Thimmer, James	c		Complete 2 00	3 00	7 00								

https://www.mylearningplan.com/iframe/roster.asp?AID=3586213&M=V&P=1&SO=Default&SD=A&ShowSummary=

2.00

7.00

0.00

7.00

7.00

2.00

2.00

2.00

2.994

Complete 2.00

21. Thimmer, James

2/18/2021		Profes	sional Gro	wth Rost	er Tool					
0291 - SEBASTIAN RIVER HIGH SC										۰
22. VanBrimmer, Kevin 22. 0291 - SEBASTIAN RIVER HIGH SC	2.00	7.00	7.00	7.00	7.00	2.00	2.00	2.00	2.00	٥
		Close	& Exit							

Professional Growth Roster Tool

7513006: Assistant Principal Meetings During this monthly session, school-based assistant principals will be trained on best practices and information as it relates to teaching and learning. Alignment to the District's strategic plan will yield in consistent professional learning offerings at the school and district based levels. During the second semester, administrators were provided PD, 3 two hour sessions, focused around our micro-credentialing UTE -Courageous Conversations.

	•	#1 Aug 27 2020 1:00	0PM - 3:00PM										
	•	online via Teams #2 Sep 16 2020 1:00	0PM - 3:00PM										
		online via Teams #3 Oct 21 2020 1:00	DM 2-00DM										
	•	ESE PD Room Down											
	•	#4 Nov 19 2020 1:00 online via Teams	0PM - 3:00PM										
	٠	#5 Dec 9 2020 1:00F	PM - 3:00PM										
Meeting Date(s) Location(s)		online via Teams #6 Jan 20 2021 1:00	PM - 3:00PM										
		TBD											
		#7 Feb 25 2021 1:00 TBD											
	•	#8 Mar 18 2021 1:00 TBD	PM - 3:00PM										
	•	#9 Apr 22 2021 1:00	PM - 3:00PM										
	•	TBD #10 May 12 2021 1:0	00PM - 3:00PM							Cost	20.00		
Owner/Manager		TBD							# Enro		23/30		
Owner/Hanager	•	Colleen Lord - Colle EQUITY, CULTURE,	& CLIMATE: 2:2:	Physical Sa	fety								
	•	EQUITY, CULTURE, mental h	& CLIMATE: Stra	tegy 2.1: Ex	pand evid	ence-base	d social-en	notional and	đ				
Goal(s)	٠	EQUITY, CULTURE,	& CLIMATE: Stra	tegy 2.3: Ide	entify & im	plement a s	specific su	bset of					
	•	guiding p COMMUNICATION 8	ENGAGEMENT	1.1: Colleg	e and care	er							
	٠	COMMUNICATION &	& ENGAGEMENT:	1.2: High q	uality instr	uction and	rigorous c	oursework					
Purpose(s)		C - Florida Educators			ns needed	to for aca	demic suc	Ce55.					
Building(s) Department(s)		-All- -All-											
Grade(s)		-All-											
Program/Sponsor		District Catalog											
riogram, opensor		Contact: Gregory Ma	acDonald										
# Name D	Dist	trict Building	Approval Hours	#1 Hours	#2 Hours	#3 Hours	#4 Hours	#5 Hours	#6 Hours#	#7 Hours	s#8 Hours	#9 Hours#	10 Evals
1. Alderton, Jenn	ife	E ELEMENTARY	Complete 2.00	2.00	2.00	7.00	7.00	7.00	2.00	2.00	2.00	2.00	
Beckham, The													
3. Blidgen, Tisa	ER	CERT/STAFF DEVE	Complete 2.00	2.00	2.00	7.00	4.00	5.00	2.00	2.00	2.00	2.00	۰
0081 - GIFFOR		MIDDLE SCHOOL	Complete 2.00	2.00	2.00	7.00	7.00	7.00	2.00	2.00	2.00	2.00	۰
 Connelly, Lesli 9200 - CURRIO 		UM & INSTRUCTIO	Complete 2.00	2.00	2.00	7.00	7.00	5.00	2.00	2.00	2.00	2.00	
 Contri, Jacque 0291 - SEBAS 		N RIVER HIGH SC	Complete 2.00	2.00	2.00	7.00	7.00	7.00	2.00	2.00	2.00	2.00	٠
Cummings, An	itra	3	Complete 2.00	2.00	2.00	7.00	0.00	0.00	2.00	2.00	2.00	2.00	٠
7. Davis, Meghan 0221 - INDIAN	ER	CERT/STAFF DEVE	Complete 2.00	2.00									
0221 - INDIAN 8. Duchemin, Day	I RJ	IVER ACADEMY	Complete 2.00	2.00	2.00	7.00	1.00	0.00	2.00	2.00	2.00	2.00	•
0371 - STORM	G	ROVE MIDDLE SCHO	Complete 2.00	2.00	2.00	7.00	7.00	7.00	2.00	2.00	2.00	2.00	۰
9. Erickson, Davi 0031 - VERO E	d BEA	CH HIGH SCHOOL	Complete 2.00	2.00	2.00	2.00	7.00	7.00	2.00	2.00	2.00	2.00	٠
10. Hart, Denny 0021 - VERO F	3EA	CH HIGH - FLC	Complete 2.00	2.00	2.00	7.00	7.00	7.00	2.00	2.00	2.00	2.00	۰
Mana Jaman			Complete 2.00	2.00	2.00	7.00	7.00	7.00	2.00	2.00	2.00	2.00	
11. Keen, Jeramy 0121 - PELICA 12. Kinsley, Craig			Complete 2.00										
12. 0271 - OSLO M 13. Kohlstedt, Ash	1ID lev	DLE SCHOOL		2.00	2.00	2.00	7.00	0.00	2.00	2.00	2.00	2.00	۰
0191 - SEBAS	IIA	N ELEMENTARY	Complete 2.00	2.00	2.00	7.00	7.00	0.00	2.00	2.00	2.00	2.00	۰
 Lord, Colleen 9200 - CURRIO 	CUL	UM & INSTRUCTIO	Complete 2.00	2.00	2.00	7.00	7.00	7.00	2.00	2.00	2.00	2.00	٠
4 F Micuonough, Fr	an	ces .UM & INSTRUCTIO	Complete 2.00	2.00	2.00	7.00	7.00	7.00	2.00	2.00	2.00	2.00	٠
16 Morgan, Rahsh	ard	đ	Complete 2.00	2.00	2.00	7.00	7.00	0.00	2.00	2.00	2.00	2.00	
17. Norris, Jennife		CH HIGH SCHOOL											
Robal Kimber	00	D ELEMENTARY	Complete 2.00	2.00	2.00	7.00	7.00	7.00	2.00	2.00	2.00	2.00	٠
10. 0141 - CITRUS	E	EMENTARY	Complete 2.00	2.00	2.00	7.00	7.00	7.00	2.00	2.00	2.00	2.00	۰
19. Riskin, Robert 0291 - SEBAST	ΓΙΑ	N RIVER HIGH SC	Complete 2.00	2.00	2.00	7.00	7.00	7.00	2.00	2.00	2.00	2.00	٠
20. Ross, Latonya 0032 - Treasur			Complete 2.00	2.00	2.00	7.00	0.00	0.00	7.00	2.00	2.00	2.00	٠
			ster.asp?AID=3									316	

https://www.mylearningplan.com/iframe/roster.asp?AID=3586217&M=V&P=1&SO=Default&SD=A&ShowSummary=

2/18/2021			Profess	sional Gro	wth Roste	er Tool					
21. Taylor, Christopher 0371 - STORM GROVE MIDDLE SCHO	Complete 2.00	2.00	2.00	7.00	7.00	7.00	2.00	2.00	2.00	2.00	۰
22. Van Brimmer, 07/25/2020 0161 - VERO BEACH ELEMENTARY	Complete 2.00	2.00	2.00	7.00	0.00	7.00	2.00	2.00	2.00	2.00	٠
23. Ward, Kelly 0171 - SEBASTIAN RIVER MIDDLE	Complete 2.00	2.00	2.00	7.00	0.00	7.00	2.00	2.00	2.00	2.00	۰

Close & Exit

Sourageous Conversations



February 17, 2021 Principals in Courageous Conversations Professional Learning





January 13, 2021 Principals in Courageous Conversations Professional Learning

ing
Meetir
incipa
t Pr
tan
Assistant
>
anuar

	Please provide an	Courageous Convi
were the literacy walk throughs beneficial	to you are an administrator? Please select	one response.

topics and small group discussion regarding person and typically begin to tune it out what we view? I am not a Powerpoint after the 4-5th slide. (Sorry) engaging and I found the work aligned to my with other assistant principals as we looked Good conversation and it helped to work at topics The morning walks and discussion were current work.

Maybe videos of model classes representing

As always, good information, but mostly "theory"... I need to see full application.

umn1

0

feedback on the

Courageous Conversations

examples and non-examples of each of the

constructively, but gave me some ideas on

how to approach certain teachers on my

campus

Yes - Not only did it help me look at things

The morning walks and discussion were highly engaging and I will be able to apply what I learned in my current work. The morning walks and discussion were highly engaging and I will be able to apply The new format for reflection, grouping by what I learned in my current work. room for discussion was great. The morning walks and discussion were

highly engaging and I will be able to apply Great pacing of walk through what I learned in my current work. learning/growth experience.

Great pacing of walk throughs and a great

I enjoyed listending to the expert Carol T. speak to her research and provide a simple framework that can be implemented. Several takeaways from the event...however, the levels of engagement was the highlight of the afternoon session.

The morning walks and discussion were highly engaging and I will be able to apply what I learned in my current work.	I thought the structure of working with different groups during reflection time was powerful! I also believe walk throughs at all levels build capacity for all!	Having the opportunity to hear perspectives from different places is always beneficial. Just like students, adults need the opportunity to process information and problem solve during discourse.
The morning walks and discussion were highly engaging and I will be able to apply what I learned in my current work.	This was a good use of our time.	yes, it was beneficial.
The morning walks and discussion were highly engaging and I will be able to apply what I learned in my current work.	I believe the pacing is perfect. The notebook is extremely helpful.	The turn and talk to your shoulder partner was extremely beneficial. It's great to hear other points of view especially from other grade levels.
I believe every tool we use should address equity. A space with a large amount of leaders is a room in which we should be having conversations around equity as it engaging and I found the work aligned to my relates to instruction and our observations current work. that day.	I believe every tool we use should address equity. A space with a large amount of leaders is a room in which we should be having conversations around equity as it relates to instruction and our observations that day.	Yes.
The morning walks and discussion were engaging and I found the work aligned to my current work.	Thank you for making this engaging.	It was beneficial. We will be sharing some of that info with teachers.

The morning walks and discussion were engaging and I found the work aligned to my current work.		I enjoyed the afternhon session and feel that the information should be shared with teachers so that we can have a clear understanding of differentiation across the district.
The morning walks and discussion were highly engaging and I will be able to apply what I learned in my current work.	Hearing different views is enligtening.	Yes, hearing the different ways different schools rolled out the PD and how they will support their teachers with implementation was very helpful.
The morning walks and discussion were highly engaging and I will be able to apply what I learned in my current work.	I enjoyed working with the group I was in. The discussions we had were invaluable. I especially liked seeing different points of views.	The small group discussions allowed for sharing of ideas which were invaluable. Also, the training provided reinforcement of proven strategies I will use to coach teachers after conducting walkthroughs.
The morning walks and discussion were highly engaging and I will be able to apply what I learned in my current work.	Well organized.	Yes. learning about the engagement levels.

This particular session was not as beneficial because my school has been through this PD on formative assessment for the past 3 years. I think it would be great if we differentiated the PD - For example, some secondary APs may benefit from addl training on standards based instruction/formative assessment, while other elementaries have been working on this for several years. Additionally, the PowerPoint and many of the activities that we did were exactly what we just did with our faculties the day before - so perhaps we could dive deeper or focus on how to give feedback to teachers in these areas.

> I would like to see the tool more consistent with what we use for impact reviews so that

we can really focus on what specifically we are looking for and calibrating with other

The morning walks and discussion were

current work.

engaging and I found the work aligned to my admin. The tool was kind of difficult to use

The morning walks and discussion were

because of spacing / formatting issues.

engaging and I found the work aligned to my current work.

Everything was fine

Everything was fine

The morning walks and discussion were highly engaging and I will be able to apply

what I learned in my current work.

Prease provide any additional information on theNovember Assistant Principal Meeting session.	Please share any additional topics or areas you would like to address for your own professional growth.
	I think each meeting also needs to include a
	video/scoring though iObservation. Maybe
	based on a single element? 10-15 minutes
	max for the entire activity. (5 minute Video.
	5 minute scoring, and 5 minute discussion?)
It's great visiting different campuses. I do	Many new APs this year and that was the
gain more from visiting elementary	most frustrating to me the first year. This is
campuses for application purposes, but	a great year to collaborate on evaluations.
seeing middle/high is always interesting.	(Just a thought)

More on the new evalution system

model. Are there videos of teachers applying I would like to continue with formative the strategies that can be viewed? assessment and differentiation/feedback.

I would like to watch master teachers as a

Overall, well thought-out PD, with smooth transisitons and valuable information.

PD on the Master Schedule

Thank you for your hard work to provide M informative and useful PD for us. ar

MTSS process here in Indian River County and managing tiered instruction

For November, maybe a 30 minutes session

helping teachers with strategies to fill the 90 It would be great to hear from other minute block. departments, such as HR, Finance, etc.

Kudos to Sebastian Middle for hosting us and putting on an amazing apple bar. Addressing equity, reducing barriers for our underrepresented populations

NA

٩N

If possible, please reduce the lunch break I would lik and end earlier administra

I would like to observer an expert administrator conducts a teacher evaluation.

The presenters were all knowledgeable and provided strategies that can be used right away.

I enjoy time collaborating with my peers maybe on current topics like how are you engaging families virtually, how are you providing interventions to students not in school, what are BQ plans.

I would love to have time to collaborate with my peers around topics like: Building Capacity within leadership teams, MTSS framework and processes, ESE support, support for new admin in topics like scheduling your priorities, etc.

I would be happy to talk with Colleen

Crade How to Confortable Unconfortable Unconfortable I point + No Co T point + No Co Coming Up	Equity	Equity	8888	People Pages Filles Discussions Settings
1 pour - No D	Sant.	ŝ	88	Assignments People
To Do	Inrough	E STORIGHEOUTY	8 8	Syllabus Outcomes
Q View Course	+	Aller a program (a) (a)	8	Collaborations
lãá New Analyti	Namal		8	Quizzes
ç∮ New Annoui	I hait od		8	Conferences
Eà View Course			8	Rubrics
Choose Hon			ents	Announcements
Import from				Modules
Sedit : Simport Exist	7	United Through Equity		Home
٥			cum	E Practicum

consists of four competencies of study focused on equity in every space of the learning to enable teachers, administrators, and support personnel to reflect and challenge their own beliefs. biases. and experiences. Participants in United Through Equity (UTE) will environment and school/district supports. The dialogue and discussions are designed United Through Equity, developed by the School District of Indian River County,

	Results	
Octo	ber 2020	1
2	UTE Deb Long	Country]
Fri	3:00 PM - 4:00 PM	Calendar
7	UTE Planning	
Wed	1:00 PM - 3:00 PM	Calendar
9	Courageous Conversations - UTE	
Fri	12:30 PM - 4:00 PM	Calendar
9	UTE Steering Committee	1
Fri	1:00 PM - 3:00 PM	
	ESE PD Room	Calendar
15	Courageous Conversations Plannin	ng - U
Thu	1:00 PM - 3:00 PM	Calendar
	UTE Planning	
Thu	12:00 PM - 2:00 PM	Calendar
Dece	mber 2020	
1	Meeting with Kerri (UTE)	
Tue	8:30 AM - 9:30 AM	Calendar
17	UTE Debrief	
Thu	3:00 PM - 4:00 PM	Calendar
Janua	ary 2021	
5	UTE Courageous Conversation Pla	nning
Tue	1:00 PM - 4:00 PM	Calendar
6	UTE Courageous Conversation Pla	nning
Wed	1:00 PM - 4:00 PM	
	SICR	Calendar
11	UTE Run-Through for Principal Me	eeting
Mon	1:20 PM - 2:20 PM	Calendar

22	UTE - Cohort 1 Session 2 Planning	
Fri	11:00 AM - 12:30 PM	Calendar
Febru	Jary 2021	
8	DITE Standing Meeting	C
Mon	1:00 PM - 2:00 PM	Calendar
15	DTE Standing Meeting	C
Mon	1:00 PM - 2:00 PM	Calendar
16	UTE Session 3 Review	
Tue	9:00 AM - 9:30 AM	
	LICR	Calendar



Joint Plan Explanation of Artifacts for Action Steps

School District of Indian River County #SDIRCStrongerTogether

Date:	2/18/2021
Office/Department(s)	Strategic Planning & Student Services
Report generated by:	Dr. Brian McMahon
Action Step (please include the	Joint Plan Section VI – African American Student Achievement/Resource Allocation Conduct Action Step
description provided in the District Progres Update Joint Plan):	 Conduct Cabinet Level reviews of academic and discipline data, including racial/ethnic disparities in achievement and discipline.
Explanation of Evidence:	The evidence provided for this action step include the agendas for the biweekly Cabinet Data Briefing sessions held during the first quarter of 2021. Note: The Cabinet Data Briefing scheduled for January 21 was replaced with the DataCom data review (DataCom is a semi-quarterly data review session with principals. Cabinet meets prior to the DataCom to review the data to be used within DataCom).
	Additionally, the latest Data Calendar is included and showcases the topics discussed at each Cabinet Data Briefing as well as the Power BI Usage stats. Twice a month, usage statistics for school-based personnel are sent out to all principals and assistant principals. At each Cabinet Data Briefing, the usage statistics are reviewed for all users.
	Finally, various screenshots of dashboards utilized during cabinet data briefings are included.
	Note: These are static screenshots of a dashboard. Within each dashboard, racial disparities are either directly displayed (such as Risk Ratios) or enabled through a "filter" on the dashboard.
Results of Action Taken:	Each Cabinet Data Briefing results in specific action steps pertaining to the data reviewed at that meeting. Action Steps are listed on the subsequent Briefing agenda as the first step of each Briefing is to review the action steps previously decided. Overall, the Cabinet Data Briefings have driven an increased, data-centered focus on disparate discipline, attendance, and academics with specific actions taken.
	For example, it was noted at one Cabinet Data Briefing that discipline occurring on bus transportation was racially disparate. As a result of this noticing, a Power BI Dashboard was specifically designed to assist leadership in disaggregating the transportation discipline by

transportation professional, school, distance travelled, and student demographic (including race/ethnicity). Trainings were held with leadership on how to use the dashboard. District Prevention Intervention Specialists performed ride-alongs on high-discipline bus routes to obtain a deeper understanding of contributing factors. This led to a district-wide professional development session with transportation professionals, further problem solving with district leadership, and plans for additional supports and trainings in the coming months.

Reflection/Next Steps:Cabinet Data Briefings will continue to be held biweekly. At each briefing, action steps from the previous briefing will continue to be discussed and followed up on as well as further action steps will be articulated and delegated to the appropriate personnel.

DATA BRIEFING -AGENDA



Date: 1.6.21 Time: 3:00pm Facilitator: Dr. Brian McMahon

Staff in Attendance

- \Box Dr. David K. Moore, Superintendent | \Box Scott Bass, Deputy Superintendent |
- 🗆 Pamela Dampier, Asst Sup | 🗆 Ronald Fagan, CFO | 🗆 Cristen Maddux, PIO |
- □ Richard Myhre, Asst Sup | □ Dr. Christina Jacobs, Director | □ Dr. Brian McMahon

Duration	Item	Staff Responsible
25 min	Review of Action Steps from last Data Briefing (New Dashboards – Graduation Monitoring, Transportation Discipline, Cabinet, and iReady Growth)	McMahon
2 min	Usage Data	McMahon
3 min	Review of Next Steps	Cabinet

12/2/20 Action Steps:

- 1. Graduation develop dashboard for graduation monitoring and meet with graduation coaches
 - a. Solution Graduation Monitoring Dashboard
- 2. Provide Discipline Data to transportation.
 - a. Solution Transportation Discipline Dashboard
- 3. Risk Ratio send weekly risk ratio to secondary and cc cabinet
 - a. Solution Cabinet Dashboard
- 4. Winter iReady diagnostic outcomes
 - a. Solution iReady Diagnostic Dashboard

DATA BRIEFING -AGENDA



Date: 2.18.21 Facilitator: Dr. Brian McMahon

Staff in Attendance

- □ Dr. David K. Moore, Superintendent | □ Scott Bass, Deputy Superintendent |
- □ Pamela Dampier, Asst Sup | □ Ronald Fagan, CFO | □ Cristen Maddux, PIO |
- 🗆 Richard Myhre, Asst Sup | 🗆 Dr. Christina Jacobs, Director | 🗆 Dr. Brian McMahon

Duration	Item	Staff Responsible
5 min	Review of Action Steps from last Data Briefing	McMahon
10 min	Attendance, Behavior, Risk Ratio	McMahon
10 min	College and Career Acceleration Component Update	McMahon
2 min	Usage Data	McMahon
3 min	Review of Next Steps	Cabinet

2/4/21 Action Steps:

- 1. Course Grade edits to Power BI Not complete
- 2. Discipline: Top Teachers at each school with disparate discipline emailed to principals with follow up plan - Complete
- 3. CCA 3 year Complete
- 4. Course Progression Audit Dashboard Draft version submitted to C&I, revisions are being made.

DATA BRIEFING -AGENDA



Date: 2.4.21 Facilitator: Dr. Brian McMahon

Staff in Attendance

- □ Dr. David K. Moore, Superintendent | □ Scott Bass, Deputy Superintendent |
- □ Pamela Dampier, Asst Sup | □ Ronald Fagan, CFO | □ Cristen Maddux, PIO |
- □ Richard Myhre, Asst Sup | □ Dr. Christina Jacobs, Director | □ Dr. Brian McMahon

Duration	Item	Staff Responsible
5 min	Review of Action Steps from last Data Briefing	McMahon
10 min	Attendance, Behavior, Course Grades Data	McMahon
10 min	Grade Level Dashboard	McMahon
2 min	College and Career Acceleration Component Update	McMahon
2 min	Usage Data	McMahon
3 min	Review of Next Steps	Cabinet

1/6/21 Action Steps:

- 1. Transportation Discipline Meet with Mrs. Idlette.
- 2. Graduation Monitoring Add any flag, add concordant.
- 3. Cabinet Dashboard #/% Suspended and 1+ Suspended by school
- 4. DataCom Add predictions for all schools

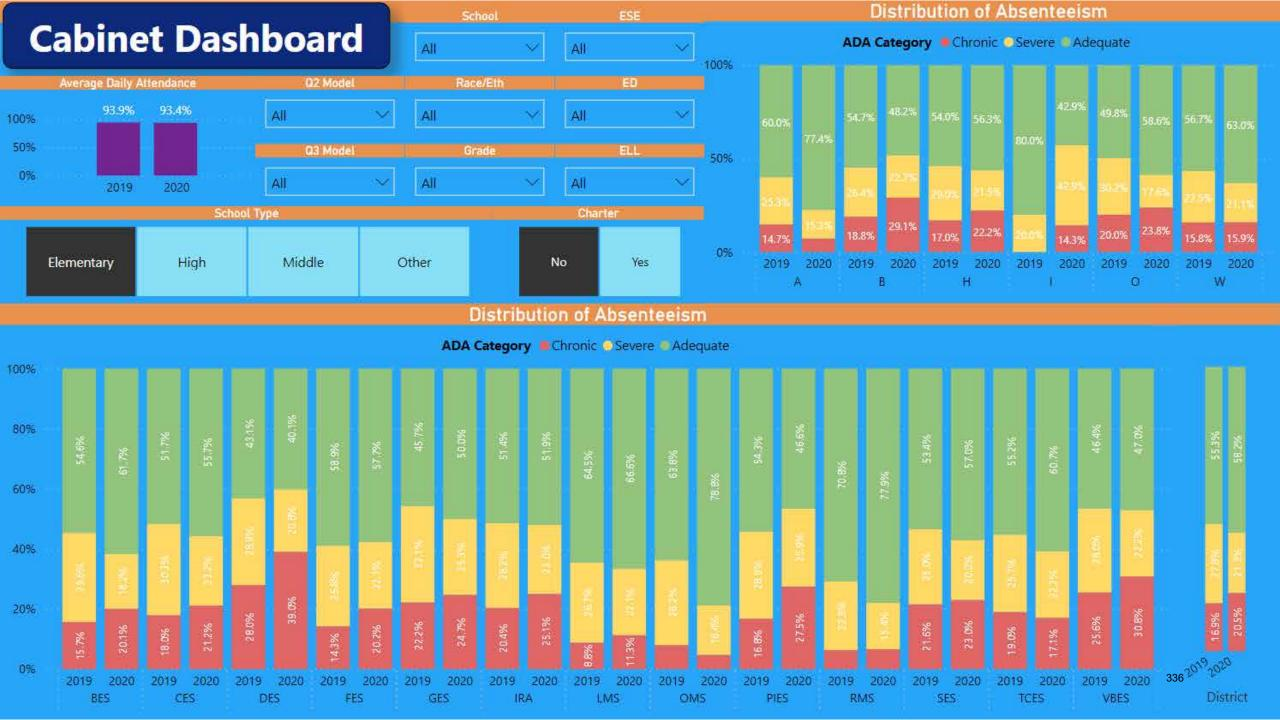
DATA BRIEFING -CALENDAR

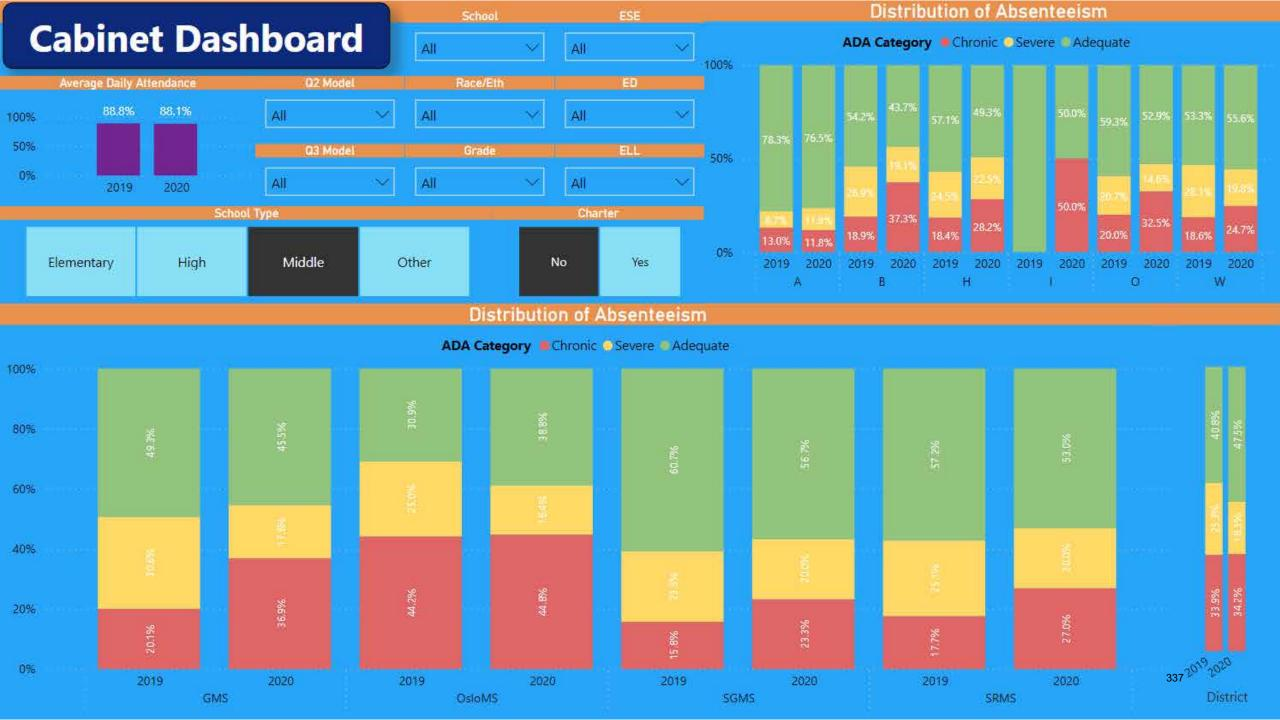


Date: 2.18.21 Facilitator: Dr. Brian McMahon

Calendar of Topics

		Seasonal Data Briefing Topics				
District Data	Cabinet Data	All Briefings: Attend	lance, Discipline, Graduat	ion, iReady/A3K		
Review Date	Briefing Date		Usage			
	8/20/2020					
			African American			
	9/3/2020		Achievement Plan Data			
	9/17/2020					
Impact Review						
9/28-10/9	10/5/2020	iReady Diagnostic 1				
	10/20/2020	Unit Assessment 1	Achieve3000			
		Quarter 1	Middle School			
DataCasa	10/29/2020	Grades/GPA/Failures	Acceleration			
DataCom	11/12/2020	STAR Kindergarten Readiness	African American Achievement Plan Data			
11/10/20						
Impact Review	12/3/2020	Graduation	Edgenuity/SAVASS	Graduation		
1/6-1/20	1/6/2021	Unit Assessment 2-4	iReady Diagnostic 2	Monitoring		
DataCom			Wontoning			
1/21/21 1/21/2021 Replac		Replaced with DataCom				
			Semester 1 Course			
	2/4/2021	Unit Assessment 2-5	Grades			
Impact Review	2/18/2021	Graduation/CCA				
2/22-3/8	3/4/2021	Unit Assessment 6	Goal Tracker Update			
DataCom		Quarter 3				
3/12/21	3/18/2021	Grades/GPA/Failures	Teacher Attendance			
	. 1. 1		African American			
	4/1/2021	Unit Assessment 7	Achievement Plan Data			
	4/15/2021	Graduation				
	4/29/2021	Unit Assessment 8				
	5/13/2021	iReady Diagnostic 3				
	5/27/2021	FSA Results	Teacher Attendance			
	_ / /	Semester 2				
	6/10/2021	Grades/GPA/Failures				
	6/24/2021	School Grades				



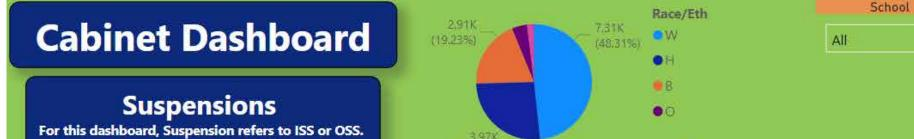




SRHS

			Race/Eth	School		ESE	Charter
C	abinet Dashb		K 7.31K	All		N	No No
			(HOLD 1 JO)	1. A 1974 I		Y	Yes
	Referrals						
			3.97K 26%)				
			District Discipline Tota	ls			
Black vs	Non-Black Risk Ratio ODR Black vs	White Risk Ratio ODR Hispanic			Ct Stude	nts w ODR Ct Stud	ents Enrolled
and an we	en e	in the second second second second	The second s	ODR	ecocord (
			School Discipline Tota	s			
Cohool	Black up Non Black Bick Batio ODB	Plackur White Pick Patio ODP			CHODR	Ct Student w ODR	Ct Student Enrolled
School	2017.00		Hispanic vs Non-Hispanic Risk Ratio ODR		CLODK	Ct student w ODK	CUStudent Enrolled
VBHS	2.06	1.95	0.64	0.79	1348	431	2914
SRMS	1.65	1.50	0.72	0.80	720	201	864
SRHS	1.64	1.96	1.27	1.49	391	171	1892
OsloMS	1.82	1.68	0.58	0.72	343	148	906
SGMS	1.38	1. <mark>4</mark> 4	0.98	1.07	319	139	1053
PIES	1.21	1.00	0.21	0.21	250	59	370
GMS	2.28	2.11	0.31	0.49	172	67	655
IRA	2.18	1.81	0.49	0.62	162	41	449
BES	4.74	5.37	0.76	1.48	130	45	518
CES	2.47	2.33	0.46	0.68	108	49	690
SES	2.17	2.49	0.53	0.88	95	35	330
TCES	2.96	2,65	0.30	0.38	62	32	676
ACE	0.79	0.75			59	13	27
VBES	1.57	1.11	0.22	0.23	58	27	600
WS	2.41	2.81			52	13	61
OMS	1.93	2.27	0.93	1.28	45	14	524
GES	3.36	3.02	0.33	0.47	39	15	538
FES	10.97		0.30		22	11	575 339
DES	1.87	0.88	0.30	0.24	18	12	339 463
LMS	2.88	2,72	0.87	1.08	12	6	521

Minor Infraction	Studen	t Discip	line	20-21	C	Count of Referrals		Q2 Model
ΠY					Race/Eth	Weekday		All 🗸
Transportation	Discipline Code			Çt ODR 🗼				Q3 Model
	ODR - Requires Adm			117	W 395	Mon 136 Tue 261		
ΠY	Disrespect/Noncomp Inappropriate Behavi			107 99	B 354	Wed 214		
Currently Enrolled	Skipping (cannot be g			74	H 162	Thu 251		School
ΠY	Fighting Transportation Use C	nly		54 50	ED	Fri 159		All
	Vaping - Tobacco (Ot		or Use*	34		School		
Date of Referral	Continuation of mid-r	ange		29		School		Charter
8/24/2020 2/16/2021	Bus safety Violations Failure to Serve			19 14	Y 676	VBHS	190	No
	Profanity			11 ×	N 345	SRMS 116		
	<		_	<u>></u>	ESE	SRHS SRHS 87		Race/Eth
	Employee Type				ESE	GMS 67		[]
	All			<u> </u>		OsloMS 60		
689	Reported By:	EmpTp Schl	Ct ODR	Ct Student w O	N 743 Y 278	SGMS 45 TCES 21		ESE
Ct ODR		IN SRMS		35	Y 278	SES 14		
		NB VBHS		22	ELL	BES 13	U	All 🗸
		NI SRMS NB SRHS		13 16		GES 13		ELL Code
461		IN SGMS	s <u>16</u>	15	[TZ] 60	PIES 13		r
Ct S's w ODR		NB SGMS NB GMS	5 16 15	15 12	[LZ] 45	📕 🖉 WS 📘 11		
		NI SES	13	7	[LY] 25	VBES 📕 10		ED
		NI SGMS		6	Student Name	CtODR Race/Eth ESE ELL ED	Cd d	1.2.2.2.2.1.1.1.1.1.1.1.1.1.1.1.1.1.1.1
18313		NB Oslow NB SRMS		11 12	Student Name		Gu 4	All V
Ct Students		NI GMS	11	7 ×		14 B 9 O		0.000
	<					8 0		Grade
		Quarter				6 H 6 W		All 🗸 🗸
246		2	3	4		6 W		Reported by
Ct Suspended		4	3		Total	6 B 689		All 340 V
					Total		>	



ALTOSS is NOT included.

3.97K



District Discipline Totals

 ∇

Black vs Non-Black Risk Ratio SUS Black vs White Risk Ratio SUS Hispanic vs Non-Hispanic Risk Ratio SUS Hispanic vs White Risk Ratio SUS Ct ODR Ct Stud w ODR Ct Sus Stud 1+ Sus Ct Students Enrolled

	2.19	2.08	0.49	0.66 4409	1533	405	296 15132
			School Discipline To	als			
School	Black vs Non-Black Risk Ratio SUS	Black vs White Risk Ratio SUS	Hispanic vs Non-Hispanic Risk Ratio SUS	Hispanic vs White Risk Ratio SUS	Ct Suspension	Ct Student w C	DR Ct Student Enrolled
PIES	6.92	5.33			3	59	370
VBHS	3.26	3.15	0.53	0.82	172	431	2914
SRHS	1.83	1.89	0.71	0.89	59	171	1892
SGMS	1.52	1.67	0.95	1.12	50	139	1053
SRMS	1.45	1.14	0.38	0.42	40	201	864
TCES	1.26	1.12			7	32	676
OsloMS	0.69	0.68	0.38	0.41	40	148	906
IRA	0.77	0.60			10	41	449
ACE	4.20				13	13	27
BES					1	45	518
CES					0	49	690
DES					0	12	463
FES					0	11	575
GES					1	15	538
GMS					3	67	655
LMS					0	6	521
OMS					2	14	524
RMS					0	5	341 ⁵²⁶
SES					0	35	341
VBES	6.84		0.92		4	27	600

Suspension	Suspensions 20-21	Count of Referrals with a Suspension	Q2 Model
☐ ISS ☐ OSS	Discipline Code	Race/Eth Weekday	Q3 Model
Currently Enrolled	Fighting 39 Inappropriate Behavior/Disruption 39	W 110 Mon 27 Tue 66	All 🗸
□Y 	Disrespect/Noncompliance32Skipping (cannot be given a suspension)29	H 43 Wed 60	School
Date of Referral	Vaping - Tobacco (Other) Possession and/or Use* 24 Continuation of mid-range 19 Follows to Converse 0	O 30 Fri 47	All
12/30/2020 2/16/2021	Failure to Serve9Tobacco Possession and/or Use9Drug Possession and/or Use (excluding alcohol)*8	ED School	Charter
	Profanity 8 Tardy (cannot be given a suspension) 4.	Y 173 VBHS 98	No v
		N 93 SRHS SGMS 30	Race/Eth
246	Average Length of Suspension Administrator B H O W Total	ESE SRMS GMS 15	All 🗸
Ct ODR w Sus	5.00 5.00 4.33 5.00 3.00 4.20	OsloMS 11	ESE
201	3.67 3.00 3.50 3.00 3.40 3.00 3.25	N 201 TCES 7 Y 65 IRA 4	All 🗸
Ct S's w ODR	3.00 2.00 5.50 3.33 3.20 3.40 3.00 1.50 3.13 3.00	VBES 3 ELL OMS 2	ELL Code
22	1.50 1.67 2.25 4.80 2.93 2.00 4.00 2.67 2.00 2.83 3.00 2.46	PIES 2	All 🗸
Ct OSS Events	2.86 1.50 1.00 2.43 2.41 4.00 1.00 1.75 2.33 2.08	[LZ] 14 ACE 1 [TZ] 14 BES 1	ED
	2.00 2.00 2.00 2.00	[LY] 7 GES 1	All
158	1.67 2.00 2.33 2.00 Total 2.20 2.30 2.23 2.23	Student Name ESE Schi Sum Days Ct Events	Grade
Ct ISS Events	Quarter	N VBHS 15.00 2 N VBHS 11.00 2	All 🗸
69	1 2 3 4	N GMS 10.00 4 N SRHS 10.00 4 N SRHS 10.00 1	Reported by
Ct ALTOSS Events		Y SRHS 10.00 1	All



College and Career Acceleration

UPLOAD FILES

HOME

SEARCH REPORTS

Home

View S	School List	View Records with Upload Errors		SAVE TO EXCEL
	<u>School</u> <u>Number</u> ❤	<u>School Name</u>	Count of Records Without Any Passing Acceleration Data	Cohort = % Met CCA
<u>Select</u>	0031	VERO BEACH HIGH SCHOOL	<u>313</u>	657 = 52%
Select	0131	WABASSO SCHOOL	1	
<u>Select</u>	0291	SEBASTIAN RIVER HIGH SCHOOL	<u>147</u>	395 = 63%
Select	5001	INDIAN RIVER CHARTER HIGH SCHOOL	<u>57</u>	145 = 61%
<u>Select</u>	7001	INDIAN RIVER VIRTUAL INSTRUCTION PROGRAM	1	

Vero Beach High School

2020-2021 2021-2022 2022-2023 2023-2024

Alternative	321	701	46%	2	50	81%	130	Student Name
Center for Edu.	Ct Met CCA	Student Count	4070 Percent Met CCA		t Enr CCA	Max CCA	Students to Review	
		Full Schedule	1001 - 2007		a water with a second	7871	CCA & Not Enrolled in	1876 AN 11 N
IR Virtual -	Name	Student_ID Gd Grad Cohort	Course Title	Q1 Q2_01	Student ID	Name	GD Grad Cohort GPA Q	2 Ins Model
VIP		12 2020-2021	Access World History	A+ Schoc			12 2020-2021 4.00 Tr	ransitional
		12 2020-2021	Access World History	A+ Transi				ransitional
		12 2020-2021	Abnormal Psych	Transi				ransitional
		12 2020-2021	Abnormal	Virtua				ransitional
Sebastian		12 2020-2021	Psychology Access Algebra 1	A+ Transi			12 2020-2021 3.92 S 12 2020-2021 3.86 S	the second s
River High School		12 2020-2021	ACCESS BIOLOGY 1	A+ Schoc			12 2020-2021 3.86 S	
School		12 2020-2021	ACCESS E/S SCI	A+ Schoc			12 2020-2021 3.83 5	
		12 2020-2021	ACCESS E/S SCI	A+ Transi≚			12 2020-2021 3.78 5	10 A
	<			>			12 2020-2021 3.63 S	
Vero Beach	Studen	ts who Need CCA but Are E	nrolled Currently				12 2020-2021 3.63 S	chool
High	Name	Student_ID Gd Course Title	Q1 Q2 S1	Q2_OPTION			12 2020-2021 3.52 S	chool
School		12 Welder, SMAW	2 A A	Virtual			12 2020-2021 3.23 S	chool 🗸
		12 Welder, SMAW		School			12 2020 2021 215 C	chool
		12 Welder, SMAW		Virtual			CCA TYPE	
		12 Welder, SMAW	1 B+ B	School				
Wabasso School		12 Welder, Assista	nt 2 A A	Virtual		4.0	DE	ICT
Control 1		12 Welder, Assista	nt 2 B B+ 1	School		AP	DE	ICE
		12 Welder Assistan	ot 1 Δ Δ	Virtual				344

Seb	Sebastian River High School					2021-2022	2022-2023	2023-2024
Alternative Center for Edu.	254 Ct Met CCA	412 Student Count	62% Percent Met CCA		1 t Enr CCA	74% Max CCA	107 Students to Revie	W Student Name All V Race/Eth All V
IR Virtual - VIP	Name	Full Schedule Student_ID Gd Grad Coho 12 2020-2021	ort Course Title	Q1 Q2_01A A Schoc	Students to R Student ID Nam			n AP/IB/DE/ICE Course ort GPA Q2 Ins Model 3.77 Transitional
		12 2020-2021 12 2020-2021 12 2020-2021 12 2020-2021	1 2-D ART 1 1 2-D ART 1	B Schoc A Schoc A Schoc B Schoc			12 2020-2021 12 2020-2021 12 2020-2021 12 2020-2021 12 2020-2021	3.69 School 3.60 School 3.58 School 3.44 School
Sebastian River High School		12 2020-202 12 2020-202 12 2020-202 12 2020-202	1 2-D ART 1 1 2-D ART 1	A+ Schoc F Schoc B+ Schoc			12 2020-2021 12 2020-2021 12 2020-2021 12 2020-2021 12 2020-2021	3.43 School 3.39 Virtual 3.37 Virtual
Vero Beach	A CONTRACTOR OF A CONTRACTOR O	12 2020-2021 who Need CCA but Are	Enrolled Currently	C Schoc ^v			12 2020-2021 12 2020-2021 12 2020-2021	3.33 Virtual 3.30 Transitional 3.25 Virtual
High School	Name S	tudent_ID Gd Course Title 12 Welder, SMAV 12 Welder, SMAV	W 2 W 1	Q2 S1 Q2_(x Virtu Virtu			12 2020-2021 12 2020-2021 12 2020-2021	3.23 School 3.21 Virtual
Wabasso School		12 Welder, Assis 12 Welder Assist 12 Welder 12 SPANISH 5-B 12 NI IRSE 4ST 3	ant 1 -IB A I	Virtı Virtı Virtı B+ A Schc ۵ ۵ Schc		AP D	E IB	345CE

		Power BI Usage 1.16 - 1.29 - Al	li Dastibuarus		
Last	Frist	School	Title	Views	
Cummings	Christopher	Sebastian River High School	Principal High School	108	
Duchemin	Dawn	Storm Grove Middle School	Asst Principal Middle School	64	
Robinson	Eddie	Oslo Middle School	Principal Middle School	62	
			· · ·		Top 1
Matheny	Lyndsey	Vero Beach Elementary	Principal Elementary School	54	Top 1
Finnegan	Rachel	Beachland Elementary	Principal Elementary School	52	"Powe
Del Tufo	Susan	Beachland Elementary	Asst Principal Elementary	52	Power
Van Brimmer	Kevin	Sebastian River High School	Asst Principal Senior High	50	Users
Jones	Mintosha	Gifford Middle School	Principal Middle School	48	
Norris	Jennifer	Rosewood Elementary	Asst Principal Elementary	43	
Riskin	Robert		Asst Principal Senior High	40	
		Sebastian River High School		-	
Contri Holmes	Jacqueline Michele	Sebastian River High School Sebastian River Middle Schl	Asst Principal Senior High Asst Principal Middle School	39 37	
Ern	Natalie	Osceola Elementary	Asst Principal Elementary	37	
Kohlstedt		Sebastian Elementary	Asst Principal Elementary	35	
Shells	Ashley Christine	Oslo Middle School	Asst Principal Middle School	32	
Garcia	Kimberly	Citrus Elementary	Principal Elementary School	32	
García Taylor	Christopher	Storm Grove Middle School	Asst Principal Middle School	31	
Moree	Rachel	Pelican Island Elementary	Principal Elementary School	30	
Blidgen	Tisa	Gifford Middle School	Asst Principal Middle School	28	
Kinsley	Craig	Oslo Middle School	Asst Principal Middle School	28	
Good	Christine	Indian River Academy	Principal Elementary School	20	
Rahal	Kimberly	Citrus Elementary	Asst Principal Elementary	25	
Flores	Casandra	Rosewood Elementary	Principal Elementary School	23	
Vernette	Aretha	Dodgertown Elementary	Principal Elementary School	21	
Whitfield	Letitia	Sebastian Elementary	Principal Elementary School	21	
Keen	Jeramy	Pelican Island Elementary	Asst Principal Elementary	20	
Racine	Todd	Sebastian River Middle Schl	Principal Middle School	20	
Brown	Dariyall	Alternative Center For Educati	Principal For Alternative Educ	19	
Harris	Takeisha	Liberty Elementary	Principal Elementary School	19	
Faust	Adam	Glendale Elementary	Principal Elementary School	18	
Bacon	Chadwick	Osceola Elementary	Principal Elementary School	18	
Simpson	Scott	Treasure Coast Elementary	Principal Elementary School	18	
Thimmer	James	Sebastian River High School	Asst Principal Senior High	16	
Banack	Lynn	Glendale Elementary	Asst Principal Elementary	16	
Szpaichler	Jeremy	Gifford Middle School	Asst Principal Middle School	13	
Foster	Keandra	Storm Grove Middle School	Asst Principal Middle School	10	
Ward	Kelly	Sebastian River Middle Schl	Asst Principal Middle School	10	
Van Brimmer	Sarah	Vero Beach Elementary	Asst Principal Elementary	10	
Hart	Denny	Vero Beach High School	Principal High School	8	
Heppern	Felice	Treasure Coast Elementary	Asst Principal Elementary	8	
Davis	Meghan	Indian River Academy	Asst Principal Elementary	8	
Erickson	David	Vero Beach High School	Asst Principal Senior High	6	
Alderton	Jennifer	Fellsmere Elementary	Asst Principal Elementary	6	
Racine	Kristen	Dodgertown Elementary	Asst Principal Elementary	6	
Morgan	Rahshard	Vero Beach High School	Asst Principal Senior High	5	
Bieber	Anne	Storm Grove Middle School	Principal Middle School	4	
O'Keefe	Shawn	Vero Beach High School	Principal High School	4	
Esposito	Tabetha	Liberty Elementary	Asst Principal Elementary	4	
Gonzalez	Vanessa	Vero Beach High School	Asst Principal Senior High	4	
Ahrens	Gregory	Vero Beach High School	Asst Principal Senior High	0	
Griffin	Joy	Vero Beach High School	Asst Principal Flc	0	
Brown	Dariyall	Alternative Center For Educati	Principal For Alternative Educ	0	
Kohlstedt	Christopher	Wabasso School For Exceptional	Principal Special Ed School	0	
Kohlstedt	Ashley	Sebastian Elementary	Asst Principal Elementary	0	
Shells	Christine	Oslo Middle School	Asst Principal Middle School	0	
Kinsley	Craig	Oslo Middle School	Asst Principal Middle School	0	
Cummings	Christopher	Sebastian River High School	Principal High School	0	
Bieber	Anne	Storm Grove Middle School	Principal Middle School	0	
Taylor	Christopher	Storm Grove Middle School	Asst Principal Middle School	0	



Joint Plan Explanation of Artifacts for Action Steps

School District of Indian River County #SDIRCStrongerTogether

achievement and discipline disparities and follow -up action steps.

Date:

2/17/2021

Office/Department(s): Strategic Planning & Student Services

Report generated by:	Brian McMahon
-----------------------------	---------------

Action Step (please	Joint Plant Section VI – African American Achievement / Resource Allocation
include the	Action Step:
description provided	Conduct DataCom reviews with principals to identify identified needs related to

Explanation of Evidence:

in the District Progress Update Joint Plan):

DataCom is an integral part of the continuous feedback loops employed by schools and the district to ensure students receive what they need to be successful. Following Impact Reviews (classroom walk throughs at each school), principals gather with district senior staff to conduct DataCom. For each datacom, a Power BI Dashboard is built to center discussions around data that enables school and district leaders to quickly and dynamically disaggregate real-time data according to the needs of that school. Principals respond to this dashboard by detailing the data-based concerns, their action plan to address those concerns, and any needs they require to fully implement their action plan. For this DataCom, the Power BI dashboard built fed off of the Goal Tracker Dashboard. The Goal Tracker dashboard enabled schools to set school grade component goals and be able to see the exact students who would need to achieve in that component to meet the goal. For this DataCom, the department added a multivariate regression model to predict school grades based off of current student progress monitoring scores. This dashboard further allowed schools to disaggregate the predictions across a variety of demographics including race/ethnicity.

The evidence attached includes a screenshot of the PowerBI Dashboard. The dashboard provides a 3-year historical trend of each school grade component, each school's goals, and the predictive model results. There is a student detail page that further disaggregates the predictive model allowing staff to examine each component by a variety of demographics including grade, race/ethnicity, ESE status, economic status, instructional model, English Language Learner status, among others.

Results of Action Taken:

During DataCom, principals identified their greatest needs based on the dashboard, informed District Senior Leadership and Cabinet of their action plan to provide interventions and identified any needs they would require to meet their action plans. Because of the large number of students returning from a virtual and/or transitional instructional model, there was a focus on how to quickly integrate students into the community of the school, quickly assess students to determine where any deficiencies may exist academically, and incorporate appropriate interventions to address the deficiency.

Beyond the DataCom session, follow up meetings were scheduled with three schools (SRHS, VBHS, and GMS) to provide further support in problem solving.

Reflection/Next Steps: The dashboard is set to pull live data so as students continue to progress monitor, the dashboard will recalculate predictions based on the new scores. Additionally, to alleviate the need for multiple assessments for returning students, a comprehensive assessment in multiple subjects was added to the predictive model. Schools will continue to use this dashboard to drive interventions for students not predicted to achieve.

Screenshot of Power BI Dashboard, pulled 2/19/21.

III Power Bl School Grade	IR_GoalTracker Data updated 2/19/21 🗸	P Search	
« D+	ile 🗠 🛶 Export 🗠 🖆 Share 🗠 🕫 Chat in Teams 😳 Comment \cdots 👘	D v D v O	
School Grade	Goal Tracker Year Total Partie Percent Total Goads Pic total C adapted to		
HS_CCA ···································			
StudentList	Breakdown of 20-21 Predictions by School Grade Component Component News 1 Autor 1 Auto	NOA BEACH BEACH	
StudentDetail			
- Go back			

Photo and Tweet Sent 1/30/21 following DataCom:





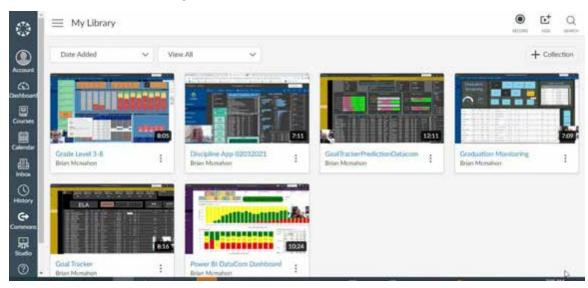
Joint Plan Explanation of Artifacts for Action Steps

School District of Indian River County #SDIRCStrongerTogether

Date: 2/17/2021 Office/Department(s): Strategic Planning & Student Services Report generated by: Brian McMahon Action Step (please Joint Plan Section VI – African American Student Achievement / Resource Allocation Action Step: include the Provide additional district problem solving and technical support to schools, as • description provided identified as needed through district data reviews, related to identified achievement in the District Progress and discipline disparities. **Update Joint Plan): Explanation of** Trainings were provided to various personnel on how to use the various Power BI **Evidence:** Dashboards. These trainings are a continuation of trainings provided to both district- and school-based leadership teams. The evidence provided detail of the dates of these trainings and targeted personnel. Additionally, training videos were made and provided to users through email and the Collaborator. **Results of Action** Users gained a deeper understanding of how to use Power BI to inform decisions. As each Taken: dashboard is implemented, it's vital district- and school-based leadership teams understand the data definitions, why data is presented the way it is, and how to use that specific dashboard. Additionally, as the various personnel groups are introduced to the dashboards and begin to use them, the trainings provide an opportunity for leaders to provide feedback on the user interface of the dashboard, the functionality of the dashboard, and suggestions for any enhancements or additions to ensure the dashboard meets their needs. Currently, the district employs dashboards in the following areas: student attendance, student discipline, ESE Least Restrictive Environment, Early Warning System, a graduation monitoring system, middle school acceleration, high school college and career acceleration, School Grade Goal Tracker, and grade level dashboards that provide detailed data on progress monitoring measures including iReady, Unit Assessments, FLKRS, and DIBELS.

Reflection/Next Steps:Trainings will continue to be held as new dashboards are rolled out. Additionally, enhancements to existing dashboards will continue to be implemented to refine, improve, and augment data available.

Screenshot of Canvas Training Videos



Power BI Master Training Plan: 2020 - 2021

Tentatively Scheduled Trainings						
Target Audience	Dates	Торіс				
Assistant Principals	10/21/2020	Power BI				
Rosewood Magnet	10/28/2020	Leadership Team				
Principals	11/4/2020	DataCom				
Sebastian River High School	11/5/2020	Leadership Team				
Principals	11/10/2020	DataCom				
Department Chairs	11/13/2020	Power BI				
Transportation	11/17/2020	Discipline Data				
District Leadership	11/18/2020	High School Acceleration				
Resource Specialists	11/19/2020	LRE				
Resource Specialists	11/30/2020	LRE				
Psychologists	12/1/2020	Power BI				
Principals	12/2/2020					
Secondary	12/4/2020	Early Warning System				
Vero Beach High School - FLC	12/7/2020	Discipline Data				
Oslo MS	12/8/2020	Discipline Data				
Sebastian River High School	12/10/2020	Discipline Data				
Vero Beach High School - Main Campus	12/11/2020	Discipline Data				
Pelican Island Elementary	12/14/2020	Power BI				
School Counselors	12/15/2020	Power BI				
Interentionists	1/19/2021	Power BI: Goal Tracker				
Assistant Principals	1/22/2021	Power BI: Goal Tracker				
VBHS	1/25/2021	School Grades, Power BI: Goal Tracker				
Coaches and Department Chairs	1/28/2021	Power BI: Goal Tracker				
VBHS	1/29/2021	Follow up to DataCom				
SRHS	1/29/2021	Follow up to DataCom				
Coaches and Department Chairs	1/29/2021	Power BI: Goal Tracker				
Assistant Principals	2/3/2021	Power BI: Goal Tracker				
GMS	2/9/2021	Follow up to DataCom				
Transportation	2/10/2021	Power BI: Discipline				

Joint Plan Section VII – Student Assignments

Joint Plan – District Progress Update – Action Steps & Artifacts January 2021 - March 2021

Joint Plan Section VII – Student Assignments

Required Goal: Each year, the percentage of African American students assigned to individual schools should be consistent with the percentage of African American students represented in the School District. The School District will continue the practice of curricular and programmatic choice in assigning students who may reside outside an attendance area of school on a space available basis. *Joint Plan Section VII Page 7*

Action Steps

- Communicate parent/family feedback related to school choice to school administrators for further improvements or modifications to programming.^{1,4}
- Publicize school choice programming and application through multiple approaches.²
- Develop options and recommendations for the Master Plan based upon the draft "State of the Schools" report.³

Staff Responsible

R. Fagan, Chief Financial Officer

P. Dampier, Assistant Superintendent of Strategic Planning & Support Services

R. Bethel, Director of Student Services

J. Kastensmidt, Program Specialist for Support Services

C. Batory, Student Assignment Coordinator

C. Jacobs, Director of Strategic Initiatives & Systems Compliance

C. Emerson, Director of Instructional Innovation

C. Maddux, Public Information Officer

Considerations for Monitoring Progress

- What trends in parent/family feedback related to school choice were identified?
- Has the percentage of African American students accessing school choice programming increased over time?
- Have options and recommendations related to the Master Plan been generated?

Action steps also support the following recommendations made by the 2019 Equity Committee:

¹A study to research why some schools are more racially identifiable than others.

- Ask parents that chose school choice to give feedback on reason for not attending their zoned school. ²Provide documentation of strategies and plans implemented to achieve compliance with student assignment. ³A student to research why some schools are more racially identifiable than others.
 - The District should consider doing a rezoning study because Storm Grove Middle has 1073 students, Oslo Middle – 926, Gifford Middle – 651, and Sebastian River Middle – 900. How will those schools be impacted by Somerset's opening? By school choice?

⁴Provide documentation that will assist Committee in determining if student enrollment is affected by students not having access to transportation to their school of choice (original recommendation made for Section VIII of the Joint Plan).

Artifacts of Actions Taken: Summary of parent/family feedback related to school choice and examples of publicity related to school choice programming, log of School Messenger calls to families, flyer and help documents, options and recommendations for the Master Plan.

Progress Update

To better understand the factors driving enrollment of students in a school of choice, the parents/families of students enrolled on school choice were sent a School Choice Feedback Survey. The results of this survey were summarized in February 2021 and sent out to school leaders to support further enhancements to school choice programming. 175 parent/families responded to the survey, with 7% of the total respondents being parents/families of African American

students. A review of the results revealed that there a high degree of similarity in the factors indicated by African American parents/families and all parents/families that contribute to their reasons for selecting school choice. However, it is important to note that only 12 parents/families of African American students responded to the survey. The top reasons that were provided for selecting a school of choice included: academic reputation, convenience of location, special program offerings, school focus/theme/area of emphasis, and behavioral and social emotional supports.

During October 2020, the District began publicizing open enrollment for magnet and choice programming for the 2021-2022 academic year. During the November 1, 2020 – January 15, 2021 open enrollment window, 140 applications for African American students were submitted for a school choice option, with 100% of applications for African American students being accepted. For the 2020-2021 academic year 136 applications for African American students were accepted for school choice as compared to 140 application for the 2021-2022 academic year, showing only a slight increase in the number of applications accepted for African American students for school choice for 2021-2022. Beginning March 1, 2021, a second open enrollment campaign and window will be offered for the 2021-2022 academic year, with additional efforts being made to ensure open enrollment information is well-advertise with African American families.

SDIRC Magnet and Choice Count and Percentage Accepted for 20-21 and 21-22 Retrieved 02/22/21									
		20	20-2021		2021-2022				
School	African American Count Accepted	Other Count Accepted	Total Count Accepted	Percentage of Total Student Applications Accepted that are from African American Students	African American Count Accepted	Other Count Accepted	Total Count Accepted	Percentage of Total Student Applications Accepted that are from African American Students	
BES	8	45	53	15%	6	37	43	14%	
CES	5	9	14	36%	3	12	15	20%	
DES	10	0	10	100%	1	0	1	100%	
FES	0	2	2	0%	1	4	5	20%	
GES	2	28	30	7%	10	31	41	24%	
IRA	2	7	9	22%	5	3	8	63%	
LMS	13	72	85	15%	16	95	111	14%	
OMES	14	72	86	16%	22	82	104	21%	
PIE	2	13	15	13%	1	13	14	7%	
RMS	28	60	88	32%	30	66	96	31%	
SES	2	2	4	50%	4	2	6	67%	
TCE	7	8	15	47%	2	17	19	11%	
VBE	6	2	8	75%	4	17	21	19%	
GMS	1	15	16	6%	5	14	19	26%	
OMS	10	21	31	32%	9	14	23	39%	
SRMS	6	28	34	18%	7	30	37	19%	
SGMS	6	42	48	13%	13	54	67	19%	
SRHS	5	3	8	63%	1	6	7	14%	
VBHS	9	46	55	16%	0	4	4	0%	
Total	136	475	611	22%	140	501	641	22%	

Racial Representation of Students by School Retrieved 02/23/21						
School	African American	White, Non-Hispanic				
District	18%	51%				
Alternative Center for Education	77%	19%				
Beachland Elementary School	17%	53%				
Citrus Elementary School	20%	42%				
Dodgertown Elementary School	52%	18%				
Fellsmere Elementary School	3%	6%				
Gifford Middle School	35%	40%				
Glendale Elementary School	17%	59%				
Imagine Schools at South Vero*	5%	81%				
Indian River Academy	25%	36%				
Indian River Charter High School*	4%	74%				
Liberty Magnet School	15%	60%				
North County Charter School*	12%	66%				
Osceola Magnet School	17%	58%				
Oslo Middle School	24%	43%				
Pelican Island Elementary	22%	60%				
Rosewood Magnet School	20%	64%				
Sebastian Charter Junior High*	7%	67%				
Sebastian Elementary School of the Arts	30%	49%				
Sebastian River High School	11%	50%				
Sebastian River Middle School	13%	43%				
St. Peter's Academy*	49%	3%				
Storm Grove Middle School	11%	59%				
Treasure Coast Elementary School	12%	65%				
Vero Beach Elementary School	30%	37%				
Vero Beach High School	20%	52%				
Wabasso School	27%	48%				

*The District does not oversee the enrollment of students at charter schools.



Joint Plan Explanation of Artifacts for Action Steps

School District of Indian River County #SDIRCStrongerTogether

2/20/2021 Date: **Office/Department(s):** Office of Strategic Planning & Support Services **Report generated by:** Julie Kastensmidt, Program Specialist Support Services **Action Step (please** Joint Plan Section VII – Student Assignment include the Action Plan Steps: Publicize school choice application through multiple approaches. description provided in the District Progress **Update Joint Plan): Explanation of** The School District has implemented many new strategies during the current school year to **Evidence:** open school choice opportunities for our students. This began by tasking school principals with branding their school. Next, schools, along with the district, began highlighting their school's programs to the public. This took place via School Choice Fairs, Facebook Live sessions, School videos, a school choice publication on the district website, and social media. Student Assignment in collaboration with Technology Services, implemented online enrollment using the Focus platform. This included the Magnet and Choice Application. Online enrollment gives families the opportunity to fill out applications any time of the day without having to come into an office. This will also streamline the data collection process for the district moving forward. The district began publicizing the Magnet and Choice Open Enrollment the first week in October 2020 via School Messenger calls, social media, and flyers on the home page on our website that linked to our redesigned enrollment webpages. The evidence attached is as follows: Magnet and Choice placements comparison data by race, a log of School Messenger calls publicizing open enrollment from Magnet and Choice, and flyers used to publicize. **Results of Action** As a result of publicizing the open enrollment of the Magnet and Choice Application, 140 Taken: African American students applied for a Magnet or Choice program. This population represents 22% of the total population of students who applied during the open enrollment window from November 1, 2020 – January 15, 2021. All 140 (100%) African American students were offered a seat in a program of choice. Reflection/Next Steps:Currently, we are in the ten-day window for parents to accept or decline the seat offered. In collaboration with the Director of School Innovation and the Coordinator of Equity and Family

Involvement, March 1, 2021 we are launching another enrollment campaign. The Director of

School Innovation is working with school principals, who have additional openings, on creative ways to market his/her school for this next enrollment campaign. The Coordinator of Equity and Family Involvement is working to get information to our African American families about the upcoming enrollment period.

	SDIRC Magnet and Choice									
	Count and Percentage Accepted for 20-21 and 21-22 Retrieved 02/22/21									
		20	20-2021	Ketheveu 02/	2021-2022					
School	African American Count Accepted	Other Count Accepted	Total Count Accepted	Percentage of Total Student Applications Accepted that are from African American Students	African American Count Accepted	Other Count Accepted	Total Count Accepted	Percentage of Total Student Applications Accepted that are from African American Students		
BES	8	45	53	15%	6	37	43	14%		
CES	5	9	14	36%	3	12	15	20%		
DES	10	0	10	100%	1	0	1	100%		
FES	0	2	2	0%	1	4	5	20%		
GES	2	28	30	7%	10	31	41	24%		
IRA	2	7	9	22%	5	3	8	63%		
LMS	13	72	85	15%	16	95	111	14%		
OMES	14	72	86	16%	22	82	104	21%		
PIE	2	13	15	13%	1	13	14	7%		
RMS	28	60	88	32%	30	66	96	31%		
SES	2	2	4	50%	4	2	6	67%		
TCE	7	8	15	47%	2	17	19	11%		
VBE	6	2	8	75%	4	17	21	19%		
GMS	1	15	16	6%	5	14	19	26%		
OMS	10	21	31	32%	9	14	23	39%		
SRMS	6	28	34	18%	7	30	37	19%		
SGMS	6	42	48	13%	13	54	67	19%		
SRHS	5	3	8	63%	1	6	7	14%		
VBHS	9	46	55	16%	0	4	4	0%		
Total	136	475	611	22%	140	501	641	22%		

SchoolMesser	nger Address Book (add	resses.php?origin=nav) Accou	Indian River County School Dist nt(account.php) Help.(help/index.php) Logout.(index.php?logout=1)
Deehboerd (etert.php)	Broedcests (ilete.php)	Reports (reports.php)	System (contacts.php)

Reports (reports.php) Call Distribution (reportsystemdistribution.php)

Broadcast Summary - Choice Waiting List Choice

Summar	y									
Broadcest Summary	Broadcast Name	Brondcast	Submitted	Scheduled Date	Scheduled Time	First	Sintue	Recipionts	9 of Phones	e of Emails
		Туре	ay .							

Broadcast Summary - Choice Waiting List Magnet

Summar	y									
Broadcasi Summary	Broadcast Name	Broadcast Type	Submitted by	Scheduled Date	Scheduled Time	First Pass	Status	Recipiente	• of Phones	e of Emails
		and the second se			and the second					1

Broadcast Summary - Open Enrollment 1st Reminder

Summar	y									
Broadcast Summary:	Broedcest Name	Broadcast Type	Submitted by	Scheduled Date	Scheduled Time	First Pase	Statue	Recipiente	e of Phones	e of Employ
	Open Enrollment 1st Reminder	General	beloyc	Dec 13, 2020 - Dec 13, 2020	10:00 am - 11:00	00:15	Complete	16522	26688	487

Broadcast Summary - Open Enrollment 2nd Reminder

Beck SR	stresh Seve/Sched	58.1								
Summar	у									
Broadcast Summary:	Broadcast Name	Broadcast Type	Submitted by	Scheduled Date	Scheduled Time	First Pase	Statue	Recipionte	e of Phones	e of Emails
	Open Enrollment 2nd	General	betoryc	Jan 5, 2021 - Jan 5,	9:00 am - 10:00	00:19	Complete	18553	26724	489

Broadcast Summary - Magnet and Choice Reminder 021621

Summar	y									
Broadcast Summary:		Rroadcast Type	Submitted by	Scheduled Date	Scheduled Time	First Pass	Statue	Recipients	e of Phonee	e of Emails
	Magnet and Choice Reminder 021621	General	batoryc	Feb 16, 2021 - Feb 16, 2021	5:30 pm - 6:30 pm	00:06	Complete	309	396	0

School Messenger Calls to Publicize Magnet and Choice Open Enrollment by Race

December 13, 2020

Distinct Count of ID	Column Labels												
Row Labels	Answered	Blocked	Busy	Consent Denied	Discon nect	Duplica te	Inacti ve	Machin e	No Answer	No Phone #	No Phone Selected	Unk now n	Gran d Total
						1							1
#N/A	402	205	31	1	15	309	2	758	18	33	1285	19	1706
American Indian or Alaskan Native	8	1	1		1	6		11			7		25
Asian or Pacific Islander	95	16	8	1	9	89		111	3		87	3	267
Black, Non-Hispanic	727	218	166	1	64	1124	4	1076	72	6	691	30	2845
Hispanic	1094	324	116		48	1415	2	1574	37	3	676	45	3891
Other	156	48	30		10	189	1	273	12		171	8	616
White, Non-Hispanic	2114	486	175	3	108	2148	7	3504	56	10	2164	76	7171
Grand Total	4596	1298	527	6	255	5281	16	7307	198	52	5081	181	1652 2

January 5, 2021

Distinct Count of ID	Column Labels												
Row Labels	Answer	Blocke d	Busy	Consent Denied	Discon nect	Duplica te	Inactiv e	Machi ne	No Answer	No Phone #	No Phone Selected	Unkno wn	Grand Total
						2					1		2
#N/A	337	200	4	1	20	304	2	839	18	35	1283	17	1684
American Indian or Alaskan Native	6	1	1		1	6		13	1		7		25
Asian or Pacific Islander	110	16	2	1	8	88		104	3		87	1	266
Black, Non-Hispanic	952	214	23	1	59	1120	4	975	82	7	690	36	2847
Hispanic	1360	321	39		48	1414	2	1391	40	3	678	43	3898
Other	216	48	4		12	192	1	249	11		171	5	623
White, Non-Hispanic	2550	486	35	3	112	2158	7	3196	61	11	2168	91	7208
Grand Total	5531	1286	108	6	260	5284	16	6767	216	56	5085	193	16553





Indian River Schools @IRCSchools · Oct 9, 2020

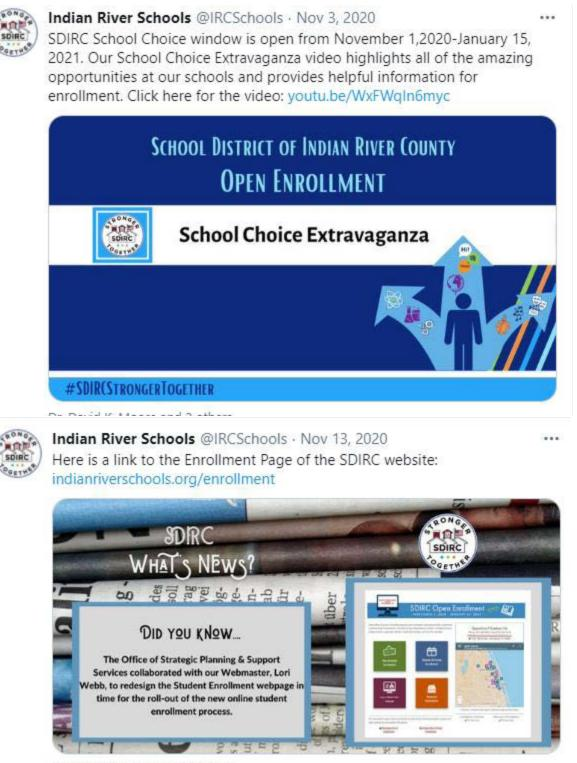
•••

Create your FOCUS Parent Portal account today! Click the link to access a tutorial video on creating a Parent Portal account and linking your students to your account. Create your FOCUS Parent Portal account today, and stay connected!

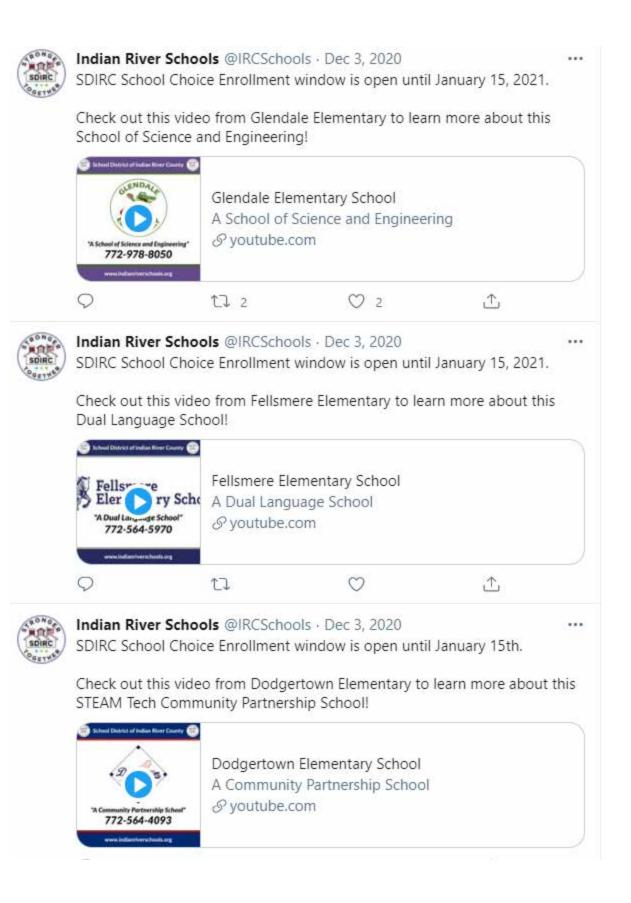
youtu.be/IOeas8tp-Kc

Focus Parent Portal	
SDIRC SDIRC	
OGETHER BOOM	

Dr. David K. Moore and 9 others



Dr. David K. Moore and 2 others



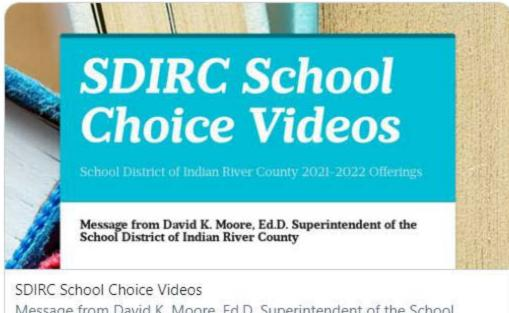






Indian River Schools @IRCSchools · Jan 14

SDIRC School Choice window is only for two more days! Here is a link to our School Choice Booklet which includes information on enrollment as well as videos of each of our schools:



Message from David K. Moore, Ed.D. Superintendent of the School District of Indian River County & smore.com



Indian River Schools @IRCSchools · Jan 14

SDIRC School Choice window is open from November 1, 2020-January 15, 2021! Here is a link to our School Choice Booklet which includes information on enrollment as well as videos of each of our schools: smore.com/9r5b7-sdirc-in...

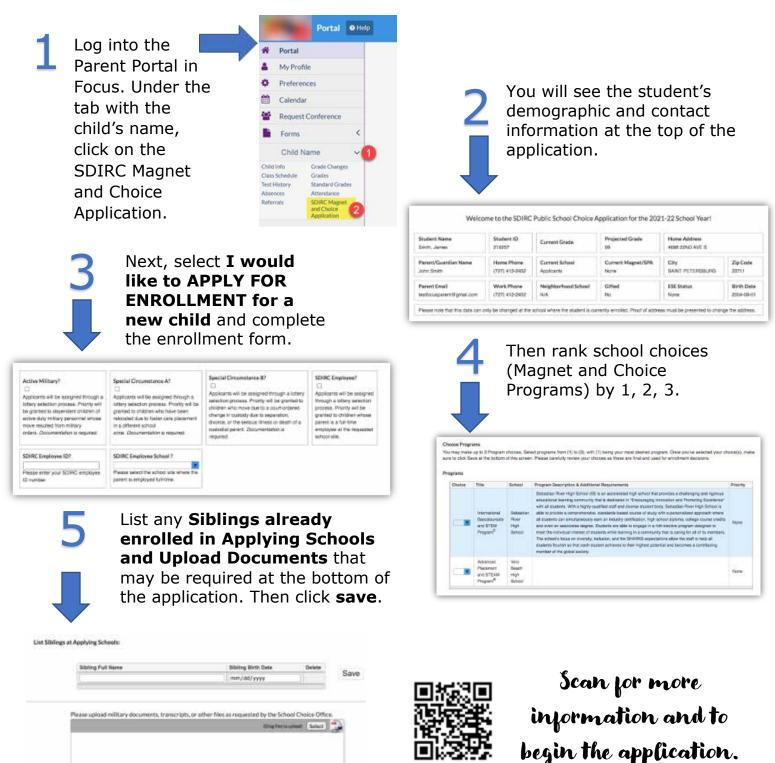




The School District of Indian River County Office of Strategic Planning & Support Services Department of Student Services

Online Magnet and Choice Application Process

Current Student – Magnet and Choice Application





Joint Plan Explanation of Artifacts for Action Steps

School District of Indian River County #SDIRCStrongerTogether

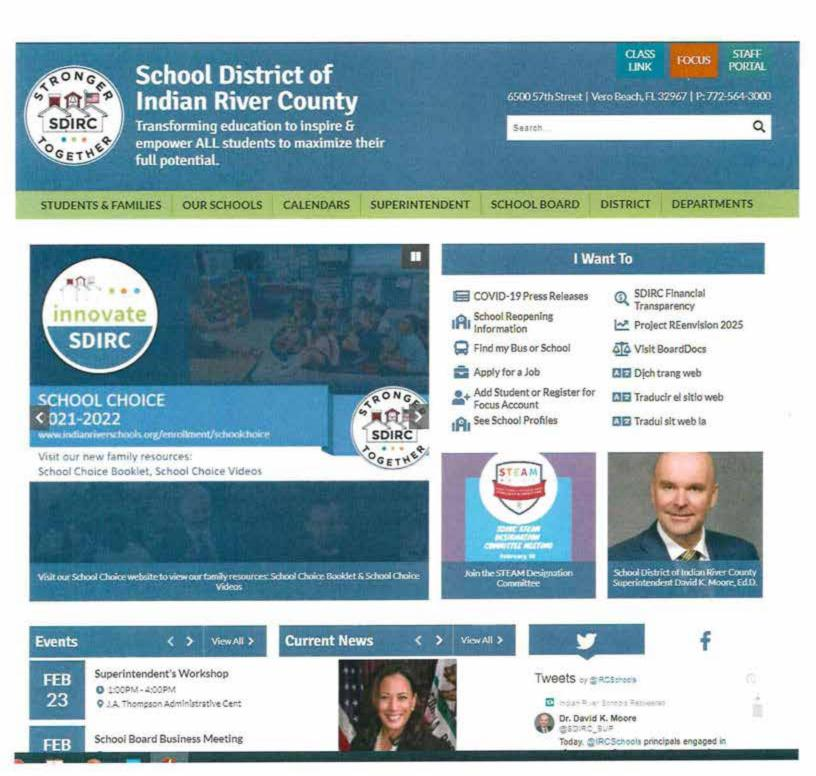
Date:	2/18/2021
Office/Department(s):	Office of Communications Office of Strategic Planning and Support Services Department of Instructional Innovation Department of Technology Services
Report generated by:	Cristen Maddux, Public Information Officer
Action Step (please include the description provided in the District Progress Update Joint Plan):	 Joint Plan Section VII – Student Assignment Action Steps: Publicize school choice programming and application through multiple approaches.

Explanation of Evidence: The Office of Communications began the school year surveying our community to gather information regarding preferred methods of communication. Following the survey, we promoted our School Messenger SMS messaging and shared information on all communication platforms allowing families to "opt-in" to receive District SMS messages. The Office of Communications also launched a FOCUS Parent Portal campaign to encourage families to download the SDIRC Focus app, and explain the benefits of using this app to stay connected to their students, schools, and information that was being distributed. These beginning steps supported the new initiatives that were launched, including School Choice. Our office worked with Strategic Planning and Support Services and the Instructional Innovation offices to coordinate the production of our school choice videos highlighting the programs at each school. Our school choice booklet was designed in collaboration with the Office of Instructional Innovation and school administrators to include information helpful in assisting families to select the school with the program that best meets the educational interests of their student(s). We publicized our School Choice videos on all district social media platforms (Facebook, Twitter, and YouTube), our Education Channels, district website, School Messenger calls and SMS messages. We opened the School Choice window in November with the "School Choice Extravaganza" Live stream on 11/10/20 with Cindy Emerson, Director of Instructional Innovation explaining school choice options and resources available to families. On 11/19/20 we held a Town Hall highlighting School Choice with Dr. Moore and Cindy Emerson where each school choice program was reviewed. During this

session, the online enrollment options were explained along with ways to enroll in-person, or where district computers would be available for use, if internet access was not available or convenient for a family. We collaborated with our webmaster, the Office of Strategic Planning and Support Services, and the Office of Innovation to create a School Choice webpage that included digital school choice brochures in English and Spanish, our school choice videos highlighting each school, leadership contact information, transportation information, and a direct link to the enrollment process with information and deadlines.

Results of Action Taken: As a result of publicizing the open enrollment of the Magnet and Choice Application, 140 African American students applied for a magnet/choice program. This population represents 22% of the total population of students (641) who applied during the open enrollment window from November 1, 2020 - January 15, 2021. All 140 (100%) of African American students who applied were offered a seat in a program of choice. Upon reviewing these results, we reached out to various community members and organizations to gather ideas for distributing information to those in our community who may not use or have access to the internet. We have collaborated in planning a second round of school choice for those who are new to our district or did not participate in the first round.

Reflection/Next Steps: A second round of School Choice will begin on March 1 for those families who may be new to the community or did not get a chance to participate in the first round of school choice. A Facebook Live Session with Dr. Moore and Cindy Emerson will be held on Friday, February 26, and will once again feature the programs at each individual school and provide information for enrollment. All of the communication methods used for the first round of school choice will be used again for the second round, in addition to providing hard copies of flyers to targeted groups and organizations in our community to ensure everyone has an equal opportunity to receive information. An email distribution group of community leaders will be collected and compiled to share information quickly and efficiently, as it is shared online. This information can be printed and distributed directly by these community members and their organizations, or they can request for hard copies of the information to be delivered to specific locations.



1	
Z	
1	
2	
2	
4	
DEPARTMEN	
ā	
H	
DISTRICT	
¥.	
to	
×	
-	
-	
-	
2	
AF	
0	
BOARI	
- C1	
8	
¥	
CHOOI	
S	
-	
15	
5	
ίω –	
0	
Z	
Ħ	
z	
R	
9	
UPE	
SUPERINTENDEN	
SUPE	
SUPE	
CALENDARS SUPE	
S CALENDARS S	
S CALENDARS S	

School District of Indian River County > Departments > Curriculum & Instruction > Instructional Innovation > School Choice Programs

C A- A+

1

S

Instructional Innovation

21st Century Community Learning Center

Extended Day Program

School Choice Programs

Choice Videos SDIRC School

School District of Indian River County 2021-2022 Offerings

Message from David K. Moore, Ed.D. Superintendent of the School District of Indian River County



Click to view School Choice Videos

Go to Magnet & Choice Enrollment

Director of Instructional Innovation SCINDY Emerson. Questions? 772-564-3092





SDIRC Choice Booklet



Folleto De Seleccion Educativa

OGETHS

SDIRC

SDIRC School Choice - View of our Schools ShowID: 1444 TRT: 48:35

Runs: 1/1/21 - 2/17/21

Day	Date	Time	Channel	
Wermeuday	2/17/2021	R:00100 P	M Education C	hannel
	2/17/2021	5t00:00 P	M Education C	hannel
	2/17/2021		I Education G	hennel
	2/16/2021	1:30:00 P	M Education C	hannel
	2/15/2021	8130.00 P	A Education C	hannel
	2/15/2021	3130100 P	M Education C	hannel
	2/15/2021	A 00:00 IL	M Education ()	hannel
	2/14/2021	a:30:00 P	4 Education C	hanne
	2/14/2021	3:30:00 P	4 Education C	hannel
	2/14/2021	11:50:00 A	M Education C	hannel
	2/13/2021	8:30100 P	M Education C	hannei
	2/13/2021	3136(60 P	A Education C	hannel
	2/13/2021		M Education C	
	2/12/2021		A PURCATION C	
	2/12/2021		M Education C	
	2/12/2021		9. Education C	
	2/7/2021		M Education C	
	2/7/2021		M Education ()	
	2/7/2021		M Education C	
	2/7/2021		4 Education C	
	2/7/2021		✓ Education C	
	2/7/2021		 Education C 	
	2/7/2021		M Education C	
	2/6/2021		M Education C	
	2/6/2021		4 Education C	
	2/6/2021		4 Education C	
	2/6/2021		M Education C	
	2/5/2021	12:01:55 P		
	2/6/2021		M Educatión C	
	2/6/2021		1 Education C	
	2/5/2021		M Education C	
	2/5/2021		Education C	
	2/4/2021		M Education C	
	2/2/2021		4 Education C	
	2/2/2021		M Education C	
	2/1/2021		M Education C	
	2/1/2021		4 Education C a Education C	
	2/1/2021		4 Education C	
	1/31/2021		4 Education C 4 Education C	
	1/31/2021	4:00:00 P		
	1/31/2021		A Education C	
	1/31/2021		1 Education C 4 Education C	
	1/31/2021		/ Education C	
	1/31/2021		Education C	
	1/31/2021		 Education C 	
	1/30/2021	CENTRA E	a constantin de	08111150

1/30/2021	5:00:00 PM Education Channel
1/30/2021	4:00 00 PM Education Channel
1/30/2021	2:00.00 PM Education Channel
1/30/2021	2190:00 PM Education Channel
1/30/2021	L0.30:00 AM Education Channel
1/30/2021	5:30:50 AM Education Channel
1/29/2021	5:30:00 PM Education Channel
1/15/2021	1 00:00 PM Education Channel
1/15/2021	11:00:00 AM Education Channel
1/15/2021	9:00:00 AM Education Channel
1/14/2021	8:00.00 PM Education Channel
1/13/2021	7154100 PM Education Channel
1/13/2021	6:24:00 PM Education Channel
	4:24:00 PM Education Channel
1/13/2021	2.24100 PM Education Channel
1/13/2021	12124-00 PM Education Channel
1/13/2021	10:00:80 AM Education Channel
1/13/2021	10:30:00 AM Education Channel
1/12/2021	
1/12/2021	9:00:00 AM Education Channel
1/11/2021	3160100 PM Education Channel
1/11/2021	7:30.00 PM Education Channel
1/11/2021	6:30:00 PM Education Channel
1/11/2021	5:00:00 PM Education Channel
1/11/2021	5:08:00 PM
1/10/2021	6:30:00 PM Education Channel
1/10/2021	6:30:50 PM Education Channel
1/10/2021	4:30:00 PM Education Channel
1/10/2021	2130-00 PM Education Channel
1/10/2021	12:30:00 PM Education Channel
1/10/2021	10:30:00 AM Education Channel
1/10/2021	B:30:00 AM Education Channel
1/9/2021	8:30:00 PM Education Channel
1/9/2021	6130100 PM Education Channel
1/9/2021	4:30:00 PM Education Channel
1/9/2021	2:30:00 PM Education (Channel
1/9/2021	LZ.30100 PM Education Channel
1/9/2021	10:30:00 AM Education Channel
1/9/2021	6:30:00 AM Education Channel
1/8/2021	8:30:00 PM Education Channel
1/8/2021	6130:00 PM Education Channel
1/8/2021	4:30:00 PM Education Chennel
1/8/2021	2:00:00 PM Education Channel
1/7/2021	5:30:00 PM Education Channel
1/7/2021	6:30:00 PM Education Channel
1/7/2021	7130100 PM Education Channel
1/7/2021	6130:00 PM Education Channel
1/7/2021	5130100 PM Education Channel
1/7/2021	4130100 PM Education Channel
1/7/2021	3:30:00 PM Education Channel
1/7/2021	2130:00 PH Education Channel

	1/7/2021	2:00:00 PM
Thursday	1/7/2021	1:30:00 PM Education Channel
	1/6/2021	8.00.00 PM Education Channel
	1/6/2021	5:30:00 PM Education Channel
	1/6/2021	3100100 PM Education Channel

۵۵ ۵۰۰ م

School District of Indian River County Published by Cetter Modeux O - January 15-11

Today is the last day to enroll in the SDIRC School Choice Option program. SDIRC's School Choice Option allows families to choose what school is best for their student. Here is a link to our School Choice Booklet which includes information on enrollment as well as videos of each of our schools:

https://www.smore.com/9r5b7-sdircinstructional-innovation

Edit

1.0





School District of Indian River County

Published by Cristen Mantus O Jamuery 14 III

SDIRC School Choice window is open from November 1, 2020-January 15, 2021/ SDIRC's School Choice Option allows families to choose what school is best for their student. Here is a link to our School Choice Booklet which includes information on enrollment as well as videos of each of our schools: https://www.snnce.com/BrSb7-sdireinstructional-innovation

Edit





School District of Indian River County Rubineed by Crister Moddue @ Jamaery 12 18

SDIRC School Choice window is open from November 1, 2020-January 15, 2021: SDIRC's School Choice Option allows families to choose what school is best for their student. Here is a link to our School Choice Booklet which includes information on enrollment as well as videos of each of our schools:

0

1

https://www.smore.com/9r5bT-pdircinstructional-innovation

Edit





School District of Indian River County

Pulpighed by Cristen Maddus, O January 11-III

SDIRC School Choice window is open from November 1, 2020-January 15, 2021! SDIRC's School Choice Option allows families to choose what school is best for their student. Here is a link to our School Choice Booklet which includes information on enrollment as well as videos of each of our schools: https://www.amore.com/9r%b7-scirc-instructional-innovation

Edit







School District of Indian River County Published by Cristen Maddux 💿 January 12 🔇

Have you created a Parent/Guardian Account in Focus?

Focus is the Student Information System (SIS) the district uses to manage student information. The Focus Parent Portal provides parents with instant access to their child's grades, attendance, class schedules, and other information. Parents can also use Focus to message teachers, fill out and submit forms, and get important announcements. Stay connected to your child's education by setting up a Parent Focus Account today... See More



....



School District of Indian River County Published by Cristen Maddux 🔍 January 7 🔇

SDIRC School Choice Enrollment window is open until January 15, 2021.

Check out this video from Vero Beach High School to learn more about this Advanced Placement and STEAM Program Schooll

https://www.youtube.com/watch?v=LoiwCLKJdyE...





"Advanced Placement and STEAM program school " 772-564-5600

	www.indianriverschools.org		
YOUTUBE.COM Vero Beach High School Advanced Placement and ST			
1,093 People Reached	15 Engagements		Boost Post
O 1			1 Share
🖒 Like	💭 Comment	🖒 Share	8.*
Comment as School	District of Indian River County	0	000



School District of Indian River County Published by Cristen Maddux @ January 7 · @

SDIRC School Choice Enrollment window is open until January 15, 2021. Check out this video from Sebastian River High School to learn more about this International Baccalaureate and STEAM Program School! https://www.youtube.com/watch?v=w9ri4rSgckA...

School District of Indian River County

Sebastian River High School



" International Baccalaureate and STEAM program school " 772-564-4170

	www.indianriverschools.or	8	
YOUTUBE.COM Sebastian River High S International Baccalaurea	School te and STEAM program school		
486 People Reached	0 Engagements	1	Boost Post
🖒 Like	💭 Comment	🖒 Share	8.
Comment as Scho	ol District of Indian River County	٢	009

....



School District of Indian River County Published by Cristen Maddux O January 6 - 3

SDIRC School Choice Enrollment window is open until January 15. 2021. Check out this video from Storm Grove Middle School to learn more about this STEAM School Focused on the Environment and Artsl

https://www.youtube.com/watch?v=47HeBwgbmgQ...





"A STEAM School Focused on the Environment and Arts" 772-564-6400

	www.indianriverschools.or		
YOUTUBE.COM Storm Grove Middle Sc	haal		
	on the Environment and Arts		
869	3		
People Reached	Engagements		Boost Post
O 1			
🖒 Like	💭 Comment	🖒 Share	8.
Comment as Schoo	I District of Indian River County	0	0 8 8

....



School District of Indian River County Published by Cristen Maddux @ January 6 3

SDIRC School Choice Enrollment window is open until January 15, 2021. Check out this video from Sebastian River Middle School to learn more about this International Baccalaureate World Schooll

https://www.youtube.com/watch?v=n38EnGXdvXk...





"An International Baccalaureate World School since 2005" 772-564-5111

	www.indianriverschools.org		
YOUTUBE.COM Sebastian River Middle S An International Baccalaurea	1010 C 20 C		
495 People Reached	5 Engagements		Boost Post
🖒 Like	Comment	🖒 Share	• (9)
Comment as School	District of Indian River County	0	009



School District of Indian River County Published by Cristen Maddux @ January 6 - @

SDIRC School Choice Enrollment window is open until January 15. 2021. Check out this video from Oslo Middle School to learn more about this Design Thinking School!

https://www.youtube.com/watch?v=crlERAfsEyg...

School District of Indian River County a fit *



WILDCATS

"A Design Thinking School" 772-564-3920


	www.indianriverschools.or	8	
YOUTUBE.COM Oslo Middle School A Design Thinking School			
870 People Reached	5 Engagements		Boost Post
2			
🖒 Like	C Comment	🖉 Share	• (
Comment as School D	District of Indian River County	٥	000



School District of Indian River County Published by Cristen Maddux @ January 6 · @

SDIRC School Choice Enrollment window is open until January 15. 2021. Check out this video from Gifford Middle School to learn more about this STEAM School of Marine Science and Robotics!

https://www.youtube.com/watch?v=99jNg-XNRpE...





"A STEAM School of Marine Science and Robotics" 772-564-3550

	www.indiantiverschools.c	ng	
YOUTUBE.COM Gifford Middle School A STEAM School of Marine S	cience and Robotics		
418 People Reached	9 Engagements		Boost Post
			1 Share .
🖒 Like	C Comment	🖒 Share	•




School District of Indian River County Published by Cristen Maddux 🛛 January 5 📀

SDIRC School Choice Enrollment window is open until January 15, 2021.

Check out this video from Vero Beach Elementary School to learn more about this Project Based Learning Schooll

https://youtu.be/dm0nJGPS7B4...



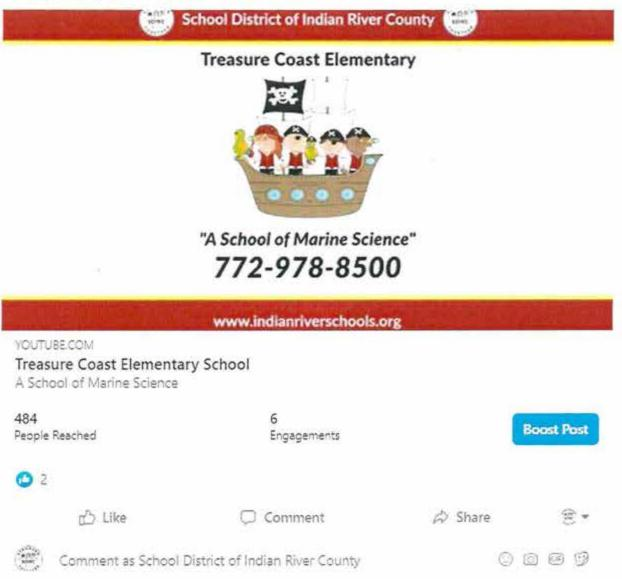


School District of Indian River County Published by Cristen Maddux 🔘 January 5 🔞

SDIRC School Choice Enrollment window is open until January 15, 2021.

Check out this video from Treasure Coast Elementary School to learn more about this School of Marine Sciencel

https://www.youtube.com/watch?v=1ft-PFH9rVE...



388



School District of Indian River County Published by Cristen Maddux O January 5 😋

SDIRC School Choice Enrollment window is open until January 15, 2021.

Check out this video from Sebastian Elementary School to learn more about this School of the Artsl

https://www.youtube.com/watch?v=Ak5Jv6DMC8o

E	School District of Indian River	County 🥘	
	Sebastian Elementary Sc School of the Arts" 772-978-820		
a la la constante	www.indlanriverschools.o	rg	
YOUTUBE.COM	Q 65		
Sebastian Elementary So School of the Arts	hool		
499	11	-	
People Reached	Engagements		Boost Post
O 1			
₫^) Like	💭 Comment	A Share	* (3)
Comment as School	District of Indian River County	0	000



School District of Indian River County Published by Cristen Maddux O - January 5 - 3

SDIRC School Choice Enrollment window is open until January 15, 2021. Check out this video from Rosewood Magnet School to learn more about this Core Knowledge Schooll

https://www.youtube.com/watch?v=9I3IjnKgQHQ



"A Core Knowledge School" 772-564-3840

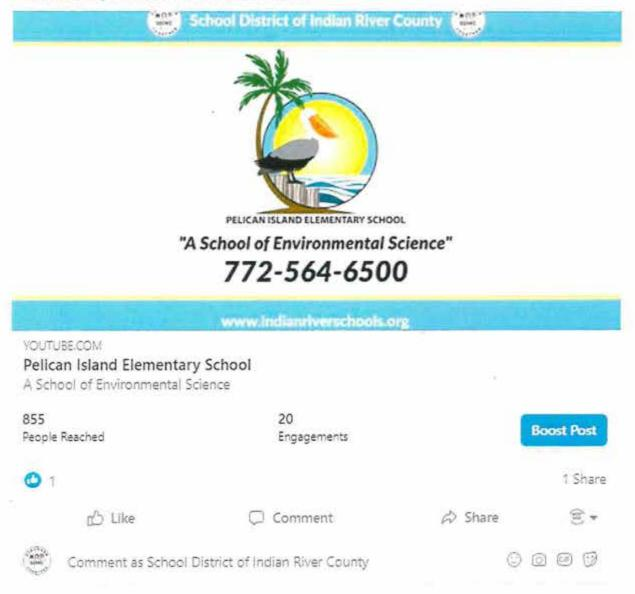
	www.indianriverschools.org	3	
YOUTUBE.COM Rosewood Magnet School A Core Knowledge School	bl		
756 People Reached	8 Engagements		Boost Post
🖒 Like	💭 Comment	🖒 Share	€.
Comment as School D	District of Indian River County	Ô	0 6 7

1.00

School District of Indian River County Published by Cristen Maddux @ - January 5 - @

SDIRC School Choice Enrollment window is open until January 15. 2021. Check out this video from Pelican Island Elementary School to learn more about this School of Environmental Sciencel

https://www.youtube.com/watch?v=vGEA9YcVD5i





School District of Indian River County Published by Cristen Maddux 🔕 - January S - 😋

SDIRC School Choice Enrollment window is open until January 15, 2021. Check out this video from Osceola Magnet School to learn more about this School of Mathematics and Engineering!

https://www.youtube.com/watch?v=5w25Jx2QizM&t=131s

School District of Indian River County



"A School of Mathematics and Engineering" 772-564-5821

	www.indianriverschools.or	8	17.02
YOUTUBE.COM			
Osceola Magnet School			
A School of Mathematics an	d Engineering		
433	7		
People Reached	Engagements		Boost Post
₫ [^] Like	💭 Comment	🖒 Share	(i) •
Comment as School	District of Indian River County	٢	0 8 9

- 10

School District of Indian River County Published by Cristen Maddux @ January 5 · 3

SDIRC School Choice Enrollment window is open until January 15. 2021. Check out this video from Liberty Magnet School to learn more about this World Class School of International Studies I https://www.youtube.com/watch?v=D8okH6dJygI

School District of Indian River County



"A World Class School of International Studies" 772-564-5300

	www.indianriverschools.or	8	
YOUTUBE.COM Liberty Magnet School A World Class School of Inte	mational Studios		
523	27		
People Reached	Engagements		Boost Post
O 1			1 Share
🖒 Like	Comment	🖒 Share	• (9)
Comment as School i	District of Indian River County	©	0 8 9



School District of Indian River County Published by Cristen Maddux O January 4 O

SDIRC School Choice Enrollment window is open until January 15, 2021.

Check out this video from Indian River Academy to learn more about this School of Aerospace and RoboticsI https://youtu.be/GC3o-fJIVWo



"A School of Aerospace and Robotics" 772-564-3390

	www.indianriverschools.or	8	
YOUTUBE.COM Indian River Academy			
A School of Aerospace and	Robotics		
1,018	33		Boost Post
People Reached	Engagements		BOUST POST
C 5			2 Shares
🖒 Like	Comment	🖒 Share	•
Comment as School	District of Indian River County	0	000

....

× Tweet Analytics

Indian River Schools @IRCSchools SDIRC School Choice Enrollment window is open until January 15, 2021.

Check out this video from Indian River Academy to learn more about this School of Aerospace and Robotics! https://youtu.be/GC3o-fJIVWo

 Impressions
 443

 times people saw this Tweet on Twitter
 3

 Media views
 3

 all views (autoplay and click) of your media are counted across videos, vines, gifs, and images
 3

 Total engagements
 13

 times people interacted with this Tweet
 13

View all engagements



Reach a bigger audience

Get more engagements by promoting this Tweet!

Cot started



SDIRC School Choice Enrollment window is open until January 15, 2021.

Check out this video from Indian River Academy to learn more about this School of Aerospace and Robotics!



Indian River Academy A School of Aerospace and Robotics & youtube.com

4:43 PM - Jan 4, 2021 - Twitter Web App

III View Tweet activity

1 Like

 \geq

17

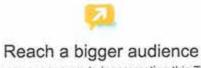
O

÷.

Indian River Schools @IRCSchools SDIRC School Choice Enrollment window is open until January 15, 2021. Check out this video from Treasure Coast Elementary School to learn more about this School of Marine Science! https://www.youtube.com/watch?v=1ft-PFH9rVE&list=PLZdw3ArewRWa3dK8JsWhKOWU3Fc4dzMfG&index=13 ...

299 Impressions times people saw this Tweet on Twitter 7 Total engagements times people interacted with this Tweet

View all engagements



Get more engagements by promoting this Tweet!

Get started



SDIRC School Choice Enrollment window is open until January 15, 2021. Check out this video from Treasure Coast Elementary School to learn more about this School of Marine Science!



Treasure Coast Elementary School A School of Marine Science & youtube.com

2:54 PM · Jan 5, 2021 · Twitter Web App

|| View Tweet activity



 Indian River Schools @IRCSchools

 SDIRC School Choice Enrollment window is open until January 15, 2021.

 Check out this video from Rosewood Magnet School to learn more about this Core

 Knowledge School! https://www.youtube.com/watch?v=9I3IjnKgQHQ ...

 Impressions
 700

 times people saw this Tweet on Twitter
 3

 Total engagements
 3

View all engagements



Reach a bigger audience

Get more engagements by promoting this Tweet!

Get started



SDIRC School Choice Enrollment window is open until January 15, 2021.

...

Check out this video from Rosewood Magnet School to learn more about this Core Knowledge School!



Rosewood Magnet School A Core Knowledge School & youtube.com

10:18 AM - Jan 5, 2021 - Twitter Web App

II View Tweet activity

1 Retweet 1 Like

Q 13 ♡ Å

Indian River Schools @IRCSchools SDIRC School Choice Enrollment window is open until January 15, 2021. Check out this video from Pelican Island Elementary School to learn more about this School of Environmental Science! https://www.youtube.com/watch?v=vGEA9YcVD5I ...

 Impressions
 319

 times people saw this Tweet on Twitter
 3

 Total engagements
 3

 times people interacted with this Tweet
 3

 View all engagements
 3



Reach a bigger audience

Get more engagements by promoting this Tweet!

Get started



SDIRC School Choice Enrollment window is open until January 15, 2021. Check out this video from Pelican Island Elementary School to learn more about this School of Environmental Science!



Pelican Island Elementary School A School of Environmental Science & youtube.com

9:55 AM - Jan 5, 2021 - Twitter Web App

|| View Tweet activity



17

 $\hat{}$

...

Indian River Schools @IRCSchools SDIRC School Choice Enrollment window is open until January 15, 2021. Check out this video from Liberty Magnet School to learn more about this World Class School of International Studies! https://www.youtube.com/watch?v=D8okH6dJygI ...

Impressions times people saw this Tweet on Twitter	605
Media views all views (autoplay and click) of your media are counted across videos, vines, gifs, and images	2
Total engagements times people interacted with this Tweet	8

View all engagements



Reach a bigger audience

Get more engagements by promoting this Tweet!

Got started



SDIRC School Choice Enrollment window is open until January 15, 2021. Check out this video from Liberty Magnet School to learn more about this World Class School of International Studies!



Liberty Magnet School A World Class School of International Studies & youtube.com

8:08 AM - Jan 5, 2021 - Twitter Web App

|| View Tweet activity

1 Retweet



17

1

Indian River Schools @IRCSchools SDIRC School Choice Enrollment window is open until January 15, 2021. Check out this video from Sebastian Elementary School to learn more about this School of the Arts!

https://www.youtube.com/watch?v=Ak5Jv6DMC8o ...

Impressions times people saw this Tweet on Twitter	526
Media views all views (autoplay and click) of your media are counted across videos, vines, gifs, and images	1
Total engagements	11

times people interacted with this Tweet

View all engagements



Reach a bigger audience

Get more engagements by promoting this Tweet!

Cat started



SDIRC School Choice Enrollment window is open until January 15, 2021.

Check out this video from Sebastian Elementary School to learn more about this School of the Arts!



Sebastian Elementary School School of the Arts & youtube.com

12:35 PM - Jan 5, 2021 - Twitter Web App

|| View Tweet activity

1 Retweet 1 Quote Tweet 2 Likes



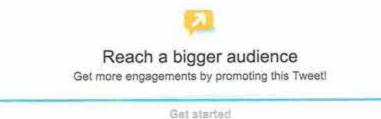
...

Indian River Schools @IRCSchools SDIRC School Choice Enrollment window is open until January 15, 2021. Check out this video from Treasure Coast Elementary School to learn more about this School of Marine Science! https://www.youtube.com/watch?v=1ft-PFH9rVE&list=PLZdw3ArewRWa3dK8JsWhKOWU3Fc4dzMfG&index=13 ... Impressions 302 times people saw this Tweet on Twitter

Total engagements times people interacted with this Tweet

View all engagements

8





SDIRC School Choice Enrollment window is open until January 15, 2021. Check out this video from Treasure Coast Elementary School to learn more about this School of Marine Science!



2:54 PM - Jan 5, 2021 - Twitter Web App

|| View Tweet activity



 Indian River Schools @IRCSchools

 SDIRC School Choice Enrollment window is open until January 15, 2021.

 Check out this video from Vero Beach Elementary School to learn more about this

 Project Based Learning School!

 https://youtu.be/dm0nJGPS7B4?list=PLZdw3ArewRWa3dK8JsWhKOWU3Fc4dzMfG

 Impressions
 322

 times people saw this Tweet on Twitter
 322

 Media views
 3

 all views (autoplay and click) of your media are counted across videos, vines, gifs, and images
 3

 Total engagements
 4

times people interacted with this Tweet

View all engagements



Reach a bigger audience

Get more engagements by promoting this Tweet!

Enterndad



SDIRC School Choice Enrollment window is open until January 15, 2021. Check out this video from Vero Beach Elementary School to learn more about this Project Based Learning School!

....



Vero Beach Elementary School A Project Based Learning School & youtube.com

4:12 PM - Jan 5, 2021 - Twitter Web App

III View Tweet activity



Indian River Schools @IRCSchools SDIRC School Choice Enrollment window is open until January 15, 2021. Check out this video from Gifford Middle School to learn more about this STEAM School of Marine Science and Robotics! https://www.youtube.com/watch?v=99jNg-XNRpE&list=PLZdw3ArewRWa3dK8JsWhKOWU3Fc4dzMfG&index=15 ...

 Impressions
 389

 times people saw this Tweet on Twitter
 1

 Total engagements
 1

 times people interacted with this Tweet
 1

 View all engagements
 1



411



SDIRC School Choice Enrollment window is open until January 15, 2021. Check out this video from Gifford Middle School to learn more about this STEAM School of Marine Science and Robotics!



Gifford Middle School A STEAM School of Marine Science and Robotics & youtube.com

1:24 PM - Jan 6, 2021 - Twitter Web App

|| View Tweet activity

1 Like



...

Indian River Schools @IRCSchools SDIRC School Choice Enrollment window is open until January 15, 2021. Check out this video from Oslo Middle School to learn more about this De School!	
https://www.youtube.com/watch? v=crIERAfsEyg&list=PLZdw3ArewRWa3dK8JsWhKOWU3Fc4dzMfG&ind	lex=16
Impressions times people saw this Tweet on Twitter	771
Media views all views (autoplay and click) of your media are counted across videos, vine images	1 es, gifs, and
Total engagements times people interacted with this Tweet	11

View all engagements



Reach a bigger audience

Get more engagements by promoting this Tweet!





SDIRC School Choice Enrollment window is open until January 15, 2021. Check out this video from Oslo Middle School to learn more about this Design Thinking School!

...



Oslo Middle School A Design Thinking School & youtube.com

3:03 PM - Jan 6, 2021 - Twitter Web App

|| View Tweet activity

1 Retweet 3 Likes



Indian River Schools @IRCSchools SDIRC School Choice Enrollment window is open until January 15, 2021. Check out this video from Sebastian River Middle School to learn more about this International Baccalaureate World School! https://www.youtube.com/watch? v=n38EnGXdvXk&list=PLZdw3ArewRWa3dK8JsWhKOWU3Fc4dzMfG&index=17 ...

Impressions 648 times people saw this Tweet on Twitter Total engagements times people interacted with this Tweet

View all engagements



Get more engagements by promoting this Tweet!

Get started

1

4



SDIRC School Choice Enrollment window is open until January 15, 2021. Check out this video from Sebastian River Middle School to learn more about this International Baccalaureate World School!



Sebastian River Middle School An International Baccalaureate World School since 2005 & youtube.com ...

3:41 PM - Jan 6, 2021 - Twitter Web App

|| View Tweet activity



Indian River Schools @IRCSchools SDIRC School Choice Enrollment window is open until January 15, 2021. Check out this video from Sebastian River High School to learn more about this International Baccalaureate and STEAM Program School! https://www.youtube.com/watch? v=w9ri4rSgckA&list=PLZdw3ArewRWa3dK8JsWhKOWU3Fc4dzMfG&index=19 ...

times people saw this Tweet on Twitter
Total engagements
times people interacted with this Tweet

609

View all engagements



Reach a bigger audience


Get more engagements by promoting this Tweet!

Get started



SDIRC School Choice Enrollment window is open until January 15, 2021.

Check out this video from Sebastian River High School to learn more about this International Baccalaureate and STEAM Program School!



Sebastian River High School

International Baccalaureate and STEAM program school & youtube.com

11:14 AM - Jan 7, 2021 - Twitter Web App

I View Tweet activity

1 Retweet 1 Like



17

£.

1.00

 Indian River Schools @IRCSchools

 SDIRC School Choice Enrollment window is open until January 15, 2021.

 Check out this video from Vero Beach High School to learn more about this Advanced

 Placement and STEAM Program School!

 https://www.youtube.com/watch?

 v=LoiwCLKJdyE&list=PLZdw3ArewRWa3dK8JsWhKOWU3Fc4dzMfG&index=20 ...

 Impressions
 823

 times people saw this Tweet on Twitter

 Media views
 1

 all views (autoplay and click) of your media are counted across videos, vines, gifs, and images

Total engagements 10 times people interacted with this Tweet

View all engagements



Reach a bigger audience

Get more engagements by promoting this Tweet!



SDIRC School Choice Enrollment window is open until January 15, 2021. Check out this video from Vero Beach High School to learn more about this Advanced Placement and STEAM Program School!



11:20 AM - Jan 7, 2021 - Twitter Web App

|| View Tweet activity

3 Retweets 5 Likes

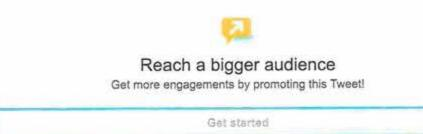




Indian River Schools @IRCSchools SDIRC School Choice window is open from November 1, 2020-January 15, 2021! Here is a link to our School Choice Booklet which includes information on enrollment as well as videos of each of our schools: https://www.smore.com/9r5b7-sdirc-instructionalinnovation ... pic.twitter.com/coPQwxDw1A

Impressions	822
times people saw this Tweet on Twitter	
Total engagements	58
times people interacted with this Tweet	







SDIRC School Choice window is open from November 1, 2020-January 15, 2021! Here is a link to our School Choice Booklet which includes information on enrollment as well as videos of each of our schools: smore.com/9r5b7-sdirc-in...



2 Dr. David K. Moore and 9 others

3:15 PM - Jan 11, 2021 - Twitter Web App

II View Tweet activity

3 Retweets 4 Likes





Indian River Schools @IRCSchools SDIRC School Choice window is open from November 1, 2020-January 15, 2021! Here is a link to our School Choice Booklet which includes information on enrollment as well as videos of each of our schools: https://smore.com/9r5b7-sdirc-instructional-innovation ... pic.twitter.com/0vqKvmTPOO

Impressions	619
times people saw this Tweet on Twitter	
Total engagements times people interacted with this Tweet	30

View all engagements



Reach a bigger audience

Get more engagements by promoting this Tweeti

Get started



SDIRC School Choice window is open from November 1, 2020-January 15, 2021! Here is a link to our School Choice Booklet which includes information on enrollment as well as videos of each of our schools: smore.com/9r5b7-sdirc-in...

...



3:47 PM - Jan 13, 2021 - Twitter Web App

III View Tweet activity

1 Retweet 1 Like

1 17

Indian River Schools @IRCSchools

SDIRC School Choice window is only for two more days! Here is a link to our School Choice Booklet which includes information on enrollment as well as videos of each of our schools:

https://www.smore.com/9r5b7-sdirc-instructional-innovation ...

Impressions times people saw this Tweet on Twitter	354
Total engagements times people interacted with this Tweet	5
View all engagements	



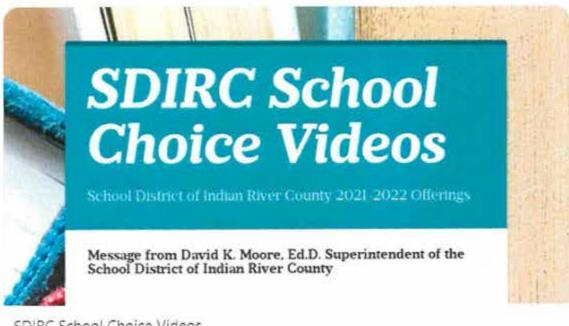
Reach a bigger audience

Get more engagements by promoting this Tweet!

Get started



SDIRC School Choice window is only for two more days! Here is a link to our School Choice Booklet which includes information on enrollment as well as videos of each of our schools:



SDIRC School Choice Videos Message from David K. Moore, Ed.D. Superintendent of the School District of Indian River County @smore.com

9:26 AM - Jan 14, 2021 - Twitter Web App

III View Tweet activity

1 Retweet 1 Like



Indian River Schools @IRCSchools SDIRC School Choice window is open from November 1, 2020-January 15, 2021! Here is a link to our School Choice Booklet which includes information on enrollment as well as videos of each of our schools: https://smore.com/9r5b7-sdirc-instructional-innovation ... pic.twitter.com/kesyukuMc8

Impressions times people saw this Tweet on Twitter	1,293
Total engagements times people interacted with this Tweet	51
View all engagements	
2	
Reach a bigger audience Get more engagements by promoting this Tweet!	
Gel started	



SDIRC School Choice window is open from November 1, 2020-January 15, 2021! Here is a link to our School Choice Booklet which includes information on enrollment as well as videos of each of our schools: smore.com/9r5b7-sdirc-in...



12:30 PM - Jan 14, 2021 - Twitter Web App

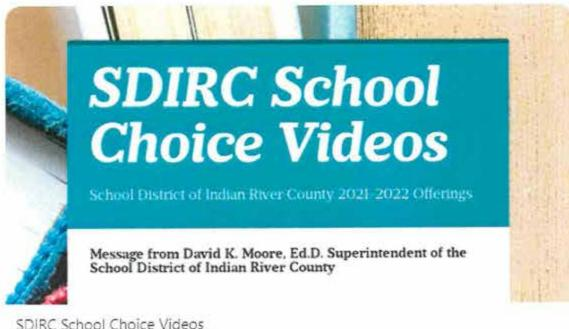
|| View Tweet activity

5 Retweets 7 Likes

Indian River Schools @IRCSchools Today is the final day for SDIRC School Choice enrollment Here is a link to our School Choice Booklet which includes information on enrollment as well as videos of each of our schools: https://www.smore.com/@r5b7-sdirc-instructional-innovation ... Impressions 303 times people saw this Tweet on Twitter Total engagements 2 times people interacted with this Tweet View all engagements Reach a bigger audience Get more engagements by promoting this Tweet



Today is the final day for SDIRC School Choice enrollment! Here is a link to our School Choice Booklet which includes information on enrollment as well as videos of each of our schools:



SDIRC School Choice Videos Message from David K. Moore, Ed.D. Superintendent of the School District of Indian River County & smore.com

9:16 AM - Jan 15, 2021 - Twitter Web App

II View Tweet activity





Q2

Indian River Schools @IRCSchools Today is the last day to enroll in the SDIRC School Choice Option program. Here is a link to our School Choice Booklet which includes information on enrollment as well as videos of each of our schools: https://www.smore.com/9r5b7-sdirc-instructional-innovation ... pic.twitter.com/c2VMKez1uH

Impressions times people saw this Tweet on Twitter	521
Total engagements times people interacted with this Tweet	15
View all engagements	
5	
Reach a bigger audience Get more engagements by promoting this Tweet!	





Today is the last day to enroll in the SDIRC School Choice Option program. Here is a link to our School Choice Booklet which includes information on enrollment as well as videos of each of our schools: smore.com/9r5b7-sdirc-in...



11:46 AM - Jan 15, 2021 - Twitter Web App

|| View Tweet activity

2 Retweets 1 Like



17

T.

....

× Tweet Analytics



Indian River Schools @IRCSchools Today is the last day to enroll in the SDIRC School Choice Option program, Here is a link to our School Choice Booklet which includes information on enrollment as well as videos of each of our schools: https://www.smore.com/9r5b7-sdirc-instructional-innovation ... pic.twitter.com/c2VMKez1uH

.

Impressions times people saw this Tweet on Twitter	521
Total engagements times people interacted with this Tweet	15
View all engagements	
5 2	
Reach a bigger audience Get more engagements by promoting this Tweet!	

Get started



Today is the last day to enroll in the SDIRC School Choice Option program. Here is a link to our School Choice Booklet which includes information on enrollment as well as videos of each of our schools: smore.com/9r5b7-sdirc-in...



11:46 AM - Jan 15, 2021 - Twitter Web App


II View Tweet activity

2 Retweets 1 Like



2

1



SDIRC School Choice Videos


School District of Indian River County 2021-2022 Offerings

Message from David K. Moore, Ed.D. Superintendent of the School District of Indian River County



SDIRC Open Enrollment Welcome





Through our world class public education system, alongside of our premier instructional staff, we are proud to offer our students a wide array of programs that will inspire and empower all students to maximize their full potential. We are revolutionizing school choice in Indian River Countly by eliminating the traditional "one-size-fits-all" district model and providing equilable enrolment opportunities and access for all students to all of our schools; allowing families to phoose the school with the programming that best meets the needs of their student. Our new school choice model holds true to the goals of our Achieve 2025 District Achieve Plan that promises to transform education by cultivating optimal learning environments to maximize educational outcomes, and realize unprecedented levels of student achievement for every student served by our district. Re-envisioning our school choice model was yet another decision to ensure our actions are always "flest by Kids."



full potential.

School Choice

Meet each achool principal below and share with them the incredible school choice offerings that are now taking place on each campus. Explore our 13 elementary schools across the district. The school choice window opens November 1st.

Visit our Enrollment Website for more information on the process for school choice.





beacmanu Liementary, School of STEAM Enrichment

At Beachland Elementary we challenge every student to reach their highest posential in a safe and caring environment. Through science, technology, engineering, art, and mathematics (STEAM), our mission is to increase student schevernet for all students with enriched curriculum, engaging ressons, ortical travitiog and prothem-schilling, and real world application. As a Beachland shark, students ride the WAVE of success being warmhearted, active and attentive, vigitam, and enhusitastic for learning!






Citrus Elementary, School of Community Citizenship

Citrus is a a school of community citizenship. The staff inspires all students to be a part of our community where everyone "Beeloogs." dur goal is to develop learners who are senice oriented. We build empathy and cooperation amongst one another, in hopes of developing future community and service leaders.


Citrus Ele	mentary Sch	lool		



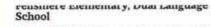


Dodgertown Elementary, STEAM Tech Community Partnership School

Dodgettown Elementary School is a STEAM Tech Community Partnership school that provides a safe learning environment where students can work to reach their full potential. We are Treasure Honters who belowe that ALL students are capable of success, no exceptional Our standards-based curriculum provides engaging student-centered opportunities that allows students to demonstrate mattery of concepts. Our students and staff rise to the high expectations of teaching and learning.







Fellament Elementary School is always on a mission to become hotter for its mighty muscang students, awesome perents, consistent teachers and supportive city. It is a school, that from the minute you step in, you experience that we exist to empower globally competent learners, while bridging cultures, languages, and scademics. The school culture and climate runs on the belief that to be an elementary student nowadays, you must develop a solid emotional, cultural, and intelescual capacity so you can emforace the multiple perspectives and challenges the world is constantly providing. Come and experience Fellemere Elementary/Ballop for Success...Nothing Lesal

Fellsmere E	lementary \$	School		



Glendale Elementary, School of Science and Engineering

Giendale exhibits a multi-faceted, student centerel learning environment that promotes engagement, standards based instruction timuigh a focus on Science and Engineering. Students experience opportunities to both explore inside and outside the classroom. Community involvement (Helping the Rest) is embedded in the heart of Giendale Elemanitary's School Mission. We strive to cultivate a safe and welcoming atmosphere where every child counts, and they can reach their full potential. We celebrate the success of students and stall doily making our achool a force. We love this place and know you will tool


Giendare	Elementary S	chool	

IR Academy of Aerospace and Robotics



We are a school of innovation where our scholars strive for academic excellence, Students are inspired to excel in all academic areas with an amphasis on aerospace and robotics. Through community partnerships, our scholars have ample opportunities to apply what they learn through real world experiences.









Baccalaureate Primary Year Programme


Liberty Magnet offers a challenging curriculum using the Florida State Standards through the framework of IB. 18, which is short for International Baccs/aureate, is a world renowned educational organization. The iB program for elementary students is called the Primary Years Programme or PYP. Liberty is the only PYP school in Indian river county, and one of about 1700 worldwide. Stulenta can continue their IB education locally in middle and high school. Guided by six transcisciplinary themes of global significance. students deepen their learning by developing conceptual understandings, strengthening their knowledge, and enhancing their skills across and beyond subject areas. Students are actively engaged in all parts of the learning process. They learn how to ask questions that will give them a deeper understanding. Then they participate in activities designed to enswer these questions. Our classrooms are filled with dialogue, interaction, research, and presentations. These activities allow students to acquire skills. valuable not only to learning, but to life outside of school.





Osceola Magnet School of Math and Engineering

Dececla Magnet School strives to be a model for the state in the areas of Mathematics and Engineering Exploration with the integration of the Arts and Uteracy in an enging, positive and collaborative school community. Our consistently high FSA scores, and our "A" school cating serve as evidence of our continuous quest. for escellence. The concepts of math, science, and technology will be used to design and construct products, systems, and environments, to solve problems that people might encounter daily. Standards-based math and engineering concepts will be integrated throughout the curriculum at all grade levels. Engineering design challenges will be done to integrate, support, and reinforce core purriculum objectives





Pelican Island, School of Environmental Science

At Pelican latand Elementary, we believe that Earth Day is every day, and we set up out learning environment in a way that expands beyond the pages of a textbook, beyond the four comers of a classroom, and beyond the outsilvits of the protected nature preserve on which our achool is set. Our Pelicans learn through an engaging, solution-oversted approach to issues impacting our community and environment.

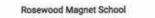


Pelican Island Elementary School




Rosewood Magnet School of STEAM and Core Knowledge

Reastwood Magnet is a collaborative community working together to ensure high academics achievement for all students. Our atudents learn traditional academics through an interdisciplinary approach using the thematic units from the Core Knowledge Curriculum integrated with a STEAM approach to teach the 21st century skills students will need for success in the future. Core Knowledge brings together history, science, music and art through hands-on learning experiences and culemvating activities that cross content areas and have a strong lie to the performing arts. We provide students with "lived learning". They do more than just study the curriculum, they live it, septere II, act it out, investigate and experiencent with the standards they are learning. We pride ourselves on our "Rich Traditions... and Bright Futures..."









Sebastian Elementary, School of the Arts

At Sebastian Elementary School of the Arts, the ARTS are a vehicle to student success in a creative, safe, and engaging learning environment. Our staff works collaboratively to channel studentia 'unique skills and talents through an integrated scademic and arts program. We celebrate our diverse staff and student population while strining to live up to our vision "Nutruring and Educating Student for Tomorrow Through the Arts"

Sebasti	an Elementa	ry School	



Treasure Coast Elementary, School of Marine Science

Treasure Coast Elementary is a Marine Science school which emphasizes marine education and its connection to the real work!. Our goal is to create a safe learning environment where all students feel insocomed, loved, and accepted. The fracthers and staff are committed to providing high-quality instruction and support, to meet the needs of all students. Our motto is "All Grk No Quit," and we show our Grit by Giving it our Beat, Respect. Integrity, and Tearmucki. Treasure Coast Elementary strives to promote social and academic growth and give each student a lifelong appreciation afformation.




Treasure Coast Elementary School



Vero Beach Elementary, School of Project-Based Learning

At Vero Beach Elementary, we empower our Tribe, within our campus and the community, to SLIDE into innovation. Through collective problem solving and engagement, we vill achieve excellence in Science, Litenacy, Inquity, Design, and Engineering. We price ourselves on being a Propert Based Learning School and our uision is to inspire authentic learning through engagement and innovation. When students graduate Vero Srach Elementary, we want each of them to have developed authentic problem-solving and inquiry skills which are essential as students grow into life-long learners.

Vero Beach Elementary School



Middle Schools

Gifford Middle School

A historical educational landmark, Gifford Middle School is a Title I STEAM with a focus on Marine and Robotics. Our diverse campus prices itself on academics, arts, attNetics, and community engligement. In a collaborative effort, the stuff of Gilford Middle School ensures each and every 'dolphin' is actively engliged in rigorous and relevant learning environments across all curriculums. What con't we hide? Our 'DOL/PHIN PRIDE'

Gifford Middle School	

Oslo Middle School

At Oslo Middle School we Believe in SLUE. Believing in BLUE means that we Build positive relationships, stay Learning-centered, Understand each other's needs, and Excel through right, Helhology, and alisteness? Our design thinking LAUNCH approach will connect the careers of tomorrow with our Wildows today. LAUNCH utilizes a design thinking approach that helps students become problem solvers, critical thinking approach that helps students become problem solvers, critical thinking approach that helps students become problem solvers, critical thinking approach that helps students become problem solvers, critical thinking approach that helps students become problem solvers, critical thinking approach the thinking approach solvers.



innovators to empower students to change the world. Our vision is to create personalized data driven learning opportunities that create independent thinkers. At Data Middle, your child will experience a high performing learning environment that fosters academic excellence, personal integrity, community action that encourages students to become informed, engaged, and ethical global





Sebastian River Middle School

Middle school is often a time when students are establishing their identity and building their self-esteem, the IB Middle Years Program motivates students by telping them achieve success in school and in life beyond the classroom. The MYP offers a challenging framework that encourages students to make practical connections between their studies and the real world. SRMS also affers clubs, sports, and structure-lular opportunities for students to engage in exploring and developing interests outside of the classroom.





Storm Grove Middle School

Storm Grove Middle school is a STEAM school, focused on the Emitterment and the Arts. While STEAM is Science. Technology, Engineering, Arts and Math we wanted to focus on the whole student, so we oriested a play on works with STEAM including Sociel Skille, Teamwork, Environment, Accountable and Mindful. We are taking a project-based optroach where students will work cotabanatively on a project-based on the environment. Sudants will incorporate whichever



arri they find their strength, whether band, orchestra, drama, chorus, speech, marketing or traditional arr students will be able to express themselves in their work. We are preparing students for high school but beyond that to be able to work collaboratively, to be mindful, environmental, global obtoms.


Storm Grove Midd	lle School	

High Schools



Sebastian River High School

Sebastian River High School (IB) is an accelerated high school that provides a challenging and rigorous educational learning community that is decleated in "Encouraging Innovation and Promoting Excellence" with all students. With a highly qualified staff and diverse student body, Sebastian River High School is able to provide a comprehensive, standards-based course of study with a personalized approach where all students can simultaneously eem as behavior carritoration. New Active Allows and Allows course creating to be a comprehensive.





existing more descring the commentity one camp rise are in members. The school's focus on diversity, inclusion, and the SHARKS expectations allow the staff to help all students flourish so that each student achieves to their highest potential and becomes a contributing member of the global society.



Vero Beach High School

At Vero Beach High School, where inspirational education lives, we provide students with an experiential education that excites, engages, and enriches through unique, hands-or, real-world learning. Citical tibriaing, cellaboration, communication, creativity, imnovation and citizensitip are skills we cultivate. VBHS has a kaleidoscope of opportunities and pathways for your student to choose from, turning dreams into college and career opportunities for our students.

Vero Beach High S	chool		
	Þ	3	

Other Programs

Indian River Virtual School

Indian River Virtual School is another educational choice in the School District of Indian River County that provides instruction for kindergarian through 12th grade. We provide an online Curriculum that Aligns to Florida Department of Education and the School District of Indian River County Standards.

Graduating abudents from Indian River Virtual School earn a high school diploma from the School Distinct of Indian River County.



Home



The Alternative Education Center

The Alternative Education Center (ACE) is a behavioral learning facility which is located near downtown Vero Beach area, where we service the academic and accial emotional needs of middle and high school aludents. We are committed to providing the necessary helavional interventions that will promulgate a positive and safe school environment for all of our students. As our school mission statement so eloquently states, "We Accept, Restore and Return with Care!"

The Treasure Coast Career and Technical Education Program

A Technical College focused on offering Post-Secondary Dareer and Technical Education programs that are rigorous and relevant, lead to recognized industry oredemtals or license, and provide students the skills to become gainfully employed. Treasure Coast Technical College Is committed to providing high suslity career and technical training.





Early Learning Programs

*Voluntary Prekinderganten (VPK) Program: FREE state program designed to prepare every child in Florida for kinderganten and build the foundation for their educational soccess. The VPK mission is to ensure that all children are intellectually, socially, emotionally and physically leady to enter school and are ready to learn, fully recognizing the chusial role of parents and caregivers as their child's frat teacher.



*Preschool Early Intervention Program: Specially-designed, high quality educational opportunities for all students with disabilities ages 3 to 5 years who meet eligibility criteria for Early Intervention (ESE) services.

Wabasso School

A Center School with a passion for serving ALL students, We embody the team concept where we work together as a learning community to empower independence, promote self-advocacy and to provide an environment where students are challenged to meet and acceed personal goals and expectations. When you attend the Walassio School, you are not only supported by the learning community, you are supported by the entire community, credentials or license, and provide students the skills to become gainfully employed.



Charter Schools



Developing Character. Enriching Minds.

INDIAN RIVER

Imagine South Vero

As a national family of non-profit public channer school campuses, Imagine Schoola at South Vero partners with parents and guarilians in the education of their children by providing high cuality education that propers students for lives of leadership, accompliatment, and memplany character. Imagine Schools at South Vero's core values of Justice, Integrity and Fun form the foundation of our educational mission. Imagine educators aspire to five by these values daily and teach them to our students. We hold curatives individually and cellectively accountable for strong academic outcomes, with each instituted fulfilling his or her responsibility so that all students can succeed. Imagine Schoola at South Vero is committed to helping students develop 21st century learning skills that inspire students to be lifelong learners by focusing on collaboration, critical (minking, oit, and parseverance.

Indian River Charter High School

IRCHS is a high-performance organization with a unique, integrated, thematic curriculum. IRCHS has been an 'X school for nine of the past ten years, was designated as a "Florida School of Excellence" in 2017, and is #1 on the Treasure Coast by the U.S. News and World Report. Part of the school's unique curriculum in an intendisciplinary effort to explore different time periods each semister, engaging in a dialogue with history. All students participate in this integrated curriculum both inside and outside of the classroom. Most IRCHS students participate in the school's sward-winning Visual and Performing Arts Program (VAPA). This program provides students with a learning environment conducive to excelling in the fine arts. Five artistic disciplines are offered: dance, theatre, music-vocal, music-instrumental, and visual arts. Students accept a great deal of responsibility within the school environment, from the open nempus, to Homebase expectations, and participation in community projects such as; cultural events, government meetings. and volunteer activities. IRCHS was founded on the belief that freedom paired with accountability would produce results. We believe that freedom is paramount to our success, and we will pontinue to innovate.



North County Charter


A public school of choice with a private school atmosphere.

North County Charter School thrives on offering an traditional approach to education. We focus on reading, math, writing, science, and spotal studies as well as creating a school family that supports atudents accelerinically, emotionally, socially, and physically.

Saint Peter's Academy

Home St. Peter's Ac...

www.sampeters.codemy.trg







School Choice Booklet

SDIRC School Choice Booklet in Spanish

Extended Day Program

21st Century Programs

Project Reenvision 2025

School Enrollment Link

Connect with Cindy Emerson Cody is using Since revolutions to geteed the cord office.



Joint Plan Explanation of Artifacts for Action Steps

School District of Indian River County #SDIRCStrongerTogether

2/18/2021

Office/Department(s)	: Office of Strategic Planning & Support Services Department of Strategic Initiatives & Systems Compliance
Report generated by:	Dr. Christina Jacobs, Director of Strategic Initiatives & Systems Compliance
Action Step (please include the description provided in the District Progres Update Joint Plan):	 Joint Plan Section VII – Student Assignments Communicate parent/family feedback related to school choice to school administrators for further improvements or modifications to programming.
Explanation of Evidence:	The attached evidence provides a PowerPoint that summarizes information gathered through a Parent/Family School Choice Feedback Survey which was emailed to parents of students participating in school choice. This survey provided feedback on perceptions and factors leading to the selection of enrollment in a school of choice. The PowerPoint provides feedback from all parents/families enrolled on school choice who responded to the survey, and also provides information on parents/families of African American students who responded to the survey and are enrolled on school choice. This information was published through the "Collaborator" on February 18, 2021, with the target audience being school leaders. Evidence showing this submission to the "Collaborator" is attached.
Results of Action Taken:	A total of 175 parents/families responded to the School Choice Feedback Survey. Of those parents/families that responded, 12 indicated that their child(ren) were African American, which represents 7% of the total respondents. Due to the small sample size of African American parents, information gathered from African American parents/families should be interpreted with caution. A review of the results revealed that there a high degree of similarity in the factors indicated by African American parents/families and all parents/families that

Reflection/Next Steps: Based upon the information gathered, school leaders may consider the following: holding a focus group of parents of African American students to further understand factors impacting selecting a school of choice, identifying diversified approaches for sharing information related to school choice to African American families, increasing publicity and focused information sharing related to the availability of school depot stops for accessing school choice, and more clearly identifying barriers to school-family communication.

summary of results of the survey.

contribute to their reasons for selecting school choice. Please see attached evidence for a

WB-266

Parent/Family School Choice Feedback Survey

Office of Strategic Planning & Support Services

Category: General Information

Action Date:

Post Date: 02/18/2021

Focus Area: Focus Area 1: Academic Success

Department: Department of Strategic Initiatives & Systems Compliance

Contact: Jacobs, Christina

Purpose: To provide information regarding feedback gathered through a Parent/Family School Choice Feedback Survey sent to families who have students enrolled in a school of choice.

Briefing:

The attached presentation provide information to school leaders on parent/family perceptions, as well as factors leading to the selection of enrollment of their student(s) in a school other than their home zoned school. This information can be used by school leaders to further enhance their school choice programs, and highlight factors of their school choice programs that parents/families prioritize.

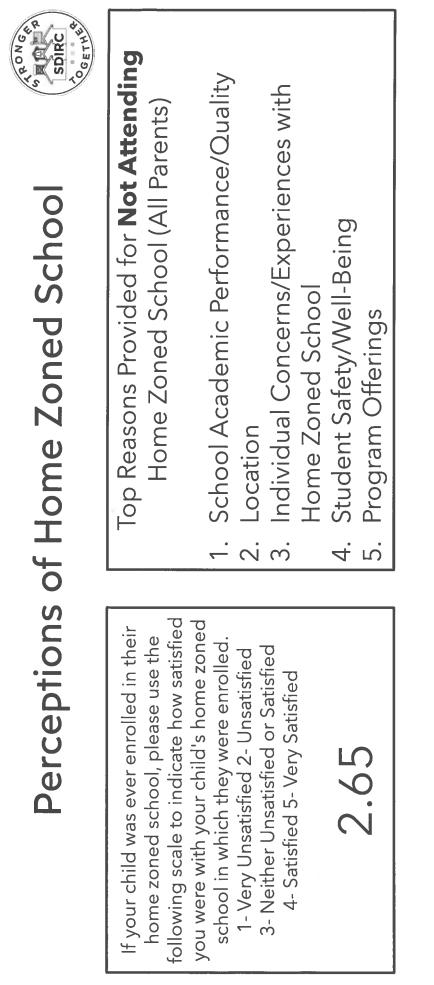
Has Attachments? True

True = Yes; False = No

Link to WB-266: Parent/Family School Choice Feedback Survey

OGETHER P P A O N GA SDIRC Parent/Family School Choice Feedback Survey S School District of Indian River County Summary of Results February 2021

Parer	Parent/Family Schoo An	hool Ch An Ove	l Choice Fe Overview	ol Choice Feedback Survey- N Overview	STRC 2
 Provides info 	rmation on parent/fa	amily percept	ions of their	Provides information on parent/family perceptions of their home zoned and choice school.	school.
 Provides info 	Provides information on factors leadi	ading to the	selection of	ng to the selection of a school choice school.	
 The survey w 	as sent to parents of	currently enr	rolled stude	The survey was sent to parents of currently enrolled students attending a school on choice.	ι choice.
 175 response 	175 responses were received.				
 The following 	g demographic break	kdowns were	observed fo	The following demographic breakdowns were observed for responses received:	
Response by Student Grade Level	ent Grade Level	Response by Student	Student	Response by Student Race/Ethnicity	:e/Ethnicity
Grade Level Group	Percentage	Gend	L.	Race/Ethnicity	Percentage
PK - 2	27%	Gender	Percentage	African American	7%
ц с	30%	Female	43%	Hispanic	12%
ο α	2000 7000	Male	57%	Other	%6
	0/ / 7			White, Non-Hispanic	20%
7-17	14%			All Other Race/Ethnicities	2%



Top Reasons Parents of African American Students Provided for **Not Attending** Home Zoned School*

- School Academic Performance/Quality
 - Location
- Individual Concerns with Home Zoned School

*Results should be interpreted with caution due to the small sample size of respondents.

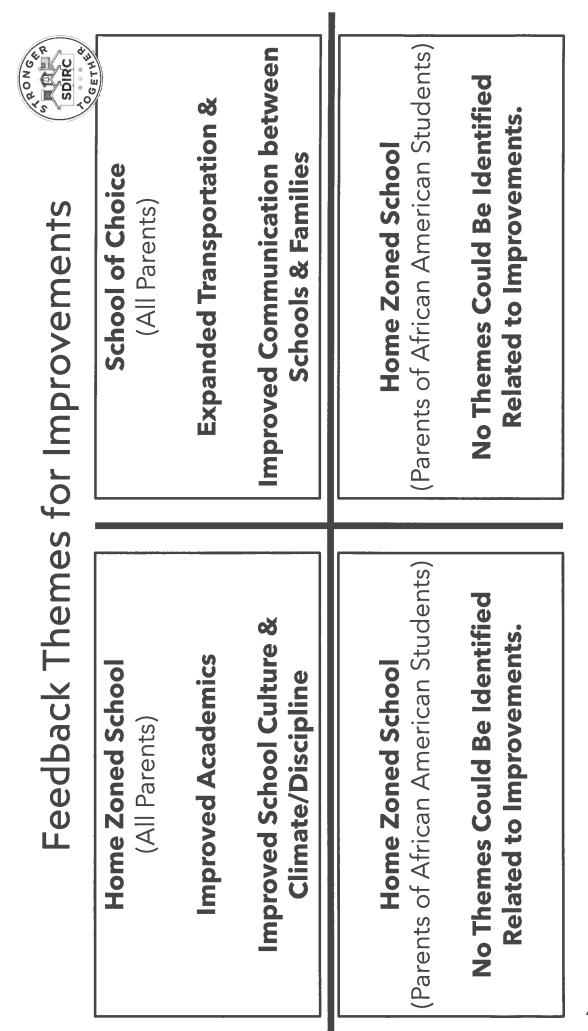
Perceptions of School of Choice	Top Reasons Provided for Selecting a School of Choice (All Parents)	 Academic Reputation Convenience of Location Special Program Offerings School Focus/Theme/Area of Emphasis Behavioral and Social Emotional Supports
Perception	Using the following scale, please indicate how satisfied you are with your child's choice school in which they are	currently enrolled. 1- Very Unsatisfied 2- Unsatisfied 3- Neither Unsatisfied or Satisfied 4- Satisfied 5- Very Satisfied 4.31

RONGE

Top Reasons Parents of African American Students Provided for **Selecting a School of Choice***

- Academic Reputation
- Convenience of Location
- Special Program Offerings
- Behavioral and Social Emotional Supports

*Results should be interpreted with caution due to the small sample size of respondents.



	Future Considerations
•	Consider holding a focus group of parents of African American students to further understand factors impacting selecting a school of choice.
٠	Identify diversified approaches for disseminating information related to school choice to African American families.
٠	Increase publicity and focused information sharing related to the availability of school depot stops for accessing school choice.
•	More clearly identify barriers to school-family communication, including evaluating the effectiveness of current websites and social media platforms for communicating with families.



Joint Plan Explanation of Artifacts for Action Steps

School District of Indian River County #SDIRCStrongerTogether

Date:

2/19/2021

Office/Department(s): Office of Finance

Report generated by: Ron Fagan, CFO and Tracy Richter, Master Plan Consultant

Action Step (please include the description provided in the District Progress Update Joint Plan):

- Joint Plan Section VII Student Assignments Action Plan Step:
 - Develop options and recommendations for the Master Plan based upon the draft "State of the Schools" report.
- Explanation of In December 2020, a draft "State of the Schools" report was released. This report is an indepth analysis of District data, trends, and student demographics. The State of Schools report is broken down into six areas: (1) Enrollment and Demographics, (2) Facilities, (3) African American Achievement Plan, (4) Financial Profile of the District, (5) School Profiles, and (6) School Maps. This report is an in-depth analysis of demographics and enrollment, educational framework, facility condition, educational functionality of schools, and financial investment of the District. In February 2021, a Master Plan was drafted. Its purpose is to create a road map for both short and long-term capital and maintenance needs of the District educational and support facilities. The needs must align with the educational mission of the district. All facilities are connected in a way in which the actions to one facility will have a domino impact on the next.
- Results of ActionExperience tells us that it is unlikely that any school district can fund all the facilities needs
identified in the plan. Therefore, a plan becomes an exercise of identifying all the needs and
utilizing a prioritization approach based on the data, educational framework, stakeholder
input and the unique culture of the District, students, parents, and community. By identifying
the challenges that the District will experience through the data analysis, the District will move
into the facility planning process.
- Reflection/Next Steps: This next phase will involve district-wide community involvement including small focus groups, to obtain feedback on the information and assist in the development options and solutions. This process will outline the road map for the District to follow to meet the current and future facility and educational needs of the community. The process will include community engagement meetings to review and understand the master plan data and work toward options and solutions. The community engagement meetings will be followed by district-wide community boundary planning meetings. These meetings will implement and support the options and solutions from the master plan.

School District of Indian River County

STATE OF THE SCHOOLS REPORT

A supporting document for the Long-Range Facilities Master Plan



DRAFT November 2020





Introduction & Purpose	3
Enrollment & Demographics Historical & Projected Enrollment School Boundaries + Feeder Patterns Overall Enrollment Profile Housing & Population	4
Facilities Summary of Data Capacity & Utilization Condition	8
African American Achievement	11
Financial Profile of the District Current Capital Improvement Plan Debt Service Summary	12
School Profiles Live/Attend Analysis Boundary Maps School Profiles	15

INTRODUCTION

Approach to Facilities Master Planning

Comprehensive facility planning requires an iterative process essential to maintaining the short and long-term well-being of a District's infrastructure. There is no 'boiler plate' approach to planning as every school district has a unique set of characteristics that set it apart from others. However, there are commonalities in the types of data and information that should be used to make both fact based and stakeholder-based decisions when the plan is developed.

We often use the analogy of a four-legged stool in which the seat represents the facilities, and that seat is supported by four legs of equal importance. The legs include:

- Educational Framework: Curriculum, Programs, Delivery Models, and Policy
- Demographics: Enrollment and the data that impact enrollment
- Condition: Physical Condition and Educational Adequacy
- Funding: Ability to fund and sources of funding

Though one of the legs of the stool often times necessitates the call for a plan, each of these legs carries an equal amount of importance when developing a facilities master plan. Add the element of stakeholder involvement that reflects the culture and values of the District and that sets the foundation for a successful planning process.

PURPOSE

Purpose of a Facilities Master Plan

The purpose of a facilities master plan is to create a road map for both short and long-term capital and maintenance needs of a District's educational and support facilities. The master plan should account for all facilities in the District's portfolio, as all are connected in a way in which the actions to one facility will have a domino impact as to what will happen to the next. Experience tells us that it is unlikely that any school district can fund all of the facilities needs identified in the plan. Therefore, a plan becomes an exercise of identifying all of the needs and utilizing a prioritization approach based on the data, educational framework, stakeholder input and the unique culture of the District.



ENROLLMENT + DEMOGRAPHICS

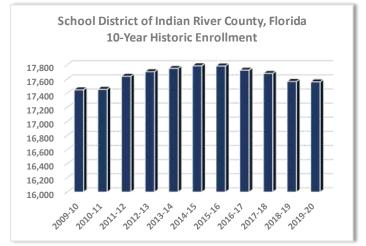
Historic Enrollment

1.2%

5Yr Historic Enrollment Trend

+100

1Yr Rise in Kindergarten Enrollment



Year	KG	1st	2nd	3rd	4th	5th	6th	7th	8th	9th	10th	11	12th	Total
2009-10	1,298	1,364	1,319	1,350	1,312	1,322	1,365	1,343	1,340	1,590	1,338	1,271	1,238	17,450
2010-11	1,357	1,322	1,362	1,315	1,308	1,326	1,362	1,383	1,355	1,532	1,423	1,209	1,203	17,457
2011-12	1,385	1,402	1,352	1,390	1,299	1,325	1,317	1,375	1,413	1,539	1,389	1,304	1,152	17,642
2012-13	1,315	1,437	1,362	1,416	1,324	1,302	1,356	1,338	1,397	1,559	1,402	1,267	1,232	17,707
2013-14	1,306	1,377	1,429	1,449	1,331	1,343	1,323	1,396	1,375	1,611	1,387	1,236	1,190	17,753
2014-15	1,313	1,353	1,376	1,495	1,362	1,377	1,345	1,332	1,416	1,546	1,462	1,264	1,149	17,790
2015-16	1,247	1,342	1,355	1,467	1,425	1,389	1,381	1,379	1,373	1,514	1,398	1,290	1,227	17,787
2016-17	1,267	1,270	1,336	1,460	1,345	1,388	1,420	1,383	1,408	1,511	1,436	1,277	1,227	17,728
2017-18	1,200	1,324	1,274	1,409	1,377	1,395	1,403	1,399	1,359	1,512	1,411	1,362	1,257	17,682
2018-19	1,179	1,243	1,311	1,396	1,279	1,370	1,387	1,417	1,383	1,526	1,447	1,313	1,317	17,568
2019-20	1,279	1,222	1,259	1,406	1,296	1,304	1,351	1,403	1,433	1,606	1,398	1,373	1,232	17,562

Indicates Trends of Higher Enrollment

Source: SDIRC



ENROLLMENT + DEMOGRAPHICS

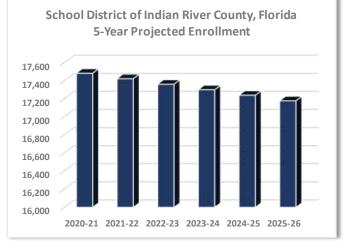
Projected Enrollment

5Yr Continued Projected Decline



1.7%

Reversing Trends from Elementary Enrollment Rise to Secondary Rise



Year	KG	1st	2nd	3rd	4th	5th	6th	7th	8th	9th	10th	11th	12th	Total
2020-21	1,227	1,200	1,242	1,372	1,247	1,313	1,361	1,421	1,420	1,594	1,421	1,384	1,282	17,482
2021-22	1,225	1,173	1,220	1,353	1,215	1,294	1,351	1,429	1,429	1,613	1,422	1,404	1,292	17,421
2022-23	1,222	1,147	1,199	1,335	1,182	1,275	1,342	1,437	1,439	1,633	1,424	1,424	1,302	17,360
2023-24	1,220	1,120	1,177	1,316	1,150	1,256	1,333	1,445	1,448	1,653	1,425	1,444	1,312	17,299
2024-25	1,218	1,093	1,155	1,297	1,118	1,238	1,323	1,454	1,458	1,673	1,426	1,464	1,322	17,238
2025-26	1,215	1,067	1,133	1,279	1,085	1,219	1,314	1,462	1,467	1,693	1,427	1,485	1,332	17,177

Indicates Trends of Higher Enrollment

Indicates Trends of Lower Enrollment

Source: SDIRC

Indian River County, FL Demographic Data Source: DataUSA.io

Population Trends									
Indian River County, FL									
Year	Population								
1980	59,896								
1990	90,208								
2000	112,947								
2010	138,028								
2020 Estimate	157,621								
2025 Estimate	169,963								

Population Trends	
dian River County, Florida Population Trends	
	dian River County, Florida

Housing Permits Indian River County, FL

Year 2019

2018

2017

2016

2015

2014

2013 2012

2011

2010

of Permits

1,459

1,372

1,121

1,018

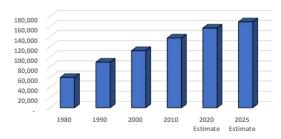
873

707 551

369

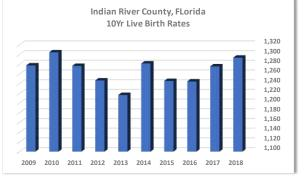
372

307



Total Res	Total Resident Live Births									
Singl	e Year Rates									
Indian R	iver County, FL									
Year # of Births										
2018	1,294									
2017	1,276									
2016	1,245									
2015	1,246									
2014	1,282									
2013	1,217									
2012	1,247									
2011	1,277									
2010	1,305									
2009	1,278									
2009	1,278									





Housing Trends





Indian River County, FL Demographic Data Source: DataUSA.io

Race & Ethnicity							
White (Non-Hispanic)			Ame	ck or African erican (Non- oanic)	**IIII	te panic)
🚺 White 🚺 Black o	c African American	68%	en Indian & Alaska Native 🚺 N	Multirec (Non- Hispani 177 Lative Hawaiian & Ot	c) Hispanic) C) 125%	Cther (Hispat 1214	
		2013 2014 2015 2018 2017	2018				
Employment Trends							
Management Education Instruction, &	Att. Brigh Exclusion Exclusion Exclusion Exclusion	Sales & Related	Food Preparation &	Building & Grounds	Construct Extraction	and a second	Installation, Maintenance, & Repair

occupations Occupations Serving Related requiling a Occupations Occupations Maintenance 311% 4.1876 209% 178% Occupations lands liking \$ large **Business & Financial** Occupations 12% 6.85% 108% Common 4 Annaci Operations lignerer Broother E CER **Office & Administrative** 547% Stell 100 Material Production Occupations Saivest Personal Care mentals Occupations Healthcare Realth Diagnosing & Moving 177% Support Occupations LSPs (13% Lapid stand Occupations and & Service Support Freating Practitioners & 138% Occupations 122 Health Technologists & Occupations Other Technical Occupations Transportation Occupations Occupations An information **Technicians** 1179 0.07% 7.65% 458% B.85% 12.7% 2.99% 15% • • • • • • 1013 1014 1015 1016 1017 1018

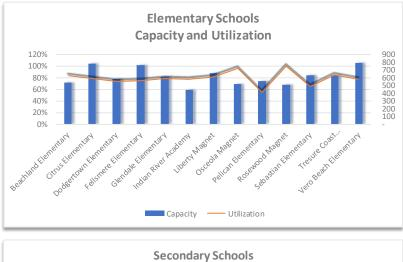


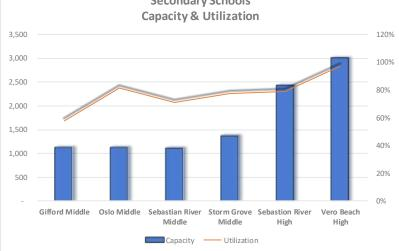
	Year Built/ Additions	Sq. Footage	FISH Capacity	SDIRC Capacity Permanent	Sq. Ft. Per Student	SDIRC Concretable Capacity	SDIRC Portable Capacity	2019-20 Enrollment	2020-2021 Enrollment	Utilization	# Portables	Condition Index
ELEMENTARY SCHOOLS												
Beachland Elementary	1987, 2017	106,671	580	536	199.0	44	-	487		84%	-	35%
Citrus Elementary	1967, 2016	101,483	892	786	129.1	106	-	707		79%	-	40%
Dodgertown Elementary	1967, 1988	117,689	584	584	201.5	-	-	432		74%	-	44%
Fellsmere Elementary	1982, 2014	106,965	787	769	139.1	18	-	594		75%	-	41%
Glendale Elementary	1987	75,958	702	612	124.1	72	18	557		79%	1	52%
Indian River Academy	1987	65,757	604	442	148.8	162	-	468		77%	-	46%
Liberty Magnet	2005	105,793	666	666	158.8	-	-	543		82%	-	35%
Osceola Magnet	1982, 2004	81,818	557	517	158.3	40	-	536		96%	-	52%
Pelican Island Elementary	1987	73,562	654	556	132.3	98	-	357		55%	-	52%
Rosewood Magnet	1957	84,042	543	515	163.2	28	-	543		100%	-	51%
Sebastian Elementary	1984	85,696	637	637	134.5	-	-	411		65%	-	42%
Tresure Coast Elementary	2002, 2014	111,100	799	637	174.4	162	-	681		85%	-	39%
Vero Beach Elementary	2012	110,460	796	796	138.8	-	-	616		77%	-	35%
MIDDLE SCHOOLS												
Gifford Middle	1951, 1954, 1994	135,033	1,022	1,136	118.9	-	-	653		57%	-	50%
Oslo Middle	1984	152,045	1,026	1,140	133.4	-	-	926		81%	-	45%
Sebastian River Middle	1977	153,587	1,145	1,119	137.3	-	154	905		71%	7	49%
Storm Grove Middle	2009	167,794	1,243	1,382	121.4	-	-	1,071		77%	-	37%
HIGH SCHOOL												
Sebastion River High	1993, 2012	355,741	2,318	2,440	145.8	-	-	1,925		79%	-	49%
Vero Beach High	1964, 2007, 2008	366,713	2,918	3,012	121.8	-	-	2,935		97%	-	45%
Vero Beach Freshman Center	1951, 1956, 1978	137,472										-
Other		•				·	•			•		
Alternative Center	2004, 2005, 2013, 2018	8,080	328	328	-	-	25	-		0%	1	
Wabasso School	1924, 1964, 2010	37,883	81	81	-	-	10	78		86%	1	
Virtual School		-	-	-	-	-	-					
Charter Schools		•				•	•			•		
Imagine South								887			-	
Indian River Charter High								689			-	
North Central Charter ES								382			-	
Sebastion Charter Jr. High								265			-	
St. Peters Academy								145			-	



Capacity + Utilization

	FISH Capacity	SDIRC Capacity Permanent	Sq. Ft. Per Student	2019-20 Enrollment	2020-2021 Enrollment	Utilization
ELEMENTARY SCHOOLS						
Beachland Elementary	580	536	199.0	487		84%
Citrus Elementary	892	786	129.1	707		79%
Dodgertown Elementary	584	584	201.5	432		74%
Fellsmere Elementary	787	769	139.1	594		75%
Glendale Elementary	702	612	124.1	557		79%
Indian River Academy	604	442	148.8	468		77%
Liberty Magnet	666	666	158.8	543		82%
Osceola Magnet	557	517	158.3	536		96%
Pelican Elementary	654	556	132.3	357		55%
Rosewood Magnet	543	515	163.2	543		100%
Sebastian Elementary	637	637	134.5	411		65%
Tresure Coast Elementary	799	637	174.4	681		85%
Vero Beach Elementary	796	796	138.8	616		77%
MIDDLE SCHOOLS						
Gifford Middle	1,022	1,136	118.9	653		57%
Oslo Middle	1,026	1,140	133.4	926		81%
Sebastian River Middle	1,145	1,119	137.3	905		71%
Storm Grove Middle	1,243	1,382	121.4	1,071		77%
HIGH SCHOOLS			•			
Sebastion River High	2,318	2,440	145.8	1,925		79%
Vero Beach High	2,918	3,012	121.8	2,935		97%
Vero Beach Freshman Center						





THE P

FACILITY DATA

Physical Condition Summary

SDIRC Facilities	Year/Years Built	Age of Bldgs.	Original Age	Square Footage Buildings/Walkway	Replacement Cost	Weighted Condition Score	Weighted Condition Average	Weighted Condition Index
Alternative Education	2004-2005-2013- 2018	16,15,7,2	16	8,080	\$ 1,897,992	415	6.49	35%
Beachland Elementary	1987-2017	32, 3	32	106,671	\$ 24,470,327	387	5.73	40%
Citrus Elementary	1967-2016	53,4	53	101,483	\$ 23,280,200	361	5.67	44%
Dodgertown Elementary	1967-1998	53,22	53	117,689	\$ 26,997,857	327	5.10	49%
ESE Building	1951-1992	69,28	69	6,986	\$ 1,641,011	333	5.76	48%
Fellsmere Elementary	1982-2014	38, 6	38	106,965	\$ 24,537,771	379	5.89	41%
Freshman Learning Center	1951-1956-1978	69,64,42	69	137,472	\$ 32,292,173	335	5.26	48%
Gifford Middle School	1951-1954-1994	69,66,26	69	135,033	\$ 30,017,836	317	4.91	50%
Glendale Elementary	1987	33	33	75,958	\$ 17,424,765	309	4.71	<mark>52%</mark>
Indian River Academy	1987	33	33	65,757	\$ 15,084,656	348	5.23	46%
Liberty Magnet	2005	15	15	105,793	\$ 24,268,914	418	6.44	35%
Osceola Magnet	1982-2004	38,16	38	81,818	\$ 18,769,049	308	4.87	<mark>52%</mark>
Oslo Middle School	1984	36	36	152,045	\$ 33,799,604	351	5.31	45%
Pelican Island Elementary	1981	39	39	73,562	\$ 16,875,123	306	4.80	52%
Rosewood Magnet	1957	63	63	84,042	\$ 19,279,235	316	4.94	51%
Sebastian Elementary	1984	36	36	85,696	\$ 19,658,662	369	5.70	42%
Sebastian Rv. Middle	1977	43	43	153,587	\$ 34,142,390	343	5.37	46%
Sebastian Rv. High School	1993-2012	27,8	27	355,741	\$ 83,563,561	327	4.93	49%
Storm Grove Middle	2009	11	11	167,794	\$ 37,300,606	403	6.09	37%
Treasure Coast Elementary	2002-2014	18,6	18	111,100	\$ 25,486,340	391	6.11	39%
Vero Beach Elementary	2012	8	8	110,460	\$ 25,339,524	419	6.46	35%
Vero Beach High School	1964-2007-2008	56,13,12	56	366,713	\$ 86,140,884	355	5.63	45%
Wabasso School	1924-1964-2010	96,56,10	96	37,883	\$ 8,898,717	275	4.14	57%
				2,934,189	\$ 641,890,617			

GOOD

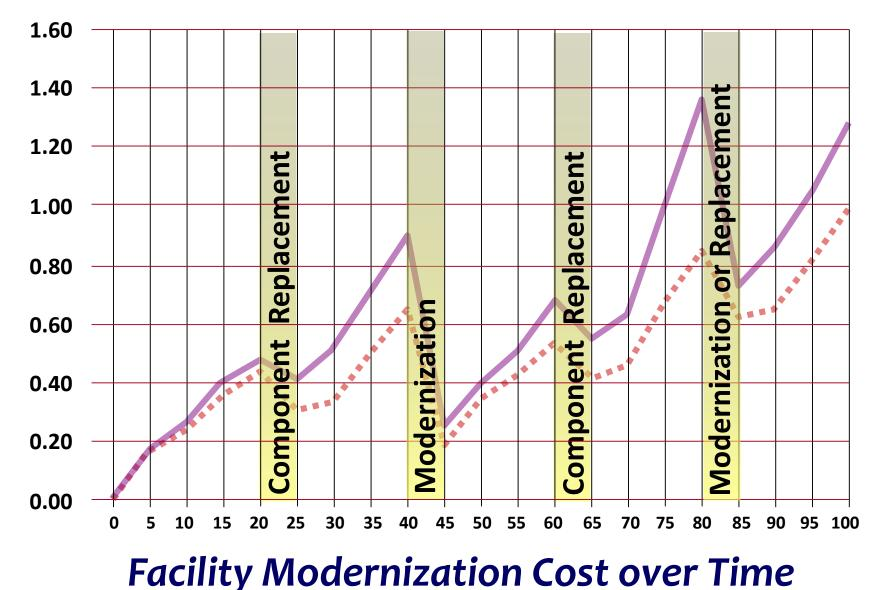
FAIR

MODERATE

POOR



Capital/Maintenance Typical Life Cycle



465

African American Achievement Plan

The goal of the School District's African American Achievement Plan shall be to eliminate the achievement gap as compared to White students. Given this, the Plan identifies barriers to the academic achievement of African American students; lists the strategies, procedures, and/or programs that will be implemented to improve the academic achievement of African American students and address the identified barriers; and sets measurable goals for the improvement of African American academic achievement. The School District's African American Achievement Plan also addresses discipline disparities observed among of African American students and the assignment of African American students to special programs, such as the Exceptional Student Education (ESE) and Alternative Education programs, including whether such assignments exceed state and District averages for other groups. Other purposes of this Plan include the hiring of a diverse workforce, the inclusion of culturally responsive lessons and materials, the celebration of diverse learners and families, and the fostering of a growth mindset

Goal 1: Improve Academic Improvement of African American Students

Closing the Achievement Gap

Improved Graduation Rates

Increase the Percentage of African Americans enrolled in Advanced Coursework

Goal 2: Reduce Disparities in Discipline & Alternative Disciplinary Placements

Decrease the Percentage of disciplinary referrals and resulting classroom removals received by African American students

Goal 3: Reduce Disproportionality in ESE Identification

Reduce Specific Learning Disability (SLD) eligibility for African American students

Goal 4: Increase Employment of African American Teachers

Increase Number of African American Teachers by 2% peach year until it meets or exceeds percentage of African American Students





DISTRICT CAPITAL FINANCIAL PROFILE

Capital Improvement Plan 2020 - 2025

International control Projected Projected Projected Projected HVAC \$5 \$5.255.000 \$32.870.000 \$33.90.000 \$30								
Locations: BEACHLAND ELEMENTARY, CITRUS ELEMENTARY, FELISMERE ELEMENTARY, GIFFORD MIDDLE, GLENDALE ELEMENTARY, DIST NDUAN HIVER ACADEW, LIBERTY MAGNET, OSCOLA MAGNET SCHOOL, NEW, OSLO MIDDLE, GLENDALE ELEMENTARY, DIST SEMATIAN FUER MEDDE FOR COLOR ROVE MUDLE SCHOOL, TRANSPORTATION LEPARTINEH, VERD BEACH SENIOR HIGH, TONO SS00,000 S350,000		Item						Total
INDIAN PINER ACADEMY, LIBERTY MAGNET, OSCEOLA MAGNET SCHOOL, INEW, OSLO MIDUE, FELICAN ISLAND ELEMENTARY, SEBASTIAN NEVER MIDUE, SEBASTIAN RIVER SENOR HIGH, STO GROVE MUDUE SCHOOL, TRANSPORTATION DEPARTMENT, VERD BEACH AND ELEMENTARY, CHISTEN SCHOOL, SCHOOL, TRANSPORTATION DEPARTMENT, VERD BEACH AND ELEMENTARY, CHISTE SCHOOL, SUPPORT SERVICE COMPLEX, TRANSPORTATION, BEACH, AND ELEMENTARY, CHISTE ELEMENTARY, SEBASTIAN ELEMENTARY, SEBASTIAN NEWR MIDDLE, GLENDALE SCHEMENTARY, NOBER SCHOOL, SUPPORT SERVICE COMPLEX, TRANSPORTATION, DEPARTMENT, TREASURE COAST ELEMENTARY, ROSEY ELEMENTARY, SEBASTIAN ELEMENTARY, SEBASTIAN NIVER MIDDLE, SEBASTIAN NEWR MIDOLE, SCHEMISTIAN, SCHEMENTARY, NOBER SCHOOL, SUPPORT SERVICE COMPLEX, TRANSPORTATION DEPARTMENT, TREASURE COAST ELEMENTARY, ROSEY ELEMENTARY, SEBASTIAN ELEMENTARY, SEBASTIAN NIVER MIDDLE, SEBASTIAN NIVER MIDDLE, GLEMENTARY, COLTON SCHOOL, SUPPORT SERVICE COMPLEX, TRANSPORTATION DEPARTMENT, TREASURE COAST ELEMENTARY, CONTROL TECHNICAL COLLEGE, VERO BEACH ELEMENTARY, VERO BEACH SENOR HIGH, WABASSO SCHOOL Rodling Sti.019.330 \$145.000 \$13.17.848 \$495.000 \$ School, SUPPORT SERVICE COMPLEX, TRANSPORTATION, BEACHLAND ELEMENTARY, CHIST ELEMENTARY, SEBASTIAN ELEMENTARY, VERO BEACH SENOR HIGH, WABASSO SCHOOL Services, DODOERTOWN ELEMENTARY, VERO BEACH SENOR HIGH, WABASSO SCHOOL \$ School, SuPPORT SERVICE COMPLEX, TRANSPORTATION, BEACHLAND ELEMENTARY, CHIST SCHOOL, SUPPORT SERVICE COMPLEX, TRANSPORTATION, BEACHLAND ELEMENTARY, CHIST SCHOOL, SUPPORT SERVICE COCOCCLU AMAGNET SCHOOL, MEANTMENT, TREASURE COAST ELEMENTARY, NOIA ACADEMY, LIBERTY MAGNET, CSCICL AMAGNET SCHOOL, MEANTMENT, TREASURE COAST ELEMENTARY, NOIA ACADEMY, LIBERTY MAGNET, CSCICL AMAGNET SCHOOL, MEANTMENT, TREASURE COAST ELEMENTARY, VERD SCHOOL, SCHOOL,	AC		\$0					\$12,295,00
Locations: Administration Building, ALTERNATIVE CENTER FOR EDUCATION, BEACHLAND ELEMENTARY, CINTUS ELEMENTARY, DISTR SERVICES, DODGERTOWN ELEMENTARY, FELSMERE ELEMENTARY, OBFORD MIDDLE, GLENDALE ELEMENTARY, ROSEW ELEMENTARY, SEBASTINA NUCH MIDDLE, SEBASTINA NUCH MIDDLE, SEBASTINA NUCH, STORM GROVE M SCHOOL, SUPPORTE PEVICE COMEEX FINANCIA SCHOOL (SUPPORTAIN) SCHOOL SUPPORT TECHNICAL COLLEGE, VEND BEACH ELEMENTARY, VEND BEACH ELEMENTARY, COMENCE AND SELEMENTARY, REASURE SCHOOL, SUPPORTE PEVICE COMEEX FINANCIA SCHOOL (SUPPORTAINCE) SCHOOL SUPPORT TECHNICAL COLLEGE, VEND BEACH ELEMENTARY, VEND BEACH ELEMENTARY, CISTR SCHOOL, SUPPORT SERVICE, COMPLEX TRANSPORTATION DEPARTMENT, TIFASURE COMENTARY, SCHOOL (SUPPORTAIN), SCHOOL (SUPPORTARY, CISTR), SCHOOL SCHOOL, SUPPORT SERVICE, COMPLEX, TRANSPORTATION DEPARTMENT, TIFASURE COST ELEMENTARY, CISTR SCHOOL, SUPPORT SERVICE COMPLEX, TRANSPORTATION DEPARTMENT, TIFASURE COST ELEMENTARY, CISTR SCHOOL, SUPPORT SERVICE COMPLEX, TRANSPORTATION DEPARTMENT, TREASURE COST ELEMENTARY, CISTR SCHOOL, SUPPORT SERVICE COMPLEX, TRANSPORTATION DEPARTMENT, TREASURE COST ELEMENTARY, CISTR SCHOOL, SUPPORT SERVICE COMPLEX, TRANSPORTATION DEPARTMENT, TREASURE COST ELEMENTARY, CISTR SCHOOL, SUPPORT SERVICE COMPLEX, TRANSPORTATION DEPARTMENT, TREASURE COST ELEMENTARY, CISTR SCHOOL, SUPPORT SERVICE COMPLEX, TRANSPORTATION DEPARTMENT, TREASURE CONST ELEMENTARY, ELEMENTARY, ELEMENTARY, CISTR SCHOOL, SUPPORT SERVICE COMPLEX, TRANSPORTATION DEPARTMENT, TREASURE CONST ELEMENTARY, CISTR SCHOOL, SUPPORT SERVICE COMPLEX, TRANSPORTATION DEPARTMENT, TREASURE CONST ELEMENTARY, CISTR SCHOOL, SUPPORT SERVICE COMPLEX, TRANSPORTATION DEPARTMENT, TREASURE CONST ELEMENTARY, UBERTY MAGNET, SCEOL MAGNET SCHOOL, MEDIC, FABLORD MIDDLE, FELCANTARY, CISTR SCHOOL, SUPPORT SERVICE COMPLEX, TRANSPORTATION DEPARTMENT, TREASURE CONCUL SELEMENTARY, UBERTY MAGNET, SCEOL MAGNET SCHOOL, MEDIC, FABLORD MIDDLE, FABLORD MIDLE, SCHARTARY, MEDICA SCHOOL, SCHOOL SERVICE COMPLEX TRANSPORTATION D	II F	INDIAN RIVER ACADEMY, LIBERTY ROSEWOOD ELEMENTARY, SEBAS	MAGNET, OSCE	OLA MAGNET S ARY, SEBASTIAN	CHOOL (NEW), O RIVER MIDDLE,	SLO MIDDLE, PE SEBASTIAN RIV	LICAN ISLAND E	LEMENTARY,
SERVICES, DODGRTY MAGEL SIGENOLS, DESCRIVE LEMENTARY, FELLSMERE ELEMENTARY, OSEV ACADEMY, LIBERTY MAGEL SOCIOL MAGINARY, SEBASTIAN RIVER MIDDLE, SEBASTIAN RIVER SENOR HIGH, STORM GROVE MIDDLE, OCAST LEMENTARY, SEBASTIAN RIVER MIDDLE, SEBASTIAN RIVER SENOR HIGH, STORM GROVE MIDDLE, DECORT SERVICE, COMPLEX, TRANSPORTATION DEPARTIMENT, TRASURE COAST LEMENTARY, REASURE Roofing \$1019330 \$145.000 \$1817.348 \$495.000 \$ Locations: Administration Building, ALTERNATIVE CONTER FOR EDUCATION BEACHLAND ELEMENTARY, SERVICES, DOOGERTOWN ELEMENTARY, SERVICES, DOOL, SUPPORT SERVICE, COMPLEX, TRANSPORTATION DEPARTMENT, TRASURE CONTEXPUTICAL SELVER MIDLE, SERVICES, DOOL SUPPORT SERVICE COMPLEX, TRANSPORTATION DEPARTMENT, TRASURE CONTEXPUTICAL SELVENTARY, SERVICES, DOOGERTOWN ELEMENTARY, SERVICES, DOOGERTOWN ELEMENTARY, SERVICES, DOOGERTOWN ELEMENTARY, SERVICES, DOOGERTOWNE ELEMENTARY, SERVICES, DOOGERTOWNE ELEMENTARY, CHARAV, VERD BACH SENOR HIGH, WABASSO SCHOL Safety to Life \$1.087.643 \$1.333.01 \$1.339.408 \$1.754.938 \$1.628.972 Safety to Life Safety CES, DOOGERTOWNE ELEMENTARY, SERVICES, DONG MIDLE, SERVICES, DOOGERTOWNE ELEMENTARY, SERVICES, HORACHARY, SERVICES, MERNICAHARY, SERVICES, MERNICAHARY, SERVICES, MERNICAHARY, SERVICES, MERNICHARY, SERVICES,	oring		\$500,000	\$592,840	\$588,000	\$350,000	\$350,000	\$2,380,8
Locations: Administration Building, ALTERNATIVE CENTER FOR EDUCATION, BEACHLAND ELEMENTARY, CITRUS ELEMENTARY, IDISTR SERVICES, DODGERTOWN ELEMENTARY, FELLSMERE ELEMENTARY, GIFFOR MIDDLE, GLENDALE ELEMENTARY, INDIA ACADEMY, LIBERTY MAGNET, CSCEOLA MAGNET SCHOOL (INEW), GSLO MIDDLE, FELEMENTARY, SEBASTIAN RIVER SENIOR HIGH, STORM GROVE M SCHOOL, SUPPORT SERVICE COMPLEX, TRANSPORTATION DEPARTMENT, TRASURE COST ELEMENTARY, TRASURE TECHNICAL COLLEGE, VERO BEACH ELEMENTARY, VERO BEACH SENIOR HIGH, MABASSO SCHOOL. Safety to Life \$1.087,643 \$1.334,201 \$1.389,408 \$1.754,938 \$1.628,972 \$ Locations: Administration Building, ALTERNATIVE CENTER FOR EDUCATION, BEACHLAND ELEMENTARY, CITRUS ELEMENTARY, IDIST SERVICES, DODGERTOWN ELEMENTARY, FELSMERE ELEMENTARY, GIFFOR MUDLE, GLENDALE ELEMENTARY, INDIA ACADEMY, LIBERTY MAGNET, OSCEOLA MAGNET SCHOOL (INEW), GSLO MIDDLE, GLENDALE ELEMENTARY, INDIA SCHOOL, SUPPORT SERVICES, OLOGENET, OSCEOLA MAGNET SCHOOL (INEW), GSLO MIDDLE, GLENDALE ELEMENTARY, INDIA ACADEMY, LIBERTY MAGNET, OSCEOLA MAGNET SCHOOL (INEW), GSLO MIDDLE, GLENDALE ELEMENTARY, INDIA SCHOOL, SUPPORT SERVICE COMPLEX, TRANSPORTATION DEPARTMENT, TREASURE COST ELEMENTARY, TREASURE TECHNICAL COLLEGE, VERO BEACH ELEMENTARY, VERO BEACH SENIOR HIGH, STORM GROVE M SCHOOL, SUPPORT SERVICE COMPLEX, TRANSPORTATION DEPARTMENT, TREASURE COST ELEMENTARY, TREASURE TECHNICAL COLLEGE, VERO BEACH ELEMENTARY, VERO BEACH SENIOR HIGH, STORM GROVE M Locations: No Locations for this expenditure. Fire Alarm \$ \$600,000 \$0 \$0 \$0 \$0 \$0 \$0 \$0 \$00 Locations: No Locations for this expenditure. Fire Alarm \$ \$600,000 \$0 \$0 \$0 \$0 \$0 \$0 \$0 \$0 \$0 Locations: No Locations for this expenditure. Fire Alarm \$ \$600,000 \$0 \$0 \$0 \$0 \$0 \$0 \$0 \$0 Locations: No Locations for this expenditure. Fire Alarm \$ \$600,000 \$0 \$0 \$0 \$0 \$0 \$0 \$0 \$0 Locations: No Locations for this expenditure. Fire Alarm \$ \$0 \$0 \$0 \$0 \$0 \$0 \$0 \$0 \$0 \$0 Locations: No Locations for this expenditure. Fire Alarm \$ \$1,900,000 \$0 \$1,200,000 \$2,500,000 \$2,500,000 \$0 Locations: No Locations fo	S A E S	SERVICES, DODGERTOWN ELEME ACADEMY, LIBERTY MAGNET, OSC ELEMENTARY, SEBASTIAN ELEME SCHOOL, SUPPORT SERVICE CON	ENTARY, FELLSM CEOLA MAGNET INTARY, SEBAST MPLEX, TRANSPO	IERE ELEMENTA SCHOOL (NEW), IAN RIVER MIDD DRTATION DEPA	RY, GIFFORD MI OSLO MIDDLE, F LE, SEBASTIAN I RTMENT, TREAS	DDLE, GLENDAL PELICAN ISLAND RIVER SENIOR H SURE COAST ELE	E ELEMENTARY, ELEMENTARY, F IIGH, STORM GR MENTARY, TREA	INDIAN RIVER ROSEWOOD OVE MIDDLE ASURE COAS
SERVICES, DODGERTOWN ELEMENTARY, FELLSMERT RAY, GIFFORD MUDE, GLENDALE ELEMENTARY, NDIA ACADEMY, LIBERTY MAGNET, OSCOLA MAGNET SCHOOL (NEW), GSLO MIDDLE, PELCEMENTARY, SEBASTIAN RIVER SENIOR HIGH, STORM GROVE M SchOol, SUPPORT SERVICE COMPLEX. TRANSPORTATION DEPARTMENTERT, TRASURE COAST ELEMENTARY, TRASURE Safety to Life \$1,087,643 \$1,343,201 \$1,389,408 \$1,754,938 \$1,628,972 \$ Locations: Administration Building, ALTERNATIVE CENTER FOR EDUCATION, BEACHLAND ELEMENTARY, CITRUS ELEMENTARY, NDIA School, SUPPORT SERVICES, DODGERTOWN ELEMENTARY, FELSMERE ELEMENTARY, GIFFORD MUDLE, GLENDALE ELEMENTARY, NDIA ACADEMY, LIBERTY MAGNET, OSCOLA MAGNET SCHOOL (NEW), OSLO MIDDLE, FELICAN ISLAND ELEMENTARY, NDIA School, NIPOLE, FELICAN, NURA \$1,628,972 \$ SchOol, SUPPORT SERVICES, ODOGERTOWN ELEMENTARY, SEBASTIAN RIVER SENIOR HIGH, STORM GROVE M School, NIPOLE, GLENDALE ELEMENTARY, NDIA SchOol, SUPPORT SERVICE COMPLEX, TRANSPORTATION DEPARTMENT, TRASUPE COAST ELEMENTARY, INDIA School, Support Service COMPLEX, TRANSPORTATION DEPARTMENT, TRASUPE COAST ELEMENTARY, TRASUPE Fercing \$0 \$	ofing		\$1,019,930	\$145,000	\$145,000	\$1,817,848	\$495,000	\$3,622,7
Locations: Administration Building, ALTERNATIVE CENTER FOR EDUCATION, BEACHLAND ELEMENTARY, CITRUS ELEMENTARY, DISTR SERVICES, DODGERTOWN ELEMENTARY, FELLSMERE ELEMENTARY, GIFODA MIDDLE, GLENDALE ELEMENTARY, INDIA ACADEW, LIBERTY MAGNET, OSCEOLA MAGNET SCHOOL (NEW), OSLO MIDDLE, SELBASTIAN RIVER SENIOR HIGH, STORM GROVE M SCHOOL, SUPPORT SERVICE COMPLEX, TRANSPORTATION DEPARTMENT, TREASURE COAST ELEMENTARY, RASEW TECHNICAL COLLEGE, VERO BEACH ELEMENTARY, VERO BEACH SENIOR HIGH, WABASSO SCHOOL Fencing \$0 \$0 \$0 \$0 \$0 \$0 \$0 \$0 Locations: No Locations for this expenditure. Parking \$0 \$0 \$0 \$50 \$50 \$50 \$0 \$0 Locations: GLENDALE ELEMENTARY, LIBERTY MAGNET, PELICAN ISLAND ELEMENTARY Elementary, Status and Status	S A E S	SERVICES, DODGERTOWN ELEME ACADEMY, LIBERTY MAGNET, OSO ELEMENTARY, SEBASTIAN ELEME SCHOOL, SUPPORT SERVICE COM	ENTARY, FELLSM CEOLA MAGNET INTARY, SEBAST MPLEX, TRANSPO	IERE ELEMENTA SCHOOL (NEW), IAN RIVER MIDD DRTATION DEPA	RY, GIFFORD MI OSLO MIDDLE, F LE, SEBASTIAN I RTMENT, TREAS	DDLE, GLENDAL PELICAN ISLAND RIVER SENIOR H SURE COAST ELE	E ELEMENTARY, ELEMENTARY, F IIGH, STORM GR MENTARY, TRE/	INDIAN RIVER ROSEWOOD OVE MIDDLE
SERVICES, DODGERTOWN ELEMENTARY, FELLSMERE ELEMENTARY, GIFORD MIDDLE, GLENDALE ELEMENTARY, INDIA ACADEMY, LIBERTY MAGNET, OSCOLA MAGNET SCHOOL (NEW), OSLO MIDDLE, SEBASTIAN RIVER SENIOR HIGH, STORM GROVE M SCHOOL, SUPPORT SERVICE COMPLEX, TRANSPORTATION DEPARTMENT, TREASURE COAST ELEMENTARY, TREASURE TECHNICAL COLLEGE, VERO BEACH ELEMENTARY, VERO BEACH SENIOR HIGH, WABASSO SCHOOL Fencing \$0 \$0 \$0 \$0 Locations: No Locations for this expenditure. Parking \$0 \$0 \$521,230 \$0 \$775,000 \$ Locations: GLENDALE ELEMENTARY, LIBERTY MAGNET, PELICAN ISLAND ELEMENTARY \$0	ety to Life		\$1,087,643	\$1,343,201	\$1,389,408	\$1,754,938	\$1,628,972	\$7,204,1
Locations: No Locations for this expenditure. Parking \$0 \$0 \$521,230 \$0 \$775,000 \$ Locations: GLENDALE ELEMENTARY, LIBERTY MAGNET, PELICAN ISLAND ELEMENTARY \$0 \$	S A E S	SERVICES, DODGERTOWN ELEME ACADEMY, LIBERTY MAGNET, OSC ELEMENTARY, SEBASTIAN ELEME SCHOOL, SUPPORT SERVICE COM	NTARY, FELLSM CEOLA MAGNET NTARY, SEBAST MPLEX, TRANSPO	IERE ELEMENTA SCHOOL (NEW), IAN RIVER MIDD DRTATION DEPA	RY, GIFFORD MI OSLO MIDDLE, F LE, SEBASTIAN I RTMENT, TREAS	DDLE, GLENDAL PELICAN ISLAND RIVER SENIOR H SURE COAST ELE	E ELEMENTARY, ELEMENTARY, F IIGH, STORM GR MENTARY, TREA	INDIAN RIVER ROSEWOOD
Parking \$0 \$0 \$521,230 \$0 \$775,000 \$ Locations: GLENDALE ELEMENTARY, LIBERTY MAGNET, PELICAN ISLAND ELEMENTARY \$0	cing		\$0	\$0	\$0	\$0	\$0	
Locations: GLENDALE ELEMENTARY, LIBERTY MAGNET, PELICAN ISLAND ELEMENTARY Electrical \$0	Locations: N	No Locations for this expenditure.						
Electrical \$0	king		\$0	\$0	\$521,230	\$0	\$775,000	\$1,296,2
Locations: No Locations for this expenditure. Fire Alarm \$600,000 \$0 \$0 \$1,350,000 \$300,000 \$ Locations: CITRUS ELEMENTARY, DODGERTOWN ELEMENTARY, FELLSMERE ELEMENTARY, GLENDALE ELEMENTARY, LIBERTY MAG OSCEOLA MAGNET SCHOOL (NEW), OSLO MIDDLE, ROSEWOOD ELEMENTARY, SEBASTIAN RIVER MIDDLE, TRANSPORTA DEPARTMENT, TREASURE COAST ELEMENTARY, VERO BEACH ELEMENTARY, VERO BEACH SENIOR HIGH Telephone/Intercom System \$0 <td>Locations: (</td> <td>GLENDALE ELEMENTARY, LIBERT</td> <td>Y MAGNET, PELI</td> <td>CAN ISLAND ELE</td> <td>MENTARY</td> <td></td> <td></td> <td></td>	Locations: (GLENDALE ELEMENTARY, LIBERT	Y MAGNET, PELI	CAN ISLAND ELE	MENTARY			
Fire Alarm \$600,000 \$0 \$0 \$1,350,000 \$300,000 \$ Locations: CITRUS ELEMENTARY, DODGERTOWN ELEMENTARY, FELLSMERE ELEMENTARY, GLENDALE ELEMENTARY, LIBERTY MAG OSCEOLA MAGNET SCHOOL (NEW), OSLO MIDDLE, ROSEWOOD ELEMENTARY, SEBASTIAN RIVER MIDDLE, TRANSPORTA DEPARTMENT, TREASURE COAST ELEMENTARY, VERO BEACH ELEMENTARY, VERO BEACH SENIOR HIGH Telephone/Intercom System \$0 \$0 \$0 \$0 \$0 Locations: No Locations for this expenditure. \$0 \$0 \$0 \$0 \$0 \$0 Locations: No Locations for this expenditure. \$1,990,000 \$0 \$1,600,000 \$1,200,000 \$2,500,000 \$0 Locations: DODGERTOWN ELEMENTARY, GIFFORD MIDDLE, OSLO MIDDLE, SEBASTIAN RIVER SENIOR HIGH, STORM GROVE MIDDL SCHOOL, VERO BEACH SENIOR HIGH \$1,572,160 \$1,572,160 \$1,572,160 \$1,572,160 \$1,572,160 \$1,572,160 \$ \$1,572,160 \$ \$1,572,160 \$ \$1,572,160 \$ <	ctrical		\$0	\$0	\$0	\$0	\$0	
Locations: CITRUS ELEMENTARY, DODGERTOWN ELEMENTARY, FLUSMERE ELEMENTARY, GLENDALE ELEMENTARY, LIBERTY MAGOSCEOLA MAGNET SCHOOL (NEW), OSLO MIDDLE, ROSEWOOD ELEMENTARY, SEBASTIAN RIVER MIDDLE, TRANSPORTA DEPARTMENT, TREASURE COAST ELEMENTARY, VERO BEACH ELEMENTARY, VERO BEACH SENIOR HIGH Telephone/Intercom System \$0 \$0 \$0 \$0 Locations: No Locations for this expenditure. Closed Circuit Television \$0 \$0 \$0 \$0 \$0 Locations: No Locations for this expenditure. Paint \$1,990,000 \$0 \$1,600,000 \$1,200,000 \$2,500,000 \$ Locations: DODGERTOWN ELEMENTARY, GIFFORD MIDDLE, OSLO MIDDLE, SEBASTIAN RIVER SENIOR HIGH, STORM GROVE MIDDL SchOOL, VERO BEACH SENIOR HIGH Maintenance/Repair \$977,341 \$1,572,160 \$1,572,160 \$1,572,160 \$1,572,160 \$ Locations: Administration Building, ALTERNATIVE CENTER FOR EDUCATION, BEACHLAND ELEMENTARY, CITRUS ELEMENTARY, DISTE SERVICES, DODGERTOWN ELEMENTARY, FELSMERE ELEMENTARY, GIFFORD MIDDLE, GLENDALE ELEMENTARY, INDIA ACADEMY, LIBERTY MAGNET, OSCEOLA MAGNET SCHOOL (NEW), OSLO MIDDLE, PELICAN ISLAND ELEMENTARY, NEDENCENTARY, SEBASTIAN RIVER SENIOR HIGH, STORM GROVE MICHACIDAN SEANTARY, SEBASTIAN RIVER SENIOR HIGH, STORM GROVE MICHACIDAN SEANTARY, SEBASTIAN RIVER MIDDLE, GLENDALE ELEMENTARY, INDIA ACADEMY, LIBERTY MAGNET, OSCEOLA MAGNET SCHOOL (NEW), OSLO MIDDLE, PELICAN IS	Locations: N	No Locations for this expenditure.						
OSCEOLA MAGNET SCHOOL (NEW), OSLO MIDDLE, ROSEWOOD ELEMENTARY, SEBASTIAN RIVER MIDDLE, TRANSPORTA DEPARTMENT, TREASURE COAST ELEMENTARY, VERO BEACH ELEMENTARY, VERO BEACH SENIOR HIGH Telephone/Intercom System \$0 \$	Alarm		\$600,000	\$0	\$0	\$1,350,000	\$300,000	\$2,250,0
Locations: No Locations for this expenditure. Closed Circuit Television \$0 \$		OSCEOLA MAGNET SCHOOL (NEW	 OSLO MIDDLE 	, ROSEWOOD EI	LEMENTARY, SE	BASTIAN RIVER	MIDDLE, TRANSF	TY MAGNET, PORTATION
Closed Circuit Television \$0	ephone/Intercor	m System	\$0	\$0	\$0	\$0	\$0	
Locations: No Locations for this expenditure. Paint \$1,990,000 \$0 \$1,600,000 \$1,200,000 \$2,500,000 \$ Locations: DODGERTOWN ELEMENTARY, GIFFORD MIDDLE, OSLO MIDDLE, SEBASTIAN RIVER SENIOR HIGH, STORM GROVE MIDDL SCHOOL, VERO BEACH SENIOR HIGH Maintenance/Repair \$977,341 \$1,572,160 \$1,572,160 \$1,572,160 \$1,572,160 \$ Locations: Administration Building, ALTERNATIVE CENTER FOR EDUCATION, BEACHLAND ELEMENTARY, CITRUS ELEMENTARY, DISTER \$1,572,160 \$1,572,160 \$	Locations: N	No Locations for this expenditure.						
Image: Paint \$1,990,000 \$0 \$1,600,000 \$1,200,000 \$2,500,000 \$2 Locations: DODGERTOWN ELEMENTARY, GIFFORD MIDDLE, OSLO MIDDLE, SEBASTIAN RIVER SENIOR HIGH, STORM GROVE MIDDL Maintenance/Repair \$977,341 \$1,572,160 \$	sed Circuit Tele	avision	\$0	\$0	\$0	\$0	\$0	
Locations: DODGERTOWN ELEMENTARY, GIFFORD MIDDLE, OSLO MIDDLE, SEBASTIAN RIVER SENIOR HIGH, STORM GROVE MIDDL Maintenance/Repair \$977,341 \$1,572,160 \$1,572	Locations: N	No Locations for this expenditure.						
SCHOOL, VERO BEACH SENIOR HIGH Maintenance/Repair \$977,341 \$1,572,160	nt .		\$1,990,000	\$0	\$1,600,000	\$1,200,000	\$2,500,000	\$7,290,0
Locations: Administration Building, ALTERNATIVE CENTER FOR EDUCATION, BEACHLAND ELEMENTARY, CITRUS ELEMENTARY, DISTE SERVICES, DODGERTOWN ELEMENTARY, FELLSMERE ELEMENTARY, GIFFORD MIDDLE, GLENDALE ELEMENTARY, INDIA ACADEMY, LIBERTY MAGNET, OSCEOLA MAGNET SCHOOL (NEW), OSLO MIDDLE, PELICAN ISLAND ELEMENTARY, ROSEV ELEMENTARY, SEBASTIAN ELEMENTARY, SEBASTIAN RIVER MIDDLE, SEBASTIAN RIVER SENIOR HIGH, STORM GROVE M SCHOOL, SUPPORT SERVICE COMPLEX, TRANSPORTATION DEPARTMENT, TREASURE COAST ELEMENTARY, TREASURE				DSLO MIDDLE, S	EBASTIAN RIVER	R SENIOR HIGH,	STORM GROVE	MIDDLE
SERVICES, DODGERTOWN ELEMENTARY, FELLSMERE ELEMENTARY, GIFFORD MIDDLE, GLENDALE ELEMENTARY, INDIA ACADEMY, LIBERTY MAGNET, OSCEOLA MAGNET SCHOOL (NEW), OSLO MIDDLE, PELICAN ISLAND ELEMENTARY, ROSEV ELEMENTARY, SEBASTIAN ELEMENTARY, SEBASTIAN RIVER MIDDLE, SEBASTIAN RIVER SENIOR HIGH, STORM GROVE M SCHOOL, SUPPORT SERVICE COMPLEX, TRANSPORTATION DEPARTMENT, TREASURE COAST ELEMENTARY, TREASURE	ntenance/Repa	air	\$977,341	\$1,572,160	\$1,572,160	\$1,572,160	\$1,572,160	\$7,265,9
TECHNICAL COLLEGE, VERO BEACH ELEMENTARY, VERO BEACH SENIOR HIGH, WABASSO SCHOOL Page 13 0409	S A E S	SERVICES, DODGERTOWN ELEME ACADEMY, LIBERTY MAGNET, OSC ELEMENTARY, SEBASTIAN ELEME SCHOOL, SUPPORT SERVICE CON	ENTARY, FELLSM CEOLA MAGNET INTARY, SEBAST MPLEX, TRANSPO	IERE ELEMENTA SCHOOL (NEW), IAN RIVER MIDD DRTATION DEPA	RY, GIFFORD MI OSLO MIDDLE, I LE, SEBASTIAN RTMENT, TREAS	DDLE, GLENDAL PELICAN ISLAND RIVER SENIOR H SURE COAST ELE	E ELEMENTARY, I ELEMENTARY, I IIGH, STORM GR	, INDIAN RIVE ROSEWOOD
	I			-				\$43,604,9

Annually, prior to the adoption of the District school budget, each school board must prepare a tentative district facilities work program that includes a schedule of major repair and renovation projects, necessary to maintain the educational and ancillary facilities in the District. The next two pages contain the current and projected list.



Capital Improvement Plan 2020 - 2025

CO Maintenance Expenditures		\$0 \$	306,030	\$306,030	\$306,030	\$306,030	\$1,224,120		
1.50 Mill Sub Total: \$8,6		0,675 \$9,	437,171	\$8,134,768	\$12,583,916	\$15,340,102	\$54,136,632		
Other Items		2020 - 2021 Actual Budget	2021 - 2022 Projected	2022 - 2023 Projected	2023 - 2024 Projected	2024 - 2025 Projected	Total		
Site Improvements Districtwide		\$100,000	\$0				\$750,00		
Locations OSLO MIDDLE, S	SEBASTIAN RIVE	/ER MIDDLE, SEBASTIAN RIVER SENIOR HIGH							
Paving, WW Covers & Sidewalks Distr	ictwide	\$0	\$240,000	\$255,000	\$0	\$0	\$495,00		
Locations DODGERTOWN	ELEMENTARY, (Y, OSCEOLA MAGNET SCHOOL (NEW), OSLO MIDDLE, VERO BEACH SENIOR HIGH							
Chiller Replacement		\$650,000	\$0	\$0	\$1,275,000	\$1,975,000	\$3,900,00		
	ELEMENTARY,	, SEBASTIAN EL	EMENTARY, S	TORM GROVE N		NET SCHOOL (NEW , SUPPORT SERVIO			
Furniture Fixtures & Equipment		\$25,000	\$250,000	\$300,000	\$250,000	\$300,000	\$1,125,00		
RIVER ACADEM ROSEWOOD ELI GROVE MIDDLE	Y, LIBERTY MAG EMENTARY, SEE SCHOOL, SUPP	BASTIAN ELEME PORT SERVICE	A MAGNET SCH ENTARY, SEBAS COMPLEX, TRA	IOOL (NEW), OS STIAN RIVER MI INSPORTATION	LO MIDDLE, PEL DDLE, SEBASTIA DEPARTMENT,	ENDALE ELEMENT ICAN ISLAND ELEM IN RIVER SENIOR I TREASURE COAST R HIGH, WABASSO	MENTARY, HIGH, STORM ELEMENTARY,		
Playground Equipment Replacement		\$350,000	\$350,000	\$350,000	\$350,000	\$350,000	\$1,750,00		
Locations BEACHLAND ELI ELEMENTARY, II ROSEWOOD ELI WABASSO SCHO	NDIAN RIVER AC	CADEMY, LIBER	TY MAGNET, C	SCEOLA MAGN	ET SCHOOL (NE	RE ELEMENTARY, C W), PELICAN ISLAN RO BEACH ELEME	D ELEMENTARY		
District Technology		\$440,761	\$0	\$0	\$0	\$500,000	\$940,76		
SERVICES, DOD	GERTOWN ELE	MENTARY, FEL	LSMERE ELEM A MAGNET SCH	ENTARY, GIFFO IOOL (NEW), OS STIAN RIVER MI	RD MIDDLE, GLE LO MIDDLE, PEL DDLE, SEBASTIA	CITRUS ELEMENTA NDALE ELEMENTA ICAN ISLAND ELEM IN RIVER SENIOR I	ARY, INDIAN MENTARY, HIGH, STORM		
ROSEWOOD ELI GROVE MIDDLE	SCHOOL, SUPP	PORT SERVICE	COMPLEX, TRA	INSPORTATION	DEPARTMENT, 1 D BEACH SENIOR	REASURE COAST RHIGH, WABASSO	ELEMENTARY, SCHOOL		
ROSEWOOD ELI GROVE MIDDLE	SCHOOL, SUPP ST TECHNICAL	PORT SERVICE	COMPLEX, TRA	MENTARY, VERG	D BEACH SENIOR	R HIGH, WABASSO	SCHOOL		
ROSEWOOD ELI GROVE MIDDLE TREASURE COA Building Improvements/Renovations D Locations BEACHLAND ELI	SCHOOL, SUPP ST TECHNICAL istrictwide EMENTARY, FEL VET SCHOOL (N	COLLEGE, VER \$900,000 LLSMERE ELEM EW), OSLO MID	COMPLEX, TRA O BEACH ELEN \$0 ENTARY, GIFF	MENTARY, VERO \$820,000 ORD MIDDLE, G	D BEACH SENIOF \$0 LENDALE ELEME	8 HIGH, WABASSO \$1,075,000	SCHOOL \$2,795,00 VER ACADEMY,		



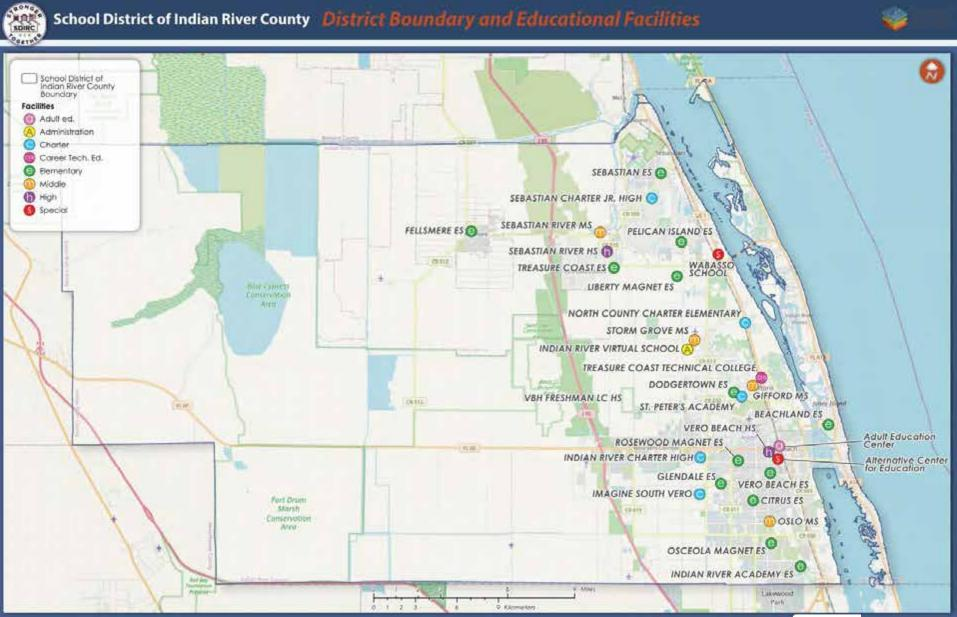
DISTRICT CAPITAL FINANCIAL PROFILE

Debt Expenditures + Capacity Summary

		•		SDIRC oject Revenues ections for Fiso	+ (Other Financing	-	urces		
REVENUES + OTHER FINANCING SOURCES	2019 - 2020	2020 - 2021	,	2021 - 2022		2022 - 2023		2023 - 2024		TOTAL
Property Taxes	\$ 28,671,128	\$ 30,123,504	\$	31,507,056	\$	32,965,488	\$	34,428,960	\$	157,696,136
PECO- Maintenance	\$ -	\$ 306,030	\$	306,030	\$	306,030	\$	306,030	\$	1,224,120
PECO- Charters	\$ 1,214,934	\$ 432,756	\$	432,756	\$	432,756	\$	432,756	\$	2,945,958
State Chare School Capital Outlay	\$ -	\$ -	\$	-	\$	-	\$	-	\$	-
CO & DS	\$ 110,013	\$ 110,013	\$	110,013	\$	110,013	\$	110,013	\$	550,065
Interest	\$ 32,158	\$ 32,158	\$	32,158	\$	32,158	\$	32,158	\$	160,790
Other	\$ 9,005	\$ 9,005	\$	9,005	\$	9,005	\$	9,005	\$	45,025
Impact Fees Estimated Revenues	\$ 1,700,000	\$ 1,300,000	\$	1,300,000	\$	1,300,000	\$	1,300,000	\$	6,900,000
Fund Balance	\$ -	\$ 700,000	\$	-	\$	6,000,000	\$	-	\$	6,700,000
Total Revenue & Other Financing Sources	\$ 31,737,238	\$ 33,013,466	\$	33,697,018	\$	41,155,450	\$	36,618,922	\$	176,222,094
Transfer to General Fund	\$ 4,555,636	\$ 3,500,000	\$	3,500,000	\$	3,500,000	\$	3,500,000	Ś	18,555,636
Transfer to Charter School Capital Outlay	\$ 1,214,934	1,880,460		1,880,460	\$	1,880,460		1,880,460		8,736,774
<u>Debt Service</u>										
Performance Contracting	\$ 891,287	\$ -	\$	-	\$	-	\$	-	\$	891,287
QSCB Debt Service	\$ 1,300,125	\$ 1,300,125	\$	1,300,125	\$	1,300,125	\$	1,300,125	\$	6,500,625
COP Debt Service (Existing COP)	\$ 10,070,590	\$ 10,063,840	\$	10,065,090	\$	10,068,090	\$	10,062,250	\$	50,329,860
Total Debt Service	\$ 12,262,002	\$ 11,363,965	\$	11,365,215	\$	11,368,215	\$	11,362,375	\$	57,721,772
NET Remaining Funding Sources Before On-Going Commitment + Projects	\$ 13,704,666	\$ 16,269,041	\$	16,951,343	\$	24,406,775	\$	19,876,087	\$	91,207,912
On-Going Commitments New Projects on 5-Year CIP	\$ 12,004,666	\$ 14,969,041	\$	15,651,343	\$	23,106,775	\$	18,576,087	\$	84,307,912
Project Commitment Restricted Funds	\$ 1,700,000	\$ 1,300,000	\$	1,300,000	\$	1,300,000	\$	1,300,000	\$	6,900,000
NET Remaining Funding Sources After On-Going Commitments + Projects	\$ -	\$ -	\$	-	\$	-	\$	-	\$	-



School District of Indian River County, FL School Profiles





School District of Indian River County, FL Live/Attend Analysis

School District of Indian River County

	Enroll	ed In																		
rades PK-5 Residence vs. rollment Location	Beachland	Citrus	Dodgertown	Fellsmere	Glendole	magine	Indian River Academy	Liberty	North County Charter	Osceola	Pelican Mand	Rosewood	Sebastian	si, Peters Academy	lreasure Coast	Vero Beach	Wabasa	Reside In	Transfer Out	Transfe Out %
Beachland	289	14	20	i ti	4	9	6	5	13	35	2	24	-4	20	•	7	1	452	163	36%
Beachland Citrus	22	526	3	2	50	204	13	6	8	158	3	110	623	9	2	36	1	1,153	627	54%
Dodgertown	84	30	299	2	91	97	2	55	62	55	20	138	8	55	15	33	2	1,048	749	71%
Felismere	1		2	553	2	3	12	31	28	۲	18	37	7	-	9		2	655	102	16%
Glendale	12	21	5	1751	322	89	4	2	7	63	3	126	2	10	2	25	2	693	371	54%
Indian River Academy	20	45	8	545	22	65	400		10	122	1	45	1	7		34	3	783	383	49%
Out of District	4	13	3	(ϕ)	7	19	16	(4)	2	11	4	1	- 4	2	2	8	10	96	~	
Pelican Island	7	1	20	4	7	1	1	133	55	2	220	2	12	5	40	4	3	514	294	57%
Sebastian	13	9	49	3	7	5	•	128	80	6	43	7	360	9	35	8	1	763	403	53%
Treasure Goast	6	~	9	30	5	21		182	101	6	43	17	13	-Y	575	8	2	1,019	444	44%
Vero Beach	30	48	14	0.52	40	59	26	1	16	78		73		13	1	453	-	852	399	47%
Enrolled	487	707	432	594	557	572	468	543	382	536	357	543	411	131	681	616	n			
Reside & Enrolled	289	526	299	553	322		400	•	140	*	220	4	360	848	575	453	х.		8,028	
Transfer In	198	181	133	41	235		68		040	*	137	~	51	2 9 02	106	163			0,020	
Transfer in %	41%	26%	31%	7%	42%		15%				38%		12%		16%	26%				

4

School District of Indian River County, FL Live/Attend Analysis

		Enrolle	d In	68.5									
	ades 6-8 Residence vs. ollment Location	Alternative Center for Edu.	Gitlord	Imagine Schoals At South Vero	Osio	Sebastian Charter Jr High	Sebastian River	St. Peter's Academy	Storm Grove	wabasso School	Reside In	Transfer Out	Transfe Out %
	Gifford	6	567	78	102	24	14	10	35	9	845	278	33%
E e	Oslo	8	27	144	787	10	1	1	45	7	1,030	243	24%
eside In	Out of District		1	8	18	1	3		2		33		8.
DC	Sebastian River	4	25	10	2	115	793		18	4	971	178	18%
	Storm Grove	4	33	71	17	115	94	3	971	6	1,314	343	26%
	Unmatched			1							1		
	Enrolled	22	653	312	926	265	905	14	1,071	26			
	Reside & Enrolled		567	•	787	*	793	800	971				
	Transfer In		86		139		112		100			4,194	
									Concerning and				



	Enrolled In				-	_		
Grades 9-12 Residence vs. Enrollment Location	Alternative Center for Edu.	Indian River Charter	Sebastian River	Vero Beach	Wabasso School	Reside In	Transfer Out	Transfei Out %
Out of District	•	18	8	22		49	•	•
Sebastian River High School	7	194	1,798	127	16	2,142	344	16%
Unmatched	-	1				1		
Vero Beach High School	26	476	119	2,786	24	3,431	645	19%
Enrolled	33	689	1,925	2,935	41			
Reside & Enrolled			1,798	2,786	5 9 2		F / 02	
Transfer In	1.		127	149	6 % 5		5,623	
in ansier in								



School District of Indian River County, FL Live/Attend Analysis



School District of Indian River County

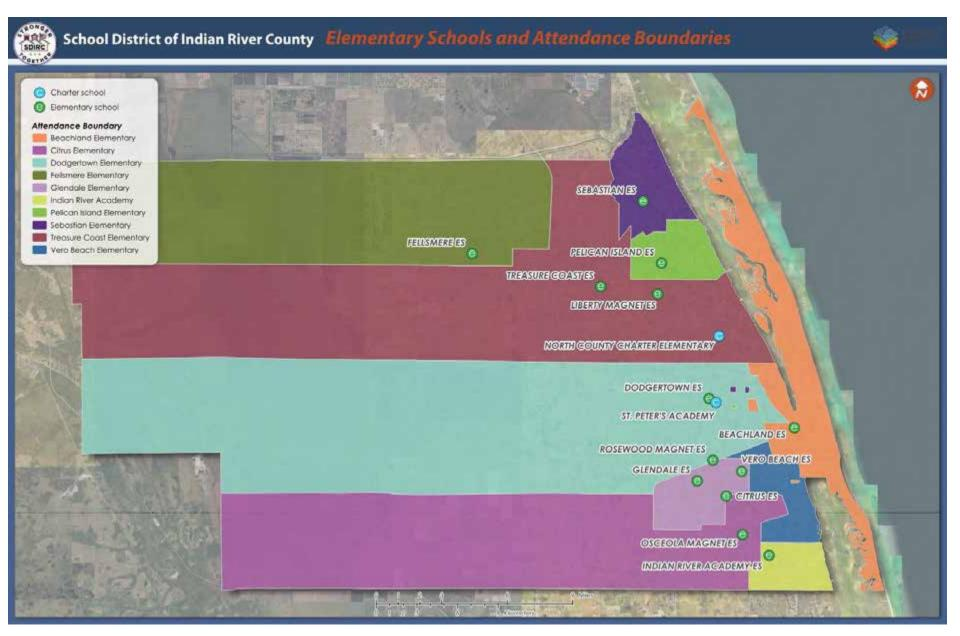
Enrollment Distance Metrics by School



1	Distances of Enrolled	Students	
School Name	Average (Miles)	Shortest (Miles)	Furthes <mark>t (</mark> Miles)
Alternative Education	5-7	0.3	19.5
Beachland Elementary	4.3	0.1	15.6
Citrus Elementary	2.4	0.1	31.0
Dodgertown Elementary	2.6	0.1	30.7
Fellsmere Elementary	1.5	0.1	.22.3
Gifford Middle School	4.0	0.1	16.7
Glendale Elementary	2.8	0.2	19.0
Imagine South Vero	5.0	0.2	20.1
Indian River Academy	2.0	0.0	17.5
Indian River Charter High	7.0	0.7	19.2
Liberty Magnet	5-5	1.0	14.0
North County Charter Elementary	7.5	0.4	18.3
Osceola Magnet	4.0	0.1	33.6
Oslo Middle School	2.3	0.0	16.7
Pelican Island Elementary	3.5	0.0	16.8
Rosewood Magnet	3.7	0.0	15.8
Sebastian Charter Jr. High	5.7	0.4	19.7
Sebastian Elementary	4.2	0.4	19.8
Sebastian Rv. High School	5.0	0.6	19.8
Sebastian Rv. Middle	4.5	0.7	16.7
St. Peter's Academy	2.8	0.1	12.8
Storm Grove Middle	6.0	0.6	13.5
Treasure Coast Elementary	3.3	0.3	15-7
Vero Beach Elementary	2.2	0.0	15-5
Vero Beach High School	3-9	0.0	30.3
Wabasso School	9.6	2.9	15.0




Elementary School Boundaries



Beachland Elementary School School Profile



KG 49 63.6% 17 22.1% 6 7.8% 5 6.5% 77 MEDID/CS/OF/SChool Grade Success 92% 80% M 1 54 65.1% 15 18.1% 11 13.3% 3 3.6% 83 Component 17.18 18-19 Change Success 92% 76% 9 2 41 50.6% 24 29.6% 10 12.3% 6 7.4% 81 Achievement 55 72 M Climate 93% NA 8 3 49 60.5% 11 13.6% 14 17.3% 7 8.6% 81 LA LG All 47 74 M 8 4 56 71.8% 10 12.8% 2 2.6% 78 31 68 M 18-19 Student Attendance Stiff means with an anal state transmitting at the transmitting at th	INR	OLLME	INT								ACA	DEMIC PERF	ORMA	NCE		SCHOO	DL CUL	TURE	
GD Ct S Ct S Ct S Ct S Ct S Ct Ct A A Subject Parent Student		00	tober 2018	(Survey	2) Student	Enrollm	ent by Grad	le and E	thnicity			Scho	ol Grade	7		1	8-19 Clim	ate Survey	8
K6 49 63.6% 17 22.1% 6 7.8% 5 6.5% 77 Meanures of School Grude Success 92% 80% M 1 54 65.1% 15 18.1% 11 13.3% 3 3.6% 83 2 41 50.6% 24 29.6% 10 12.3% 6 7.4% 81 3 49 60.5% 11 13.6% 14 17.3% 7 8.6% 81 4 56 71.8% 10 12.8% 2 2.6% 78 16 16 16 0 2.3% NA 8 5 41 56.2% 14 19.2% 4 5.5% 73 Math 16 10 2.7% MA 8 Achievement 62 73 4 19.2% 4 5.5% 73 Math 16 18.19 18.19 10 18.19 10 10 12.8% 10 12.8% 10 12.8% 10 12.8% 10 12.8% 10<	-	White,	Non-Hisp.	Black, P	Non-Hisp.	His	panic	0	ther	Total	201	-2018 2018	-2019	Ch	ange	N. An	swering A	lways and O	ften
1 54 65.1% 15 18.1% 11 13.3% 3 3.6% 83 2 41 50.6% 24 29.6% 10 12.3% 6 7.4% 81 3 49 60.5% 11 13.6% 14 17.3% 7 8.6% 81 4 56 71.8% 10 12.8% 2 2.6% 78 5 41 56.2% 14 19.2% 4 5.5% 73 Math 16 fow 25% 31 68 % NA 8 Achievement 62 73 Math 16 fow 25% 34 58 % NA 8 Achievement 59 71 Math 16 fow 25% 34 58 % NA 805 90.5% 14 19.2% 4 5.5% 73 Math 16 fow 25% 34 58 % NA 805 90.5% 18.19 50 18.19 50 50.5% 73 Math 16 fow 25% 34 58 % 16.19 20%	GD	a	*	a	*	Ct	*	α	*	Ct	12000	c	A		Ť.	Subject	Parent	Student	Staff
2 41 50.6% 24 29.6% 10 12.3% 6 7.4% 81 3 49 60.5% 11 13.6% 14 17.3% 7 8.6% 81 4 56 71.8% 10 12.8% 2 2.6% 78 31 68 41 13.6% 14 19.2% 4 5.5% 73 14 56 71.8% 10 12.8% 2 2.6% 78 31 68 40 5 41 56.2% 14 19.2% 4 5.5% 73 Math 16 Low 25% 31 68 40 Achievement 62 73 40 40 81 40 40 81 40 40 81 40 40 81 40 40 81 40 40 81 40 40 81 40 40 81 40 40 81 40 40 81 40 40 81 40 40 81 40 40 81 40	KG	49	63.6%	17	22.1%	6	7.8%	5	6.5%	77	-1	Measuresio	f School	Grade		Success	92%	80%	NA
3 49 60.5% 11 13.6% 14 17.3% 7 8.6% 81 4 56 71.8% 10 12.8% 2 2.6% 78 5 41 56.2% 14 19.2% 4 5.5% 73 It A 19.2% 14 19.2% 4 5.5% 73 It A 14 19.2% 4 5.5% 73 It A 10 colspan="5">It A 19.2% ADA 400.% 400.% Other 2018 English Language Learners Count Percent 10.19	1	54	65.1%	15	18.1%	- 11	13.3%	3	3.6%	83	Comp	ment	17-18	18-19	Change	Safery	92%	76%	96%
4 56 71.8% 10 12.8% 2 2.6% 78 5 41 56.2% 14 19.2% 14 19.2% 4 5.5% 73 Achievement 62 73	2	41	50.6%	24	29.6%	10	12.3%	6	7.4%	81		Achievement	55	72		Climate	93%	NA	83%
5 41 55.2% 14 19.2% 14 19.2% 4 5.5% 73 Math Achievement 62 73 Achievement 62 <	3	49	60.5%	11	13.6%	14	17.3%	7	8.6%	81	ELA	LG All	47	74	*	2		COAP C	
3 41 30.2% 14 19.2% 4 5.5% 73 Achievement 62 73 Achievement Achievement 62 73 Achievement 62 73 Achievement 62 63 Achievement 62 63 Achievement	4	56	71.8%	10	12.8%	10	12.8%	2	2.6%	78		LG Low 25%	31	68	*	18-1	19 Studer	t Attenda	nce
Information 18-19 Least Restrictive Environment Math 16 All 49 81 Math 40A 40B 40A 40B <	5	41	56.2%	14	19.2%	14	19.2%	4	5.5%	73		Achievement	62	73					
Number with Exceptionality 92.21% Science Achievement 59 71 71 inceptional Students S9 Oct 2018 English Language Learners * dots	ctob	per 2018	Exceptiona	Studen	t Program	18-1	Least Rest	rictive	1		Math	LG All							-161
Exceptionality Dot 2018 English Language Learners inted (* = <10)	12.00	States and the			STOREON I		Environmen	1				LG Low 25%	34	58	*	S of Stud	11%	29%	60%
State State <th< th=""><th>ogra</th><th>m</th><th></th><th></th><th></th><th></th><th>92.21%</th><th></th><th>]</th><th></th><th>Scienc</th><th>e Achievement</th><th>59</th><th>71</th><th>Ŷ</th><th></th><th>295</th><th>60%</th><th></th></th<>	ogra	m					92.21%]		Scienc	e Achievement	59	71	Ŷ		295	60%	
117 29 6.1% Instructional Staff Students 94.6% 94.6%	scep	tional Stu	dents	0	59	0	ct 2018 Eng	lish Lanj	guage Lear	mens							<90% 90.	PEN. * 195N	_
94.6% 94.6%	ifted	{* = <10)		3	58		Count		Perce	nt	•					18-19	Average	Dally Atten	dance
	otal				117		29		6.1%	6						Instructio	onal Staff	Stud	ents .
				-												.94	479	-	





Beachland Elementary School School Profile



PROGRAMS	ELECTIVES
Beachland Elementary is a School of Enrichment: Students in kindergarten through fifth grade have extended opportunities excel in all areas of the curriculum, especially in Science, Technology, Engineering, Art, and Math (STEAM). Students who qualify for gifted education services and attend Beachland may participate in the pilot program with full-time enrichment classes. This program is currently for first and second grades. All students attending BES will develop their skills in STEAM through robotics, arts, engineering, PLTW, and other hands-on learning experiences.	PE
Project Lead the Way (PLTW) School: Program that helps students develop the knowledge and critical skills that they need to be successful in the global economy.	Art
STEAM School of Excellence	Music
Sanford Harmony – Social Emotional Learning	Media
Coding and Robotics through Gifted courses (1-5) and Media (K-5)	
After school Moonshot Academy (2nd and 3rd Grade)	
After school Extended Learning Opportunity (3rd, 4th, and 5th Grade)	

CLUBS	SPORTS	AWARDS
Green Team	Track - Boys/Girls	Teacher of the Year District Finalist (19-20)
Student Council	Basketball - Boys/Girls	Employee of the Year District Finalist (19-20)
Chess Club	Girls on the Run - Girls	Best of Schools Float in Vero Beach's Annual Holiday Parade (19-20)
Shark Singers	SNAG Golf - Boys/Girls	Regional Science Olympiad - Overall 5th Place (18-19)
Running Club		Book Battle 1st Place (18-19)
Art Club		Tropicana Speech First Place 4th Grade (18-19)
Book Club/Writer's Workshop		Tropicana Speech First Place 5th Grade (18-19)
Safety Patrols		PBIS Silver Model School (18-19)
Book Battle		Science Fair K-3 Best of Show (17-18, 18-19)
Science Olympiad		Science Fair 4-6 Best of Show (18-19)
Reading Mentors (VBHS students)		iReady Most Gains in Reading in SDIRC (18-19)
STAR Mentors (VBHS students)		iReady Most Gains in Math in SDIRC (18-19)
		First Place License Plate Tag Art (18-19)
		Second Place License Plate Tag Art (18-19)
		School Grade "A" (18-19)
		Five Star School Award (17-18, 18-19)
		Golden School Award (17-18)
		Nominee for the Environmental Award for Keeping Indian River Beautiful (19-20)



Citrus Elementary School School Profile



ENR	OLLM	ENT								ACA	DEMIC PERF	ORM/	ANCE		SCHOO	DL CUL	TURE	
2	, Oc	tober 2018	Survey	(2) Student	Enrollm	ent by Grad	e and E	thnicity		3	Scho	ol Grade	8		1	8-19 Clim	ate Survey	10
	White,	Non-Hisp.	Black,	Non-Hisp.	His	panic	0	ther	Total	201	7-2018 2018	8-2019	Ch	ange	% Answering Always			ften
GD	CT	*	Ct	S	α	- %	Ct	*	a		c	8		Ŷ	Subject	Parent	Student	Staff
KG	50	49.0%	21	20.6%	25	24.5%	6	5.9%	102		Measures o	M School	Grade		Success	97%	92%	NA
1	52	42.3%	28	22.8%	34	27.6%	9	7.3%	123	Comp	onent	17-18	18-19	Change	Safety	96%	77%	93%
2	51	49.0%	20	19.2%	28	26.9%	5	4.8%	104		Achievement	48	52	•	Climate	95%	NA	85%
3	57	43.2%	29	22.0%	38	28.8%	8	6.1%	132	ELA	LG All	52	60	*	Second Second	1.0.07	004.2	
4	59	51.3%	21	18.3%	30	26.1%	5	4.3%	115		LG Low 25%	51	62		18-	19 Studer	nt Attenda	160
5	59	47.2%	21	16.8%	39	31.2%	6	4.8%	125		Achievement	52	58			Contraction of the local division of the	an aide bartow htt	
Octob	ver 2018	Exceptiona	Studen	t Program	18-1	Least Rest	rictive	1		Math	LG All	56	64	T	ADA	<90%	90 95%	+95%
	escores	Informati	ion	0.05555.00	1.000	Environmer	4				LG Low 25%	40	59	*	% of fourt	11%	81%	58%
rogra	100		0040505	ber with stionality		67.15%		1		Scienc	e Achievment	37	49	1		NIN.	584	
Except	tional Str	udents		131	0	ct 2018 Eng	lish Lang	wage Lear	ners							-90% * 90-	PER * PERM	_
lifted	(* = <10	1		•		Count		Percer	nt .						18-19	Average I	Daily Atten	dance
Total	1			131		81		11.69	6						Instruction	onal Staff	Stude	ents
			-				- 20								0.0	8%	94	





Citrus Elementary School School Profile



PROGRAMS	ELECTIVES
5 ESE self contained units, with 4 focused on students with autism	PE
1 facillity dog on campus, working to help students with autism	Music
Very Special Arts Program (for students with exceptionalities)	Media
Day of Caring and Rotary Club creating the rain garden	Art
The Learning Alliance Interventionist for primary reading support	Science (w/Robotics)
Moonshot Afterschool Academy for Grade 3 students	
Superstar Afterschool Camp for Grades k-2, 4-5 students	
PBIS: Positive Behavior Support School	
Departmentalized in Grades 1, 3-5	

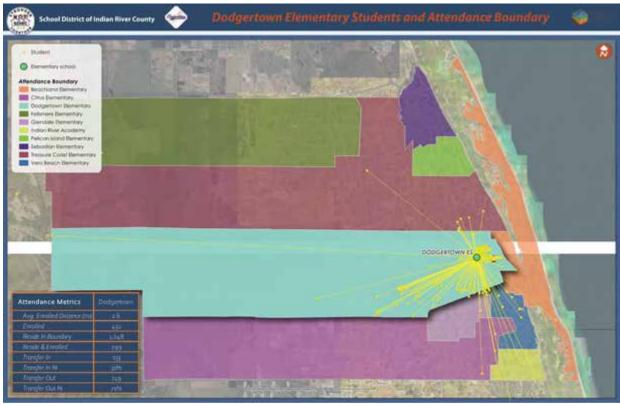
CLUBS	SPORTS	AWARDS
Audobon Advocates-Grade 5	Project Unify - Boys	Five Star Award (17-18, 18-19)
Stinger Singers-Grade 5	Basketball - Boys/Girls	PBIS Model School (18-19)
Garden Club-Grade 4	Track - Boys/Girls	Math Bee Champions (18-19)
Rotary Mentoring Club-Grade 5	Snag Golf - Boys/Girls	Ed. Foundation Grant Recipients (17-18, 18-19)
Book Battle-Grade 4-5	Girls on the Run - Girls	B school (18-19)
ASD Inclusion Group		District Teacher of the Year Finalist (17-18, 18-19)
Reading Mentor Club (VBHS students work wi		District Employee of the Year Finalist (19-20)
Citrus Mentors (45 staff members each chose		CASA Basketball Girls Champions (2018)
Safety Patrols-Grade 5		Project Unify State Champions (2018, 2019)
Student Council		White Glove Custodian Award for Cleanliness (2018-2019)
Kids Tag Art Program Participants		Tuttle Law Holiday Art Card Contest Winners (for students with exceptionalities) 2019



Dodgertown Elementary School School Profile



ENR	OLLM	ENT								ACA	DEMIC PER	FORMA	NCE		SCHOO	HOOL CULTURE		
	00	tober 2018	(Survey	2) Student	Enrollm	ent by Grad	le and E	thnicity			Sch	ool Grade			18-19 Climate Surve			5
-	White,	Non-Hisp.	Black,	Non-Hisp.	His	panic	0	ther	Total	201	7-2018 201	8-2019	Ch.	ange	SA	iswering A	Wways and O	ften
GD	T)	*	Ct	*	Ct.	*	n	56	α		C	C	1 N 1		Subject	Parent	Student	Staff
KG	12	17.6%	38	55.9%	12	17.6%	6	8.8%	68	£	Measures	of School	Grade		Success	89%	86%	NA
1	15	21.7%	36	52.2%	11	15.9%	7	10.1%	69	Comp	onent	17-18	18-19	Change	Safety	89%	70%	82%
2	10	20.8%	24	50.0%	9	18.8%	5	10.4%	48		Achievement	32	29	4	Climate	90%	NA	73%
3	16	21.6%	44	59.5%	12	16.2%	2	2.7%	74	ELA	LG All	.48	56	•				
4	9	17.6%	25	49.0%	15	29.4%	2	3.9%	51		LG Low 25%	61	65	Ŷ	18-	19 Studer	nt Attendar	nce
5	7	14.0%	21	42.0%	19	38.0%	3	6.0%	50		Achievement	47	40	4			A start littless with	
Octob	er 2018	Exceptiona	Studen	t Program	18-1	Least Rest	rictive			Math	LG AII	54	61	Ŧ	ADA	190%	80-95%	HESN
1000	2 million	Informati	on	11100 C	-	Environmer	at .				LG Low 25%	59	58	+	5 of Stud	22%	27%	52%
Progra	m		1000000000	ber with tionality	_	75.73%]		Scienc	e Achievement	33	26	4		27%	52%	
Except	tional Stu	dents		85	0	ct 2018 Eng	lish Lany	cuage Lear	ners							190% 901	95% * 185%	
Gifted	(* = <10)	1		0		Count	1	Percer	18						18-19	Average I	Daily Atten	dance
Total		-		85		56		13.9%	6						Instruction	ional Staff	Stud	ents
-			98 - E		5		- 32			20					94	5%	91.	7%





Dodgertown Elementary School School Profile



PROGRAMS	ELECTIVES
Dodgertown Elementary is one of 10 schools in the State of Florida that received a grant to become a Community School. A Community school is both a place and a set of partnerships between the school and other community resources. Its integrated focus on academics, health and social services, youth and community development and community engagement leads to improved student learning, stronger families and healthier communities. DES offer a personalized curriculum that emphasizes real-world learning and community problem-solving.	Music
Gifted Resource Program Services	PE
SmartLab	Art
Strong volunteer program through The Learning Alliance, First Presbyterian, Community Church, and Big Brothers Big Sisters	Media
Kids at Hope School	
PBIS School	1
Superintendent's Art Expo	
Musical Concert Choir	
Kindergarten Readiness Collaborative, Monthly Parent Training Sessions	
families to own.	
Title I School	
Day of Caring Volunteers	
Literacy and Math Fluency Bees	
Parent IMPACT Academies	
TLA Sponsored K-2 Interventionist	
Headstart Program (3 year olds)	0
Pre-Kindergarten Program	
Extended Day Care (before/after school)	
Safety Patrol	
School Advisory Committee	

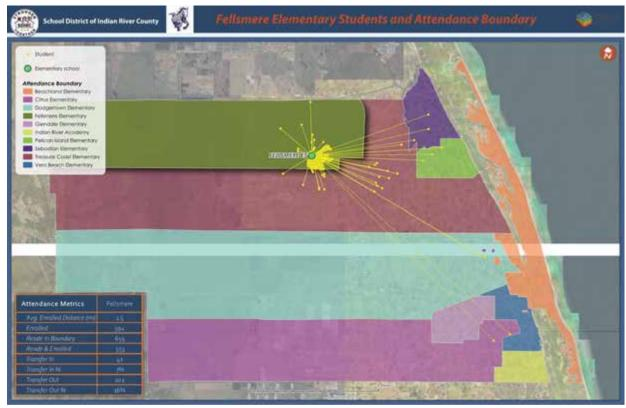
CLUBS	SPORTS	AWARDS
Ballet for grade 1, 3, 4 (by Ballet Vero Beach)	Girls on the Run - Girls	Five Star Award (17-18, 18-19)
Nutcracker Ballet for participating 4th graders	All County Track - Boys/Girls	Golden School Award (17-18)
Concert & Honors Choir	Snag Golf - Boys/Girls	PBIS Silver School Award (18-19)
		PBIS Bronze School Award (17-18)
	/	Florida School Recognition Award (17-18)



Fellsmere Elementary School School Profile



ENR	OLLME	ENT				10 0				ACA	DEMIC PERF	ORMA	NCE		SCHOO	DL CUL	TURE		
	Ot	tober 2018	Survey	2) Student	Enrollm	ent by Grad	le and E	thnicity			Scho	ol Grade	69		1 14	8-19 Clim	ate Survey	n.	
GD KG 1 2 3 4 5	White,	Non-Hisp.	Black, f	Non-Hisp.	Hispanic		Other		Total	201	7-2018 2018	-2019	Ch	ange	% Answering Always and Often				
GD	Ct	N	CI	*	Ct	N	Ct	*	Ct		c	c		ð	Subject	Parent	Student	Staff	
KG	7	8.4%	1	1.2%	75	90.4%	0	0.0%	83		Measures e	f School	Grade		Success	95%	94%	NA	
1	6	7.0%	2	2.3%	77	89.5%	1	1.2%	86	Comp	onent	17-18	18-19	Change	Safety	98%	83%	87%	
2	9	8.0%	2	1.8%	100	89.3%	1	0.9%	112		Achievement	41	41	->	Climate	95%	NA	62%	
3	9	10.0%	4	4.4%	77	85.6%	0	0.0%	90	ELA	LG All	42	45	•	26	.		199.00	
4	7	7.6%	2	2.2%	82	89.1%	1	1.1%	92		LG Low 25%	47	50	*	18-	19 Studer	vt Attenda	nce	
5	6	6.3%	3	3.2%	86	90.5%	0	0.0%	-95		Achievement	57	57	-			ari AlbA tashina W	-	
Octob	er 2018	Exceptiona	Studen	t Program	18-19	Least Rest	rictive			Math	LG All	71	67		ADA	=50%	90-95%		
200	and the second	Informati	on	CONSTRAINCY	C	Environmen	nt				LG Low 25%	63	53		Not Sout	5%	25%	70%	
rogra	arm.		1000	er with tionality		86.27%]		Scienc	e Achievement	49	37	4			12%		
xcept	tional Stu	dents	1	109	0	ct 2018 Eng	lish Lang	uage Lear	nen							-1878 90-	4004 ° 1035		
lifted	(* = <10)				Count		Perce	nt						18-19	Average	Daily Atten	dance	
otal		·	1	109		243		40.65	6						Instruction	onal Staff	Stud	ents	
			1				- 62			5 C					94	6%	95,	en.	





Fellsmere Elementary School School Profile



PROGRAMS	ELECTIVES
Fellsmere Elementary School is a dual language school where students learn a second language through immersion strategies.	Music
Title 1 Program School	PE
SuperStar Camp - Extended Learning Opportunity	Art
National School Lunch And Breakfast Program - Provision 2(All free)	Media
Accelerated Reading Program	Lab Math (GD 3-5)
Learning Alliance - K-2 Uteracy Coach	Charles and the state
VPK Program - 2 units	
3rd Grade Interventionist Teacher (3GI)	
Science Fair	
English as a Second Language Program (ESOL)	
Extended Day Program	
STREAM Program - Robotics through Media	
Cadets and Kids Program for 3rd Grade Classrooms	
Drums Alive Program	
Vero Beach Ballet Program/Partnership	
Big Brothers and Big Sisters	
Feliamere Police Outreach	
Daily Community Outreach	
PBIS Behavior Program	
Child Safety Matters Program	
Partnership - St. Edwards School	
Partnership - Frog Leg Festival	
Partnership - St. Augustine Church	
Partnership - Fellsmere Exchange Club	
Partnership - Dale Sorensen Real Estate, Inc.	
Partnership - General Federation of Women's Clubs of Melbourne	

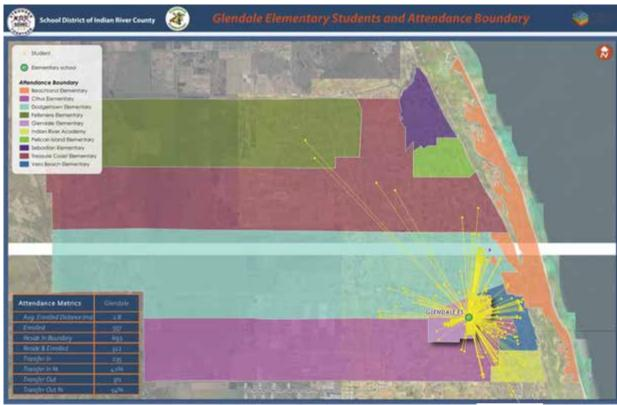
CLUBS	SPORTS	AWARDS
Ukulele Club	Elementary Track Team - Boys/Girls	Five Star School Award (17-18, 18-19)
Chorus Club		Golden School Award (17-18, 18-19)
Student Council		Math Bee - 2nd Place (18-19)
Safety Patrols		District Finalist Teacher of the Year (19-20)
Multi-Culture Club		District Employee of the Year (18-19)
Track Team		District Employee of the Year 2018 - Jillian Brothers (2018)
		Red Kettle Award - Most Collected (2017, 2018)
		Food Service Thanksgiving Lunch Student Participation (19-20)
		Tag Art Award - 3 students - 5th grade (18-19)
		Name Turtle Tag Art - Contest Winner (18-19)
		Healthier US School Challenge - Bonze Level (17-18)
		3rd Grade - 3rd Place Fast Math (18-19)
		4th Grade - 3rd Place Fast Math (18-19)
		Sth Grade - 2nd Place Fast Math (18-19) 483-



Glendale Elementary School School Profile



ENR	OLLM	ENT								ACA	DEMIC PERI	FORMA	ANCE		SCHOO	DL CUL	TURE	
	0	ctober 2018	Survey	2) Student	Enrollm	ent by Grad	le and E	thnicity			Scho	ol Grade			1	8-19 Clim	ate Survey	s :
	White,	Non-Hisp.	Black, I	Non-Hisp.	His	panic	0	ther	Total	201	2017-2018 2011		Change		M Answering Always and Often			
GD	Ct	*	Ct	*	α	%	α		α		C	8		Ŷ	Subject	Parent	Student	Staff
KG	51	60.0%	12	14.1%	13	15.3%	9	10.6%	85		Measures	of School	Grade		Success	92%	86%	NA
1	49	60.5%	19	23.5%	12	14.8%	1	1.2%	81	Comp	onent	17-18	18-19	Change	Safety	95%	89%	86%
2	57	\$4.3%	24	22.9%	19	18.1%	5	4.8%	105	11.145115	Achievement	52	66	*	Climate	96%	NA	83%
1	61	59.2%	16	15.5%	19	18.4%	7	6.8%	103	ELA	LG All	54	61	*				
4	50	53.2%	24	25.5%	12	12.8%	8	8.5%	94		LG Low 25%	46	51	Ŷ	18-	19 Stude	nt Attenda	nce
5	65	60.7%	16	15.0%	23	21.5%	3	2.8%	107		Achievement	57	63	-	1 2		and store Will.	-
Octob	per 2018	Exceptional	1 Studen	t Program	18-19 Least Restrictive					Math	LG AII	54	59	T	ADA	+90%	10-955	195N
84. C		Informati	on	10002-00		Environmer	Margaret -				LG Low 25%	41	49	*	N of Stud	13%	31%	55%
Progra	am .			ber with tionality		87.12%]		Scienc	e Achievement	51	52	Ŷ		нк	50%	
Except	eptional Students 115		115	0	ct 2018 Eng	lish Lany	cuage Lear	nera							-90% NO	9896 * 19896		
Gifted	Sifted (* = <10) 10		10	Count Percent		21						18-19	Average	Daily Atten	dance			
Total	12		125		36		6.1%	8 —						Instructi	onal Staff	Stud	enta	
			2				- 32			18					94	9%	93.	5%





Glendale Elementary School School Profile



PROGRAMS	ELECTIVES
STEAM School Lift Off! Glendale will be soaring to new heights as we begin the journey to becoming a STEAM School site!	Music
Glendale Elementary is a Center for Innovation - 21st Centruy Media center connecting Science, Technology and Robotics.	PE
Star Mentor Program-High School Student led mentoring program focusing on helping the rest!	Art
Tropicana Speech Program-Speech Contest for grade 4 and 5 to help develop the art of public speaking.	Center for Innovation (Media)
Book Battle Team-Glendale students compete with other schools annually around the Sunshine State Reader Book List.	Gator Time Grades 4/5
Gator Express-Bi-Annual school based volunteer trip to deliver books and support to our district.	Computer Lab Grade 3
Thinking Maps-Glendale uses Thinking Maps to help support writing and reading comprehension.	
3GI-Third Grade Interventionist focused on helping 3rd grade students soar!	

CLUBS	SPORTS	AWARDS
Art Club Spring Semester Grades 4&5	Elementary Track Team - Boys/Girls	Five Star Award (17-18, 18-19, 19-20)
Chorus Grades 4th and 5th	Casa Basketball Team - Boys/Girls	March of Dimes Top Fundraising Team (16-17, 17-18, 18-19,)
Drum Chore Grade 5	SNAG Golf - Boys/Girls	PBIS Silver School Award (18-19)
Audobon Club Grade 5		District Teacher of the Year (17-18)
Student Council Grade 5		Distrcit Teacher of the Year Top Five Finalist (18-19)
Book Battle Team		Education Foundation High Impact grant Winner (18-19)
		Food and Nutrition Thanksgiving Winner (19-20)

Indian River Academy School School Profile



ENR	OLLM	ENT								ACA	DEMIC PER	FORM	ANCE		SCHO	DL CUL	TURE		
	October 2018 (Survey 2) Student Enrollment by Grade and Ethnicity									School Grade					18-19 Climate Surveys				
17.00	White,	Non-Hisp.	Black,	Non-Hisp.	His	panic	0	ther	Total	201	2017-2018 2018		3-2019 Ch.		M Answering Always and			Often	
GD	a	*	Ct	*	a	*	10	*	Ct		c	c		3	Subject	Parent	Student	Staff	
KG	33	48.5%	13	19.1%	17	25.0%	5	7.4%	68		Measures	of School	Grade		Success	94%	85%	NA	
1	25	36.2%	18	26.1%	16	23.2%	10	14.5%	69	Comp	onent	17-18	18-19	Change	Safety	96%	75%	79%	
2	30	50.0%	15	25.0%	10	16.7%	5	8.3%	60		Achievement	49	54	*	Climate	96%	NA.	68%	
3	24	31.2%	26	33.8%	20	26.0%	7	9.1%	77	ELA	LG All	44	53	Ŷ					
4	30	41.7%	12	16.7%	23	31.9%	7	9.7%	72		LG Low 25%	40	31		18-	19 Studer	vt Attenda	nce	
5	22	31.0%	25	35.2%	20	28.2%	4	5.6%	71		Achievement	55	53	4	To all physicals and all ADA hadron 2010, between SC-50,0 and shows 2010,				
Octob	er 2018	Exceptiona	l Studen	t Program	n 18-19 Least Restrictive						LG All	58	53		ADA	+50%	90-95N	155	
		Informati	lon	2.772		Environmen	it.	4			LG Low 25%	46	35	+	ts of Stud	23%	30%	47%	
Progra	m		1.000	ber with tionality	_	86.54%]		Science	e Achievement	53	47	4		303	476		
Except	eptional Students 60		60	0	ct 2018 Eng	lish Lang	wage Lean	ners							1905 83	sin * sen			
Gifted	ted (* = <10) *		*	Count Percent			nt .						18-19	Average	Daily Atten	dance			
Total	60		60	36 8.3%								Instructi	onal Staff	Stud	enta				
-															1 6	416	92	631	





Indian River Academy School School Profile



PROGRAMS	ELECTIVES
Indian River Academy is a Conscious Discipline School Emphasizing Creative Exploration	PE
Outdoor Exploration-We utilize our outdoor spaces for "learning labs" integrating technology, partnering with local environmental agencies and providing our staff with professional development in integration of standards with real life experiences. We are connected with our environment through projects that link our science, language arts, math and social studies standards with our community resources! Audubon Society provides a yearly grant so that our fifth graders can participate in exploration with environmental scientists! Our Impact Garden, created by our Parent Teacher Organization, yields fresh vegetables and fruits so that our students can learn how rewarding gardening can be!	Music
Cultural Arts-Our Art, Music, Media Specialist and PE Team create "beautiful spaces" around campus with scholars' unique art work, multi-media products and performances (watch them using the QR code) as well as Robotics. Our talented students' work is displayed and highlighted all over our community! Our partnership with the Vero Beach Museum of Art (VBMA) and The Learning Alliance have afforded literacy-rich	
opportunities for our scholars in the Cultural Arts. Conscious Discipline - We practice seven skills to support our School Family: Composure, Assertiveness, Encouragement, Choices, Empathy, Positive Intent & Consequence. These skills, when utilized consciously, yields critical core values and life skills which include kindness, goal achievement, cooperation, problem solving and unity! We are visited by educators, local agencies and philanthropists from around the world as	Media
models for social emotional learning being a priority in our school! Community Partners are a HUGE asset for our school! Indian River Club, our neighborhood partner, provides mentors, greeters, First Tee & Summer Golf, classroom helpers, Yearbook Club and campus beautification; among other supports to our school. Big Brothers/Big Sisters Reads	Art
provides volunteers to work one on one with students on their early literacy skills in grades K through second. Youth Guidance provides after school programs for our students right here at our campus!	STEAM Lab (GR KG -1)

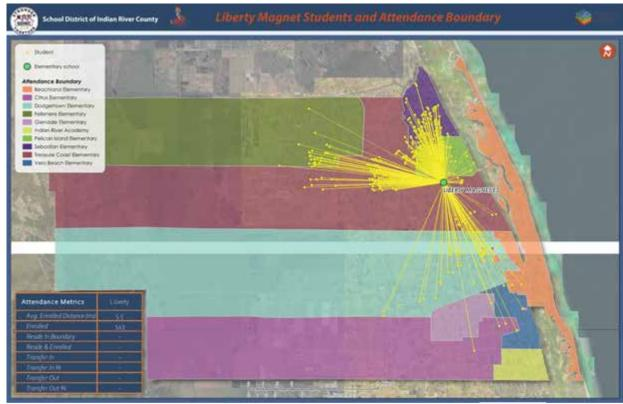
CLUBS	SPORTS	AWARDS
Audubon Club	Girls on the Run - Girls	5-Star School Award (17-18, 18-19)
STEAM Club	First Tee Golf - Boys/Girls	White Glove Award (Fall 2019)
Percussion Ensemble	IRC Golf Scholarships - Boys/Girls	Perfect Audit-Book keeping (2011-2019)
Science Club	Lacrosse - Boys/Girls	PBIS Silver School Award (18-19)
Chorus		Gold Star Award (18-19)
Yearbook		
Safety Patrol		
Flag Detail		
IMPACT Gardening		



Liberty Magnet School School Profile



ENR	OLLM	ENT								ACADEMIC PERFORMANCE					SCHO	OL CUL	TURE		
	October 2018 (Survey 2) Student Enrollment by Grade and Ethnicity									School Grade					18-19 Climate Surveys				
	White,	Non-Hisp.	Black, Non-Hisp.		Hispanic		Ot	her	Total	201	7-2018 201	8-2019	Change		% Answering Always and Often			men	
GD	Ct	*	Ct	*	α		Ct	- %	α		A	A	21 1	ð -	Subject	Parent	Student	Staff	
KG	59	63.4%	8	8.6%	19	20.4%	7	7.5%	93		Measures	of School	Grade		Success	96%	88%	NA	
1	64	70.3%	15	16.5%	11	12.1%	1	2.1%	91	Comp	onent	17-18	18-19	Change	Safety	97%	83%	100%	
2	59	64.8%	12	13.2%	17	18.7%	3	3.3%	91		Achievement	75	78	*	Climate	96%	NA	100%	
3	61	67.0%	13	14.3%	8	8.8%	9	9.9%	91	ELA	LG All	61	65	*	1				
4	53	61.6%	12	14.0%	17	19.8%	4	4.7%	86		LG Low 25%	48	42		18-	19 Studer	nt Attenda	nce	
5	57	63.3%	11	12.2%	16	17.8%	6	6.7%	90		Achievement	79	80	-			a st ACH Soline W	e.'	
Octob	er 2018	Exceptiona	l Studen	t Program	ogram 18-19 Least Restrictive						LG All	72	70		ADA .	×90%	10.05N	295%	
		Informati	ion 📃	122		Environmen	1				LG Low 25% 63 40				Not Sheet	8%	25%	6.7%	
rogra	um	and the strength	100 C C C C C C C C C C C C C C C C C C	ber with tionality		76.85%		1		Scienc	e Achievement	69	69	*		-	ani.		
хсер	ceptional Students 73		Oct 2018 English Language Learners										-90% 90	95% * 195%					
Ifted	ifted (* = <10) 43 Count		Percent								18-19	Average	Daily Atten	dance					
lotal	al 116 20					3.7%							Instructi	onal Staff	Stud	ents			
															63	.3%	95	200	





Liberty Magnet School School Profile



PROGRAMS	ELECTIVES
International Baccalaureate Primary Years Program (PYP): The PYP is for elementary student that nurtures and develops young students as	
caring, active participants in a lifelong journey of learning. Through its inquiry-led, transdisciplinary framework, the PYP challenges students to	
think for themselves and take responsibility for their learning as they explore local and global issues and opportunities in real-life contexts.	Inquiry (Media)
Spanish Language class is offered to all students in grades KG - 5.	Music
Winners Walk Tall Character Building Program (KG-4)	PE
Life Skills (Grade 5)	Art
Learning Alliance Interventionist (KG-2)	Spanish
SDIRC Cluster Site for Students with Autism Spectrum Disorder	

CLUBS	SPORTS	AWARDS
Eagle Sound	Volleyball - Boys/Girls	"A" School (15-16, 16-17, 17-18, 18-19)
Eagle Ensemble	Casa Basketball Team - Boys/Girls	Five Star School Award (17-18, 18-19)
Millionaire Readers Club	Track & Field - Boys/Girls	Golden School Award (18-19)
Art Club	Liberty Twirlers	PBIS Model School Silver Award (18-19)
Spanish Club	Snag Golf - Boys/Girls	SNAG Gold Tournament-1st Place (2019)
Yearbook Club		Healthier US Chalenge School (18-19)
IB K.I.D.S Club		National PTA School of Excellence 18-19
Volleyball Club		Florida PTA Awards (18-19)
Basketball Club		Grandparent Gold Award
Track Club		Spotlight on Men Award
Book Club		100% Faculty Membership Award
Twirlers		Celebrate 100% Membership Award
Safety Patrols		Kids at Heart (formerly Jumprope for Heart) raised over \$10,000 (2013-2019)
WEGL AM News		Kid's Tag Art 1st and 2nd Place Winners (18-19)
SSYRA Battle of the Books Club		
Young Author's Journalism Club		
Jogging Club		
Riverside Theater Performance Group		489

Osceola Magnet School School Profile



ENR	OLLME	ENT				18730				ACA	DEMIC PER	FORMA	ANCE		SCHO	DL CUL	TURE	
	00	tober 2018	Survey	2) Student (Enrollm	ent by Grad	e and Et	hnicity			Scho	ol Grade			<u> </u>	8-19 Clim	ate Survey	1 0
White, Non-His		Non-Hisp.	Black, I	Non-Hisp.	His	Hispanic		her	Total	201	7-2018 201	8-2019	Change		S Answering Always and Often			ften
GD	Ct	*	Ct	*	α		Ct	×.	Ct	1000	A	A	100		Subject	Parent	Student	Staff
KG	KG 53 58.9% 17 1		18.9%	12	13.3%	8	8.9%	90		Measures	of School	Grade	2	Success	98%	90%	NA	
1	48	53.3%	14	15.6%	19	21.1%	9	10.0%	90	Comp	onent	17-18	18-19	Change	Safety	97%	91%	71%
2	56	62.2%	13	14.4%	16	17.8%	5	5.6%	90		Achievement	78	78		Climate	97%	NA	43%
3	59	64.1%	13	14.1%	12	13.0%	8	8.7%	92	ELA	LG All	55	66	*	ar and a	and the last	122702	1.5.5
4	54	62.1%	14	16.1%	13	14.9%	6	6.9%	87		LG Low 25%	33	54	*	18-	19 Studer	nt Attenda	nce
8	53	62.4%	10	11.8%	18	21.2%	4	4.7%	85		Achievement	82	79		-		Auditorio sulfit an ADM Notion 10%. Invent 90-70% and elsews 20%.	
Actob	er 2018	Exceptiona	Studen	t Program	18-1	Least Rest	rictive			Math	LG All	67	75	T	ADA	<\$0%	30-95%	>95%
		Informati	on	1000142804		Environmen	st.	S			LG LOW 25%	63	52		Not Sent	5%	25%	20%
rogri	im .		and the second se	ber with tionality		86.27%		1		Scienc	e Achievement	71	68	*			725	
жер	tional Stu	idents		73	0	ct 2018 Eng	lish Lang	uage Lear	ners							-92% 90-	95N * 195N	_
lifted	(* = = 10)		31		Count		Percer	nt						18-19	Average	Daily Atten	dance
otal			33	104				•							Instructi	ional Staff	Stud	ents
			S				- 22								9.6	3%	95.	29/





Osceola Magnet School School Profile



PROGRAMS	ELECTIVES
Magnet School Program: Science and Math Exploration	Music
Osceola Magnet Elementary is the first school in the county to incorporate S.T.E.A.M. (Science, Technology, Engineering, Arts, Mathematics) into daily classroom instruction. Our engaging and positive science focus at the elementary level has led to numerous former students entering into high-tech, science-based careers.	Art
Singapore Mathematics Instructional Strategies: The Singapore math method is a highly effective teaching approach originally developed by Singapore's Ministry of Education for Singapore public schools. The method has been widely adopted in various forms around the world over the past twenty years and is utilized in grades KG-5 at OMS.	Physcial Education
Education Foundation Science Fair	Media & Technology
Gifted Enrichment Program	
Robotics – Beebots, Probots, Spheros, LegoRobotics	
Learning Alliance Literacy Volunteers	
Ocean Research & Conservation Association (ORCA) Partnership	
Science & Fine Arts Nights	
Positive Behavioral Interventions and Supports (PBIS)	
Child Safety Matters	
Extended Day	
Sanford Harmony	
K-3rd Grade Reading Interventionist	

CLUBS	SPORTS	AWARDS	
Singers	Track & Field - Boys/Girls	Florida "A" School (15-17, 17-18, 18-19)	
Recorders	Tininkling - Boys/Girls	Florida School of Excellence (16-17, 17-18, 18-19)	
All-State	Running Club - Boys/Girls	Five Star School Award (17-18, 18-19)	
Instrumental	Snag Golf - Boys/Girls	Golden School Award (17-18, 18-19)	2
ORFF	Girls on the Run - Girls	National PTA School of Excellence (17-18, 18-19)	
All-County Honors Chorus	Sailing Squadron - Boys/Girls	Magnet Schools of America School of Distinction (17-18)	
4th Grade Art Club		Magnet Schools of America School of Excellence (18-19)	
Sth Grade Art Club		Dads Take Your Child to School Day State Recognition (18-19)	
Arti"facts"		Teacher of the Year Finalist (18-19)	
3rd Grade Creative Scientists		District "Best of Show" Art Competition (17-18, 18-19)	
4th Grade Creative Scientists		First Place License Plate Tag Art (17-18)	
Equations		"Tax Collector's Choice" License Plate Tag Art (17-18)	
Mighty Mu		First Place District Book Battle (17-18)	
Linguistics	2	Second Place District Book Battle (18-19)	
Science Olympiad		Education Foundation High Impact Grant (18-19)	
Student Council	1	Leukemia & Lymphoma Society Top Fundraiser (18-19)	1
Garden Club		All-State Chorus (16-17, 17-18, 18-19)	
Patrols			4
TV Crew			
Tech Crew			
Minecraft			1
Twirlers			
Ukulele			
Green Team (Recycling)			2



Pelican Island Elementary School School Profile



ENR	KG 30 62.5% 10 20.8% 6 12.5% 2 4.3 1 33 55.0% 19 31.7% 5 8.3% 3 5.6 2 37 52.1% 23 32.4% 11 15.5% 0 0.4 3 35 56.5% 22 35.5% 5 8.1% 0 0.4 37 64.9% 11 19.3% 8 24.0% 1 1.4									ACA	ACADEMIC PERFORMANCE					SCHOOL CULTURE					
	00	tober 2018	Survey	2) Student	Enrollm	ent by Grad	le and Et	hnicity			Scho	ol Grade			1	8-19 Clim	ate Survey	1			
-	White,	Non-Hisp.	Black, I	Non-Hisp.	His	panic	Ot	her	Total	201	7-2018 2018	8-2019	Ch	ange	% Ar	sweeting A	ways and O	ften :			
GD	Ct	*	Ct	*	Ct	*	9	*	a		c	C		*	Subject	Parent	Student	Staff			
KG	30	62.5%	10	20.8%	Б	12.5%	2	4.2%	48		Measures o	of School	Grade		Success	88%	83%	NA			
-1	33	55.0%	19	31.7%	5	8.3%	3	5.0%	60	Comp	onent	17-18	18-19	Change	Safety.	90%	76%	56%			
2	37	52.1%	23	32.4%	11	15.5%	0	0.0%	71		Achievement	47	47	-	Climate	93%	NA	37%			
3	35	56.5%	22	35.5%	5	8.1%	0	0.0%	62	ELA	LG All	47	54	*							
4	37	64.9%	11	19.3%	8	14.0%	1	1.8%	57		LG Low 25%	43	65		18-	19 Studer	t Attenda	NCC			
5	39	53.4%	24	32.9%	6	8.2%	4	5.5%	73		Achievement	47	48				in Ald Indus 10	e			
Octob	er 2018	Exceptiona	l Studen	t Program	18-19	Least Rest	rictive			Math	LG All	46	44		ADA	-90%	90-95N	195%			
		Informati	on	100 AUT - 14 - 1		Environmen	vt	1			LG Low 25%	45	37	+	N. of Stud	13%	25%	62%			
Progra	m		and the second second	tionality		60.38%				Scienc	e Achievement	50	40	4		na.	675				
Except	tional Stu	dents	1	112	0	tt 2018 Eng	lich Lang	uage Lear	ners							-90% 90-	55% * >85%				
Sifted	{* = <10)		•		Count		Perce	nt						18-19	Average 0	Daily Atten	dance			
fotal		-	4 4	112		17		4.19							Instructi	onal Staff	Stud	ents			
			901		2										- 90	.9%	93.	596			





Pelican Island Elementary School School Profile



PROGRAMS	ELECTIVES
Pelican Island Elementary is a School of Environmental Science: a Pre-K-5 interdisciplinary approach that focuses on the study of the environment	
and the solution to environmental problems.	Music
Project Learning Tree: an environmental education program for K-5 to engage students in multidisciplinary, hands-on lessons both indoors and outdoors.	PE
Greenhouses: PIES has 3 greenhouses to grow fruits and vegetables that are transferred to our gardens by classes and clubs.	Media/Technology
Recycling program to support a healthier environment with biodegradable trays and a full recycling initiative in the cafeteria.	Art
21st Century: an extended learning opportunity for students and their families to continue to learn new skills and discover new abilities after the school day has ended	
Moonshot Academy: an extended learning opportunity supporting students with their literacy skills from 2017-2019 Big Brother, Big Sister School-Based Mentoring: a tutoring and mentoring support for students in the primary grades, focusing on literacy and social/emotional learning)	
Special Olympics Young Athletes Program: a sport and play program for students with disabilities	
FAU CARD Partnership - Little OWLS Parent Academy: an annual training offered for families of students with autism spectrum disorder Kindergarten Parent Nights: a quarterly opportunity to learn ways to support kindergarten students with reading and math skills at home through games and play.	
Positive Behavior Intervention and Support School: a K-5 behavior system that helps all students achieve both socially and academically.	


CLUBS	SPORTS	AWARDS
school)	Running Club - Boys/Girls	Silver School (PBIS) (2019)
Garden Club	Track - Boys/Girls	Mardy Fish Grant (2017, 2018, 2019)
Green Team (recycling)	Special Olympics	Kids Heart Challenge - 3rd Place - Jump Rope for Heart (2019)
with Sunshine State Book trivia)	Young Athletes Program - Boys/Girls	Kids Tag Art Winner - 1st and 2nd Place (2019)
Millionaire's Club (Accelerated Reader)		Project Learning Tree School (2016-Present)
Safety Patrols		Green Apple Environmental Award (2017)
Music Groups (quarterly performances)		Indian River Soil and Water Conservation Poster Contest (2017, 2019)
Musical Theatre (quarterly performances)		5 Star School (2018)
focusing on Math skills)		



Rosewood Magnet School School Profile



ENRO	DLLME	NT				nace.				ACA	DEMIC PER	FORMA	NCE		SCHOOL CULTURE				
	00	tober 2018	l (Survey	2) Student	Encolim	ent by Grad	le and Et	hnicity			Scho	ool Grade			1	8-19 Clim	ate Survey	16	
	White, I	Non-Hisp.	Black,	Non-Hisp.	His	panic Ot		her	Total	201	7-2018 201	8-2019	Change		S Answering Always and Often				
GD	α	*	Ct	*	a	*	a	1.1%	Ct 92		8	A		^	Subject	Parent	Student	Staff	
KG	59	64.1%	18	19.6%	13	14.1%	2	2.2%		Measures		es of School Grade		Success	96%	92%	NA,		
1	63	70.0%	15	16.7%	8	8.9%	4	4.4%	90	Component		17-18	18-19	Change	Safety	96%	85%	91%	
2	57	63.3%	15	16.7%	9	10.0%	9	10.0%	90	A ALANCE	Achievement	66	75	*	Climate	95%	NA	65%	
3	68	73.9%	12	13.0%	6	6.5%	6	6.5%	92	ELA	LG All	57	66	*	1.1	1.0000			
4	67	75.3%	9	10.1%	6	6.7%	7	7.9%	89		LG Low 25%	40	60	*	18-	19 Studer	it Attenida	nee	
5	68	78.2%	11	12.6%	7	8.0%	1	1.1%	87		Achievement	73	77		Not planned with an Able below 10%. Reference 30,05% and above 10%.				
Octob	er 2018 6	Exceptiona	Studen	t Program	18-1	Least Rest	rictive			Math	LG All	72	70	*	ADA	+90%	10-95N	×05%	
		Informati	on	10/2253/00	1	Environmer	πt				LG Low 25%	53	57	*	Not Send	4%	22%	74%	
rogra	.		1 1 1 1 1 1 1 1 1 1 1 1 1 1 1 1 1 1 1	ber with tionality		78.02%				Scienc	e Achievement	64	76	*	10		MRIT		
xcept	ional Stu	dents	1.1.1.4	77	0	ct 2018 Eng	lish Lang	uage Lear	ners						_	<80% B0	95% * ×195%	_	
Sifted	ted (* = <10) 17		17	Count Percent		te.						18-19	Average I	Daily Atter	dance				
otal			1 19	94				•							Instructi	onal Staff	Stud	ents	
			20				- 00								94	3%	95.	1%	





Rosewood Magnet School School Profile



PROGRAMS	ELECTIVES
Rosewood Magnet emphasizes a Core Knowledge Curriculum - brings together history, science, music and art through hands-on learning	
experiences and culminating activities that cross content areas and have a strong tie to the performing arts.	Music
Maker space integrated into Media center	Media/STEM
STEAM days K-5	PE
Coding and Robotics introductions in some courses	Art
Recycling Program (17-18, 18-19, 19-20)	Chorus - Panther Performers
Active PTA and parent involvement	
After School Moonshot Academy K-3	
Summer Programs: Moonshot Academy with Literacy on the Lagoon and Literacy in Motion	
Sanford Harmony	
Third Grade Interventionist	

CLUBS	SPORTS	AWARDS
Coding Club	Snag Golf - Boys/Girls	School of Excellence (16-17, 17-18, 18-19)
Equations - Academic Games	Track Team (3-5) - Boys/Girls	Five Star Award (17-18, 18-19)
Presidents - Academic Games	Girls on the Run - Girls	Golden School Award (17-18, 18-19)
Book Battle	Tennis (Mardy Fish) - Boys/Girls	High Impact Grant Winners (18-19, 19-20)
Art Club	Junior Elites Special Olympics - Boys/Girls	District White Glove Award (18-19)
Student Council (Gd 4-5)		Media Center of Innovation Grant Winner (17-18)
5th Grade Patrols		Tropicana Speech District Winners
WPAW Morning Announcements (Gd 3-5)		- 16-17: Gd 4, 1st Place
Book Club (Gd 3-5)		- 17-18: Gd 5, 3rd Place
		- 18-19: Gd 4, 2nd Place
		- 18-19: Gd 5, 3rd Place
		Science Fair Overall Best in Show (16-17, 19-20)
		Academic Games 2nd Place in State (17-18)
		Battle of the Books District Winners
		- 16-17: 1st Place
		- 17-18: 3rd Place
		- 18-19: 2nd Place
		District Math Bee Winner (18-19)
		Grade "A" from FLDOE (16-17, 18-19)
		Teacher of the Year Top 5 Finalist District (19-20)



Sebastian Elementary School School Profile



ENR	OLLMI	ENT								ACA	DEMIC PER	ORM/	NCE		SCHOO	DL CUL	TURE	
	0(tober 2018	l (Survey	2) Student I	inrollm	ent by Grad	le and E	Unicity			Scho	ol Grade			1	8-19 Clim	ate Survey	\$2
1410	White,	Non-Hisp.	Black,	Non-Hisp.	Hispanic		01	ther	er Total		7-2018 2018	8-2019	Chi	ange	S Answering Always and Ofter			ften
GD	a	- 96	a	*	C1	. 16	CI	. %	α		в	c		4	Subject	Parent	Student	Staff
KG	32	62.7%	11	21.6%	5	9.8%	3	5.9%	51	· · · · · ·	Measures o	of School	Grade		Success	88%	85%	NA
1	30	50.0%	19	31.7%	6	10.0%	5	8.3%	60	Comp	ment	17-18	18-19	Change	Safety	89%	75%	90%
2	37	56.9%	15	23.1%	8	12.3%	S	7.7%	65		Achievement	59	53		Climate	86%	NA	35%
3	41	66.1%	11	17.7%	6	9.7%	- 4	6.5%	62	ELA	LG All	66	57	+				
4	50	61.0%	19	23.2%	5	6.1%	8	9.8%	82		LG Low 25%	61	49	4	18-	19 Studer	nt Attendar	nce
5	50	61.7%	18	22.2%	7	8.6%	6	7.4%	81		Achievement	58	58	-5			an and show TOR.	
Octob	ber 2018	Exceptiona	l Studen	t Program	18-1	9 Least Rest	rictive	1		Math	LG All	63	55	*	ACA	-190%	100-95%	×95%
0.000	1.200	Informati	ion	1000000011		Environmer	15				LG Low 25%	71	49	4	s. of Stud	18%	32%	51%
rogra	am			ber with tionality		79.51%		1		Scienc	e Achievement	49	53	*		81%	-	
xcept	tional Stu	idents		62	0	ct 2018 Engl	lish Lane	uage Leas	ners							1905 30-3	90% * 199%	
ifted	(* = <10	1				Count		Percer	nt						18-19	Average (Daily Atten	dance
otal				62	_	11		2.7%							Instructi	onal Staff	Stude	ents
					-		1.1								95	1%	96.6	5%





Sebastian Elementary School School Profile



PROGRAMS	ELECTIVES
Sebastian Elementary Fine Arts Academy: Concentrations & Electives in Music, Art, Dance and Drama	Media
At SES, we provide our students with a fine arts education that features various offerings in Music, Dance, Art, and Drama	PE
Participation in The Mall Art Show and the Children's Art Festival	Art
Kids Tag Art: districtwide competition between Grade 5 classes	Music
Art to Remember: Fundraiser	Computer
Literacy on the Lagoon Summer Program	
21st Century After- School Camp	
3rd Grade Interventionlist	
After School Cheer and Dance Program Sposored by Mardy Fish Foundation	
National Elementary Honor Society	
Book Battle Club	
Fun at Bat After School Program	
Tropicana Speech Contest	

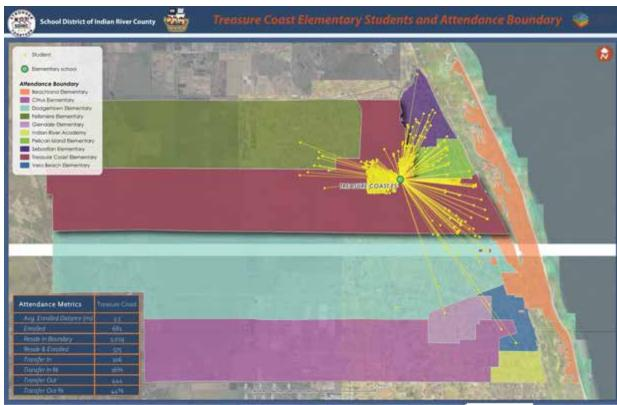
CLUBS	SPORTS	AWARDS
National Elementary Honor Society	Basketball - Boys/Girls	Five Star School Award (17-18, 18-19)
Safety Patrols	Track - Boys/Girls	
	Cheerleading (Sponsored by Mardy Fish	
Chorus	Foundation) - Boys/Girls	
Bucket Drummers		

¥	PT	100
1	1	

Treasure Coast Elementary School School Profile



ENROLLMENT										ACADEMIC PERFORMANCE					SCHO	SCHOOL CULTURE					
October 2018 (Survey 2) Student Enrollment by Grade and Ethnicity								School Grade					18-19 Climate Surveys								
	White,	Non-Hisp.	Black,	Non-Hisp.	His	spanic	0	ther	Total	2017	7-2018 2018	8-2019	Ch	lange	% Answering Always and Otten						
60	α	*	α		a	× /	a	%	α		8	C	4 50		Subject	Parent	Student	Staff			
KG	55	69.6%	5	6.3%	16	20.3%	3	3.8%	79		Measures	asures of School Grade		Success	97%	86%	NA				
1	63	65.6%	6	6.3%	21	21.9%	6	6.3%	96	Compo	ment	17-18	18-19	Change	Safety	99%	84%	87%			
2	68	66.7%	9	8.8%	18	17.6%	7	6.9%	102		Achievement	57	58	Ŷ	Climate	97%	NA	85%			
2	92	69.2%	7	5.3%	25	18.8%	9	6.8%	133	ELA	LG All	50	53	1							
4	68	65.4%	12	11.5%	16	15.4%	8	7.7%	104		LG Low 25%	42	51	·	18-	19 Stude	nt Attenda	ince			
5	91	61.5%	20	13.5%	30	20.3%	7	4.7%	148		Achievement		66		A of standing with an ICA below MA.						
Octob	er 2018	Exceptional	al Studen	t Program	18-19 Least Restrictive Environment				Math	LG All	nent 74 68			ADA	<90%	1090-95N	HISN				
	and a second	Informatio								-	LG Low 25%	49	37		St of Stud	14%	32%	54%			
Program Number with 84.74%			Science	e Achievement	ent 62	62 45	4		176	MR.											
xcept	sceptional Students 106 Oct 2018 English Lang			uage Lear	mers	1					-	1 (SER. 1 10)	1.95% * 145%	_							
ailted	(* = <10)		1. 3	10 Count Percent			bunt Percent		nt	1 C					18-19	Average	Daily Atten	ndance			
Total			3	116		33		5.0%	A						instruct	ional Staff	Stur	dents			
			3				- 10-			S					97	1.4%	97	1.9%			





Treasure Coast Elementary School School Profile



PROGRAMS	ELECTIVES
21st Century After School Science and Tutoring Program	Art
A Day In the Life School Ambassador Program	PE
Life Skills - Training students to be leaders and problem solvers	Media
Volunteer Program for Parents and community	Music
FSA Boot Club for Students in 3rd thru 5th	
Positive Behavior Supports	
Mutli-Tiered System of Student Supports - Tiered Instruction to support ALL kids	
Literacy on the Lagoon Summer Program	
Literacy In Motion	
Mentoring Program	
Tropicana Speech	
Vounteer Program (Parents and Community)	
Parent Teacher Association	

CLUBS	SPORTS	AWARDS
Mardy Fish Garden Club	Pirates on the Run - Boys/Girls	PTA School of Excellence (19-20)
Chorus	Snag Golf - Boys/Girls	Five Star Award (17-18, 18-19)
Book Club- Students participate in	Track Team - Boys/Girls	Golden School Award (17-18, 18-19)
Art Club		Golden Shovel Award (17-18, 18-19)
Pay It Forward Student Services Club		The Soil & Water Conservations Art Contest (18-19)
Safety Patrol		VFW Teacher of the Year (Runner Up; 18-19, 19-20)
Academic Games		Penny for Patients Gold Award (17-18)
Book Battle		Penny for Patients Bronze Award (18-19)



Vero Beach Elementary School School Profile



ENROLLMENT								ACA	DEMIC PERF	FORM/	ANCE	SCHO	SCHOOL CULTURE					
October 2018 (Survey 2) Student Enrollment by Grade and Ethnicity							4	School Grade					18-19 Climate Surveys					
	White,	Non-Hisp.	Black,	Non-Hisp.	Hir	spanic	01	ther	Total	201	7-2018 2018	8-2019	Ch	hange	S Answering Always and Often			
60	Ct	*	Ct	*	CL	*	CI	*	Ct		D	c	and and	•	Subject	Parent	Student	Staff
KG	40	45.5%	24	27.3%	19	21.6%	5	5.7%	5.7% 88 Measures of School Grade	Measures of School Grade		Measures of School Grade		Success	93%	82%	NA	
1	35	38.5%	28	30.8%	21	23.1%	7	7.7%	91	Compo	onent	17-18	18-19	Change	Safety	94%	67%	93%
2	31	32.6%	25	26.3%	32	33.7%	7	7.4%	95		Achievement	30	39	*	Climate	92%	NA	68%
3	40	37,4%	35	32.7%	29	27.1%	3	2.8%	107	ELA	LG All	46	44	*			_	
4	39	44.8%	16	18.4%	28	32.2%	4	4.6%	87		LG Low 25%	50	57	*	18-	19 Stude	int Attenda	nce
5	33	33.0%	25	25.0%	32	32.0%	10	10.0%	100	4	Achievement	39	48	-			11 an ACA before SC 10 and plane West	
Octob	er 2018	Exceptional	1-Studen	t Program	18-1	18-19 Least Restrictive				Math	th LG All	44	47	T	ADA		90-95%	>95%
		Informati	on			Environmen	AT			-	LG Low 25%	24	45	*	N of Stat	18%	29%	5.1%
rogra	rogram Number with Exceptionality			69.09%					Science	e Achievement	ment 39	39 44	1		294			
scept	tional Stu	idents	1	134	0	kt 2018 Engl	lish Lang	cuage Lear	ners	4						1.90% 95/	1.95% * 1.95%	_
ailted	ifted (* = <10) * Count Percent							18-19	Average	Daily Atten	idance							
Total			10000	134		75		12.19	16						Instruct	tional Staff	Stud	ents
					C					23 C					9/	4.9%	92.	3%





Vero Beach Elementary School School Profile



PROGRAMS	ELECTIVES
Vero Beach Elementary is a Project-Based Learning School	5th Grade Full Band Program
Fully embedded Project Based Learning Program Kindergarten-1st grade	Science
Project Based Learning pilot academy 2nd-5th grade	Art
Moonshot School, primary literacy focus	Band
Positive Behavior Support School	PE
	5th Grade Choice of Elective

CLUBS	SPORTS	AWARDS
National Elementary Honor Society	Basketball - Boys/Girls	PBIS Gold Model School (18-19)
Riverside Childrens Theatre	Track - Boys/Girls	Golden School Award (17-18, 18-19)
Audobon	Cheerleading - Girls	Crayola Champion Creatively Alive Children Grant Winner (2017)
Garden Club		Ed Foundation Grant Recipient- Kinder"Gardeners" Aeorponics (18-19)
HIP- Helping Improve Performance Group		Ed Foundation Grant Recipient- Little indian, Big Reader, Primary Library (19-20)
Moonshot Academy		District Teacher of the Year and State Finalist (2018)
Bridges to Literacy Program		District Principal of the Year, State Finalist Principal of the Year (2019)
Tribal Phonics		Elks Grant recipient for PBIS program (17-18, 18-19, and 19-20)
4th grade Lunch Book Bunch Club		CASA Girls Basketball Tournament Champions (2019)
5th grade safety patrol club		
Green Team		
4th and 5th Grade Student Council		
Millionaire Readers Group		
Multicultural Club		



Imagine South Vero School School Profile







North County Charter School School Profile

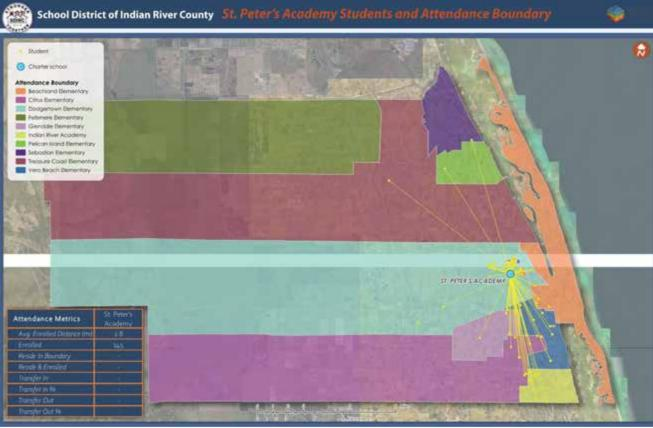


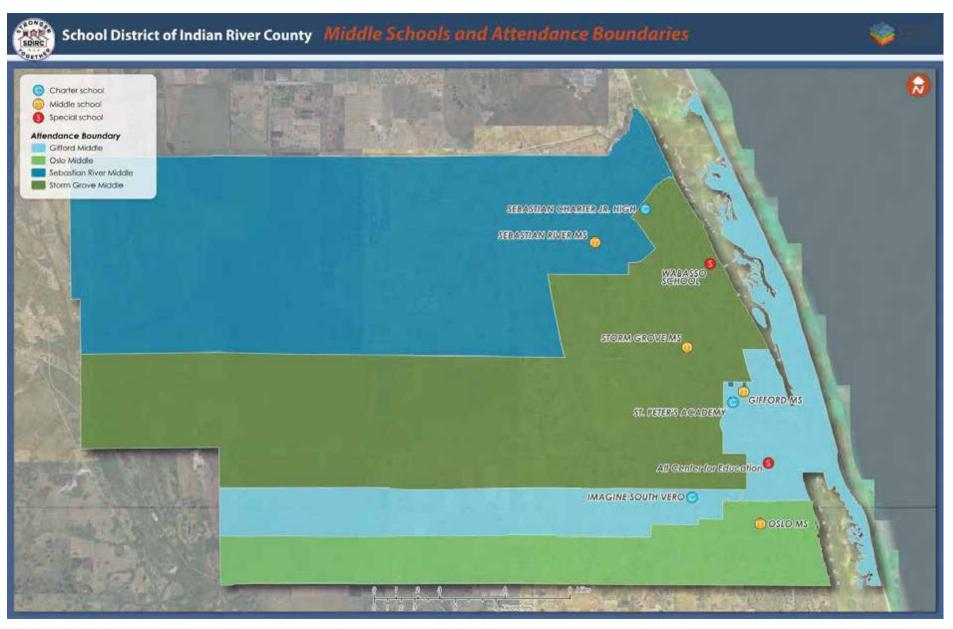




St. Peter's Academy School Profile



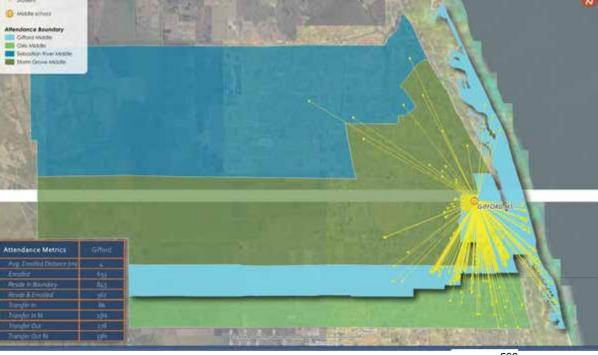




Gifford Middle School School Profile



GD 6	October 201 Vhite, Non-Hisp Ct %	8 (Survey							- Contraction	DEMIC PERF	ORMA	NCE		SCHOO	DL CUL	TURE	
GD 6			2) Student	Enrolim	ent by Grad	te and Et	hnicity			Scho	ol Grade	1	Y	1	8-19 Ciim	ate Survey	
6	-	Black, M	Non-Hisp.	His	pank	0	her	Total	2017	-2018 201	8-2019	Ch	ange	N. A.	swiring Al	ways and O	ten
	U 79	Ct	*	α	*	Ct	*	Ct	1.000	8	B			Subject	Parent	Student	Staf
7 22	87 36.9%	96	40.7%	44	18.6%	9	3.8%	236		Measures o	f School (Grade		Success	76%	63%	NA
A	94 45.9%	63	30.7%	35	17.1%	13	6.3%	205	Compo	nent	17-18	18-19	Change	Safety	65%	59%	449
8	113 48.3%	77	32.9%	35	15.0%	9	3.8%	234		Achievement	57	52		Climate	73%	NA	319
									ELA	LG All	56	55		6			
										LG Low 25%	39	44	*			it Attendar	
										Achievement	62	54	*			an ADA Barbin PD	
ctober 2	2018 Exception		t Program		Least Rest		4		Math	LG All	67	50		ACA	+30%	90-95%	-95
and the second	Informa		a second a s	1	Environmen	16	3			LG Low 25%	55	36	*	B of Hull	21%	29%	501
ogram			per with		85.1%	_	1			Achievement	64	48	+		29%	SUTE:	
		and the second se	tionality						And the second second	chievement	68	69	1		10-9		
	nal Students		122	0	ct 2018 Eng	lish Lang			MS Acc	eleration	80	76		-			
fted (* =	= <10)		66	2	Count		Percen									Daily Atten	_
stal		1	188		17		2.5%	i -							onal Staff .9%	Stude 92.1	
	School District o	of Indian Ri	iver County	de	Gi	fford	Middl	le Stud	lents	and Atten	idana	Bou	ndary	í		-	





Gifford Middle School School Profile



PROGRAMS	ELECTIVES
Emerging Technology	Visual Art
Clothes Closet: Due to the high needs of our low socio-economic students we have a full closet of unified approved shirts, pants, jackets,	
sweaters, underwear and socks.	Band
	Chorus
	Orchestra
	Spanish 1
	Information Technology
	Physical Education
	(Self-contained classes)
	Office Aide/Library Aide

CLUBS	SPORTS	AWARDS
Robotics	Flag Football - Boys/Girls	Five Star Award (18-19)
Achievers In Action	Basketball - Boys/Girls	Golden School Award (17-18)
Art Club	Soccer - Boys/Girls	Florida "B" School (17-18, 18-19)
National Junior Honors Society	Volleyball - Boys/Girls	Top "Relay for Life" Fundraising School (2010 - Present)
Student Council	Lacrosse - Boys/Girls	Designated Historic Site (18-19)
Heart-to-Heart	Baseball - Boys	Teacher of the Year District Finalist (17-18, 18-19)
Yearbook	Softball - Girls	Employee of the Year District Finalist (18-19)
Academic Games	Cheerleading - Girls	Education Foundation High Impact Grant (2019)
Mighty Mu		Gifford High School Legacy Library (2019 - Present)
SWAT (Students Working Against Tobacco)		PBIS School (2014 - Present)
Youth Sailing		SDIRC Health Assistant of the Year (2018)
Photography Club		



Oslo Middle School School Profile



		The subscription of the su						100 C					-					TURE	
	the second se					ent by Gra					and the second second second	School (_	1	8-19 Clim	ate Survey	ð.
	White,	Non-Hisp.	Black; P		His	panic	(Other	Total			2018-2	019	Ch	ange			liways and D	tten.
GD	Ct	*	12	*	Ct	*	Ω	*	Ct		c	C	-	1	*			Student	Sta
6	137	45.7%	69	23.0%	76	25.3%	18	6.0%	300	5	Measu	res of S				Success	87%	61%	N
7	135	44.1%	83	27.1%	74	24.2%	14	4.6%	305	Compo					Change	Safety	83%	55%	76
8	119	40.9%	66	22.7%	86	29.6%	20	6.9%	291	and	Achievemi	ent	40	44	*	Climate	91%	NA	63
										ELA	LG All		50	54	*				
											LG Low 25	74	44	43	*			nt Attenda	
										-	Achieveme	ent	47	48	-		of Manufacture and	t get ASA Justice 10 Is get clause 10%.	•
ctob	er 2018 B	Exception	al Studen	t Program	18-19	Least Rest	trictive			Math	LG All		57	52	*	ADA		90.95%	>95
		Informat	lion			Environme	nt			-	LG Low 25	Contraction of the local division of the loc	49	49		SL of Stud	33%	26%	51
ogra	um.			ber with		90.47%					Achieveme		42	45	1	_			
			Except	tionality						Civics A	chievemen		48	62	*		255	1575	
cept	tional Stu	idents	3	146	0	ct 2018 Eng	dish Lar	nguage Lea	rners	MS Acc	eleration		64	62	*	· · ·	-101 901	95% * >95%	
fted	(* = <10)	E		17		Count		Perce	ent			- 201		ù S	9	18-19	Average	Daily Atten	dans
tal		-	1 1	163		27		3.01	N							Instructi	ional Staff	Stud	ents
																- 93	1.9%	92.	4%
Atten	Nutley schoo donce Bou Official Middl Data Middle leboolkun Bo blann Grove	andary Se			The Real					5.2		P							N
Atten	dance Bou Difford Midd Difford Middl Difford Middle	andary Se			AL NO														2
Atten	dance Bou Difford Midd Difford Middl Difford Middle	andary Se																	~
Atten	dance Bou Difford Midd Difford Middl Difford Middle	andary Se																	8
	Austan prine disret flow Diffuel Media Data Mathe intern Group Diffuel Media Intern Group	Andary m Set Adate Maxim	Orie																~
	Australia piner district flow Diffuel Media Diffuel Media	Andary m Set Adate Maxim																	8
	Austan prine disret flow Diffuel Media Data Mathe intern Group Diffuel Media Intern Group	Andary m Set Adate Maxim	04																~
	Austan prine disret flow Diffuel Media Data Mathe intern Group Diffuel Media Intern Group	Andary menologie Mathematica Metrics Interesting Int	04r																8
	Australia poince disorce Anno Disorce Anno Disorce Anno Second Ann	Andary menologie Mathematica Metrics Interesting Int	Otie 41 419													Octor M			8
	Australie school disocce Asso Disoura Michael Disouran Michael Salance	Andary menologie Mathematica Metrics Interesting Int	Ote: 4.1 9.0 9.0 9.0 9.0 9.0 9.0 9.0 9.0 9.0																8
	Australia poince disorce Analy Delivera Machine International	Andary menologie Mathematica Metrics Interesting Int	Odr: 41 415 415 415 415 415 415 415 415 415 4																*



Oslo Middle School School Profile



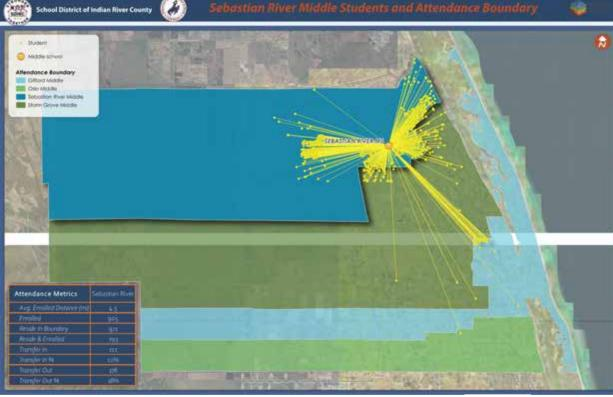
PROGRAMS	ELECTIVES
College Board Pre-AP Program: Springboard, an accelerated curriculum, is used in English Language Arts that provides more rigor and dynamic	
interaction with text.	Jazz Ensemble
CTE- Marketing Essentials - Grade 8: Focus on managerial skills, advertising basics, internet marketing through social media platforms.	Beginning Band
Spanish 1 - Grade 8: High School credit for basic conversational Spanish	Intermediate Band
National WeatherSTEM: Weather STEM station located on school grounds that tracks live weather data that is used in real world science.	Advanced Band
Project Based Learning: Student-centered approach that incorporates a deeper knowledge of real-world problems and challenges.	Beginning Chorus
	Advanced Chorus
	Beginning Orchestra 1
	Intermediate Orchestra 2
	Advanced Orchestra 3
	Chamber Orchestra
	Visual Art
	Digital Art and Design 1
	Creative Photo 1
	Library Skills & Info Literacy
	Info & Communication Tech
	Marketing Essentials
	Fitness Grade 6
	Team Sports Grd 7
	Individual/Dual Sports Grade 8
	Spanish 1

CLUBS	SPORTS	AWARDS
NJHS	Soccer - Boys/Girls	Five Star Award (15-16, 16-17, 18-19)
Student Council	Volleyball - Girls	Golden School Award (17-18, 18-19)
Multicultural Club	Basketball - Boys/Girls	Kind School Award (17-18, 18-19)
Achievers in Action	Cross Country - Boys/Girls	Harvard Common Caring School Award (16-17)
Students Who Code	Baseball - Boys	Lifestyle Homes Education Renovation Grant (17-18)
Kite Club	Softball - Girls	2018 Educational Alliance School Grant (17-18)
SWAT	Lacrosse - Boys/Girls	2019 Educational Alliance School Grant (18-19)
Book Club	Flag Football - Boys/Girls	Verizon \$20,000 STEM Grant (15-16)
Intramurals		
STEAM Club		
Art Club		



Sebastian River Middle School School Profile

	ENRO	DLLME	INT								ACAL	DEMIC PER	FORMA	NCE		SCHO	OF COF.	TURE	
		00	tober 201	s (Survey	Z) Student	Enrollm	ent by Grad	e and Ef	thnicity			Sch	ool Grade	2	1	1	8-19 Clim	ate Survey	F
	-	White,	Non-Hisp.	Black,	Non-Hisp.	His	panic	Ot	ther	Total	2017	-2018 20	18-2019	Ch	ange	% A/	nsweeting Al	ways and O	ben
	GD	CL	*	a	*	Ct	*	Ct	*	Ct		c	8		Ŷ	Subject	Parent	Student	Staff
	6	137	45.5%	34	11,3%	118	39.2%	12	4.0%	301		Measures	of School (Server .	Success	92%	62%	NA
	7	139	44.0%	39	12.3%	122	38.6%	16	5.1%	316	Compo	ment	17-18	18-19	Change	Safety	90%	57%	79%
	8	165	52.1%	29	9.1%	110	34.7%	13	4.1%	317		Achievement	43	49	*	Climate	92%	NA.	64%
BEBASTIAN NIVER HIDDLE SCHOOL											ELA	LG All	45	51	*		45.0000	15.85×18	100
And and a second se												LG Low 25%	37	39	*			it Attendar	
												Achievement	52	62	-			ex Rid below \$19	
	Octob	er 2018 E	kceptiona	al Studen	t Program	18-19	Least Rest	fictive			Math	LG AR	55	67	T	ADA		50-55%	+95%
	- 99 000	1.00-1.000	Informat	lon	mesteri		Invironmen	t				LG Low 25%	39	61	*	s of Stud	16%	25%	50%
Contraction of the local division of the loc	Program	-		Numl	ber with		90.72%				Science	Achievement	42	46	*	_	-		_
A CALCULATION AND A CALCULATIO	a logia	<u></u>		Ехсер	tionality				72		Civics /	Achievement	70	72	*		29%	MIS	
	Except	Ional Stu	dents		115	0	t 2018 Eng	ish Lang	juage Lear	mers	MS Acc	eleration	68	57	*	· · ·	(90% 90.9	53 * >955	
	Gifted	(* = <10)		2 1	38		Count		Perce	nt			- A - A		1.1	18-19	Average D	Daily Atten	lance
	Total				153		20		2.19	6						Instructi	ional Staff	Stude	ets
	1			19												0.0	.9%	94.2	140





Sebastian River Middle School School Profile



PROGRAMS	ELECTIVES
IB Middle Years Program: SRMS has been an authorized IB World School certified by the International Baccalaureate Organization (IBO) since	
2005. The mission of SRMS is to develop citizens who are nationally and globally conscious, possess personal integrity, and pursue academic	
excellence through content area literacy.	Band
Positive Behavior Intervention and Supports: a range of research-based strategies used to increase quality of life and decrease problem behavior	
by teaching new skills and making changes in a person's environment	Choir
Digital Design: a semester class where students use Adobe and other digital tools to explore the art of digital design	All Boys Choir
Emerging Leaders: course offered to students wishing to be involved in leadership activities on campus	Basic Musicianship
Marketing Essentials: course that explores the technical knowledge and skills needed to prepare for further education and careers in marketing	Yearbook
	Blueprint
	Keyboarding
	Spanish, IB Spanish,
	Beginning Spanish
	Art
	Physical Education
	Drama
	Emerging Leaders
	Office Aide/Peer Mentor

CLUBS	SPORTS	AWARDS
Jazz Club	Volleyball - Girls	FLDOE School GradeB (18-19)
Drumline Club	Soccer - Boys/Girls	PBIS Model SchoolSilver (18-19)
Flag Corp	Basketball - Boys	FLDOE Five Star Award (18-19)
Leaders of Tomorrow	Basketball - Girls	Choir Superior Ratings (16-17, 17-18, 18-19)
National Junior Honor Society	Cross Country - Boys/Girls	Concert BandSuperior/Excellent Ratings (16-17, 17-18, 18-19)
Student Council	Golf - Boys/Girls	Jazz BandSuperior Rankings (16-17, 17-18, 18-19)
Band Tutoring	Softball - Girls	District Soccer Tournament Champions (18-19, 19-20)
Drama Club	Baseball - Boys	Softball District Champions (17-18)
Knitting Club	Lacrosse - Girls	Baseball District Champions (18-19)
ELA	Lacrosse - Boys	Cross Country District Runner-up (19-20)
Guardians of the Lagoon	Flag Football - Boys/Girls	Elks Club American Essay Contest Winners (16-17, 17-18, 18-19)
First PriorityFaith Based Club	Tennis - Boys/Girls	VFW Essay Contest Winner (18-19, 19-20)
SWATSudents Working Against Tobacco	Cheerleading - Boys/Girls	
Chess Club		
Table Tennis		



Storm Grove Middle School School Profile



ENROLLMENT

	Oct	ober 2018	(Survey	2) Student	Enrollm	ent by Gra	de and D	thnicity			Scho	ol Grade	e.			8-19 Clim	ate Survey	5
	White, N	ion-Hisp.	Black, f	Non-Hisp.	His	panic	0	ther	Total	201	7-2018 201	8-2019	Ch	ange	N.Ar	is writing A	Jways and O	form
GD	Ct	*	9	*	Ct	*	a	*	Ct		c	c	-	*	Subject	Parent	Student	Staff
6	179	54.7%	32	9.8%	88	26.9%	28	8.6%	327	L	Measures o				Success	93%	64%	NA
7	234	61.3%	52	13.6%	73	19.1%	23	6.0%	382	Compo		_	and a second sec	Change	Safety	92%	63%	84%
8	223	66.8%	-41	12.3%	55	16.5%	15	4.5%	334	and a	Achievement	49	54	Ť	Climate	92%	NA	62%
										ELA	LG All	48	54	*	-			
											LG Low 25%	42	42	+			Attenda	
					_						Achievement	61	56			Astern Mills	N and shows 22%.	See and
ctob				t Program		Least Res				Mash	LG All LG Low 25%	65	52	:	ADA		90-95%	
		Informati		ber with	1 <u>33</u>	79.64%	int			Enione	Achievement	48	38 49		Not Stud	20%	26%	54%
rogra	**			tionality	<u> </u>	79.04%		1			Achievement	66	67	1	100	165	545	
renti	onal Stu	dents		164	0	t 2018 Eng	elich Land	une Lea	mers	and the second se	celeration	41	38	1		+90% 00-9	IN THES	_
	* = <10)			53		Count		Perce		-				-	18-19	Average	Daily Atten	dance
otal				217		24		2.39								onal Staff	the second design of the local division of t	
		_	-		-		1.1			·						.3%	93.	
															-			
	One Heads Sebastion F Blorn Grav	Per Mode																
	indance) g. Crossing solid solid S. Cross angles in S. Cross	Dettance (m) ukary	Sharm (6 1.07 1.30 971 971 971								 	4			5			
	nde in N mår Då mår Da 1		34 - 10		21.					argine.			-	教会	nh à	10	-	

ACADEMIC PERFORMANCE



SCHOOL CULTURE

Storm Grove Middle School School Profile



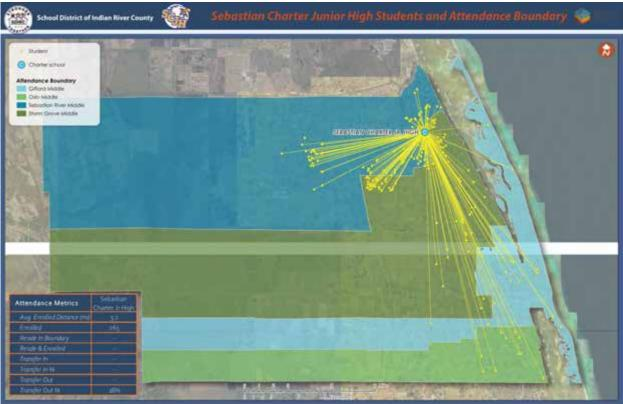
PROGRAMS	ELECTIVES
Accessible clothes closet for students in need	Jazz Ensemble
Parent Teacher Association	Beginning Band
iReady – an online program to support reading and math	Intermediate Band
Accelerated Reader: a program to track student knowledge of books, celebrations for student success held each quarter	Advanced Band
Crossover Mission tutors for struggling students	Beginning Chorus
School Wide Recycling Program	Advanced Chorus
Exchange Club Student of the month	Drama
Stellar Stingrays (students of the month): recognizes Role Model, Respectful, and Responsible students for each grade level.	Beginning Orchestra 1
PBIS Gold School – Positive Behavior Model School with activities and rewards for reinforcing Positive Behavior	Intermediate Orchestra 2
FSA/EOC bootcamps - special days each spring after school & Saturdays to prep students for state testing	Advanced Orchestra 3
	Chamber Orchestra
	Visual Art
	Library Skills & Info Literacy
	Info & Communication Tech
	credit)
	Fitness Grade 6
	Team Sports Grd 7
	Individual/Dual Sports Grade 8
	Spanish 1 (High School credit)
	Intro to Spanish
	Creative Writing
	Peer Mentor

CLUBS	SPORTS	AWARDS
Book Club	Volleyball - Girls	Five Star Award (17-18, 18-19)
Junior National Honor Society	Basketball - Boys/Girls	Silver School Award (2019)
Drama	Soccer - Boys/Girls	Gold School Award (2019)
Student Council	Cheerleading - Girls	Kindness Challenge (17-18, 18-19)
Yearbook	Softball - Girls	Choir Superior/Excellent Ratings (16-17, 17-18, 18-19)
Girls Who Code	Baseball - Boys	Band – Overall Superior rating at MPA 8 out of 10 years
	Lacrosse - Boys/Girls	Symphonic BandSuperior Rankings (16-17, 17-18, 18-19)
	Cross country - Boys/Girls	Advanced & Chamber Orchestra – Superior/Excellent Ratings (16-17, 17-18, 18-19)
	Golf - Boys/Girls	Education Foundation High Impact Grant 2018
	Flag Football - Boys/Girls	Relay for Life Sponsor – 11 years
	Tennis - Boys/Girls	Concert Band - Superior/Excellent Ratings (16-17, 17-18, 18-19)
		Jazz Band - Superior Rankings (16-17, 17-18, 18-19)

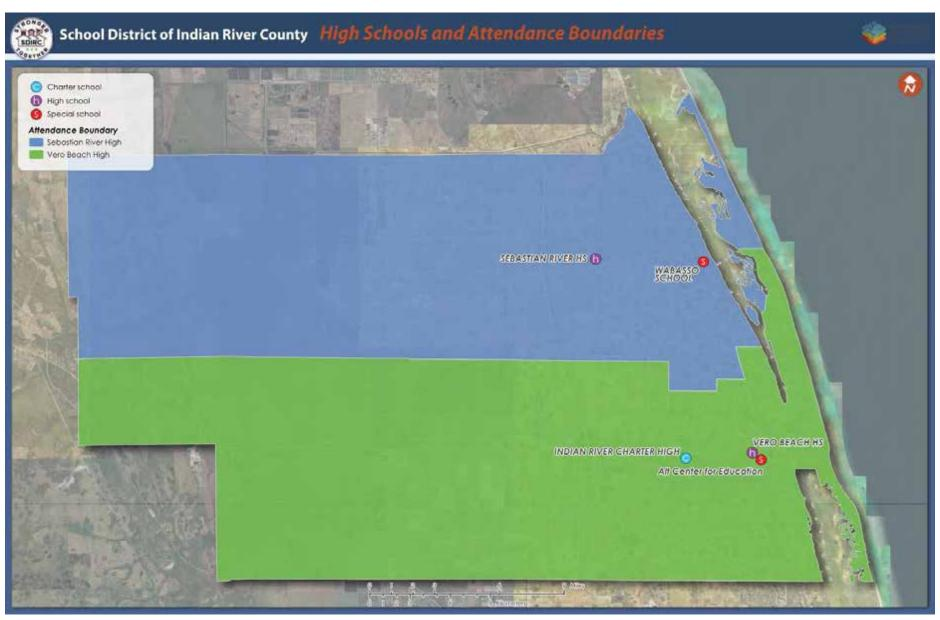


Sebastian Charter Jr. High School School Profile







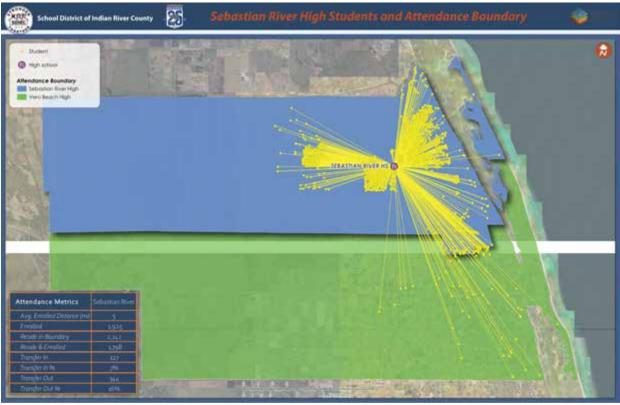




Sebastian River High School School Profile



ENR	OLLM	INT								ACADEMIC PERFORMANCE						SCHOOL CULTURE			
8	Oc	tober 2018	(Survey	2) Student	Enrollim	ent by Grad	le and E	thnicity		School Grade					18-19 Climate Surveys				
	White, Non-Hisp. Black, N		Non-Hisp.	p. Hispanic		Other		Total	2017	-2018 201	2018-2019		ange	% Answering Always and Often					
GD	CI	*	Ct	*	CI	- 16	CI		CT	1.00	8	с	*		Subject	Parent	Student	Staff	
9	282	47.0%	73	12.2%	213	35.5%	32	5.3%	600	Measures of		f School	School Grade		Success	77%	43%	NA	
10	246	51.7%	51	10.7%	160	33.6%	19	4.0%	476	Compo	nent	17-18	18-19	Change	Safety	65%	61%	67%	
11	232	53.5%	62	14.3%	130	30.0%	10	2.3%	434		Achievement	47	46	4	Climate	66%	NA	56%	
12	281	56.1%	45	10.9%	119	28.9%	17	4.1%	412	ELA	LG All	50	49			-			
											LG Low 25%	38	33	4	18-	19 Stude	nt Attenda	nce	
											Achievement	48	36				ar ADA Inform TO	n	
Octob	er 2018	Exceptiona	1 Student	t Program	18-19 Least Restrictive				Math	LG All	53	40		ACIA	+90%	90-95%	595%		
		Informati	ion	0002011		Invironmen	t.	1			LG Low 25%	39	29	+	St of Storf	28%	25%	47%	
2.			Numb	per with		90.37%				Science	Achievment	59	59	-					
rogra	m.		Excep	tionality	2			-11-		US His	US His Achievment		47	4	100	26%	115	2	
xcept	Ional Stu	idents	1	272	00	t 2018 Eng	lish Lanj	cuage Lean	ners	College	& Career Acc	70	61	4	-	<105, 90	MR * HMR		
iifted	(* = <10	(56	-	Count	-	Percer	te	PY Gra	d Rate	84	91	-	18-19	Average	Daily Atten	dance	
otal			3	328		39		2.0%	2				-		Instructi	onal Staff	Stud	ents	
										2					94	8%	90	5%	





Sebastian River High School School Profile



ELECTIVES
Instrumental Techniques
Marching Band
Intermediate Band
Advanced Band
Jazz Band
Shark Choir
Guitar 1-3
2-D ART
Drawing

PROGRAMS

International Baccalaureate Program: the hallmark of all academics at SRHS, which provides a global educational opportunity to all students, who have an interest in advancing into the best colleges and/or universities in the country.

AP/Honors Advance Courses is provided to all students who want to instill more rigorous and challenging courses in their academic schedule and have an opportunity to earn collegelevel credit by passing the AP Exam at the end of year.

Navy Junior ROTC/Embry Riddle Institute (Drone Program) is an additional learning opportunity for NJROTC students to earn dual enrollment credit in piloting unmanned aircrafts. It builds a militaristic perspective as to how we keep our country safe and secure.

Dual Enrollment is a collaborative partnership between IRSC and SRHS, which gives all students an opportunity for early academic advancement to secure a free college education, which leads to an Associate of Arts or Associate of Science degree.

The 5DIRC Secondary Career & Technical Education (CTE) Programs focus on the academic, leadership and technical skills required to be successful in today's economy. The following CTE programs are offered:

Aerospace Technologies: Students are provided instruction in the foundation of knowledge and technically oriented experiences in the study of Aerospace Technologies, its effect upon our lives, and the choosing of an occupation. This program focuses on transferable skills and stresses understanding and demonstration of the technological tools, machines, instruments, materials, processes and systems in business and industry.

Applied Cybersecurity: Students are provided instruction in computer and network security, security vulnerabilities, attack mechanisms and techniques, intrusion detection and prevention, cryptographic systems, system hardening, risk identification, incidence response, penetration testing, key management, access control, and recovery.

Automotive Maintenance and Light Repair: Students are provided instruction in the current automotive industry standards, techniques, service, and repair.

Biotechnology: Students are provided instruction in the cutting-edge industry of Biotechnology and can earn an industry certification, becoming Biotechnician Assistants. Culinary Arts: Students are provided instruction in the preparation and presentation of a variety of foods and in safe/efficient work practices.

Marketing, Management and Entrepreneurial Principles: Students are provided instruction in the technical knowledge and skills needed to prepare for further education and careers in the Marketing, Sales and Service career cluster; provides technical skill proficiency, and includes competency-based applied learning that contributes to the academic knowledge, higherorder reasoning and problem-solving skills, work attitudes, general employability skills, technical skills, and occupation-specific skills, and knowledge of all aspects of the Marketing, Sales and Service career cluster.

Nursing Assistant/Home Health Aide: Students are provided instruction in health science and can earn certification in nursing assistance.

CLUBS		SPORTS	AWARDS
Chess Club	UNICEF Club	Football - Boys	Five Star Award (17-18, 18-19)
Rowing	The Green Club	Basketball - Boys/Girls	8 school Rating (18-19)
Fly Fishing Club	Masterminds	Bowling - Boys/Girls	Gold Star Award (18-19, 19-20)
It's in the Bag	Debate	Cheerleading - Girls	Silver Star Award (18-19,)
S.A.D.D.	National Honor Society	Cross Country - Boys/Girls	
Student Council	Orchestra	Golf - Boys/Girls	
Yes, I Can Club	French Club	Swimming - Boys/Girls	
Living the American Dream	National Honor's Society	VolleyBall - Girls	
Mu Alpha Theta	Dance Club	Weight Lifting - Girls	
Prom Committee	Leadership Class (5th)	Lacrosse - Boys/Girls	
FBLA	Drama Club Class (5th)	Softball - Girls	
G.S.A. Gay Straight Alliance		Tennis - Boys/Girls	
Interact Club		Track & Field - Boys/Girls	
Art Club		Water Polo - Boys/Girls	
Girls Weightlifting		Contract and the second second second	
First Priority		U	
Enviro Eco Marine Club			
The Spanish Club			
Red Kettle Club (Salvation Army)			
Biotechnology			
Bowling			
Photography Club		1	
Key Club (Kiwanis)			
Excel Club (Exchange)			
Animal Lovers			
Ukulele Club			547
eSports	DRAFT		517



Vero Beach Senior High School School Profile



ENR	OLLME	NT				19.4				ACA	DEMIC PERF		SCHOOL CULTURE					
	Oct	ober 2018	(Survey	2) Student	Enrollm	ent by Gras	le and E	thnicity		School Grade					18-19 Climate Surveys			
	White, I	Non-Hisp.	Black, M	von-Hisp.	His	panic	0	ther	Total	201	7-2018 2010	8-2019	019 Change		SA	Answering Always and Often		
GD	Ct		Ct	*	Ct	10.16	α	*	10		в	8			Subject	Parent	Student	Staff
9	365	51.0%	149	20.8%	149	20.8%	53	7.4%	716		Measures o	f School	Grade	-	Success	81%	54%	NA
10	435	54.9%	147	18.5%	152	19.2%	59	7.4%	793	Compo	ment	17-18	18-15	Change	Safety.	76%	69%	79%
11	390	55.3%	136	19.3%	135	19.1%	44	6.2%	705		Achievement	51	56	Ŷ	Climate	71%	NA	59%
12	408	57.3%	134	18.8%	126	17.7%	44	6.2%	712	ELA	LG All	49	52	1	-			
											LG Low 25%	39	44	*	18	19 Studer	nt Attenda	nce
											Achievement	45	50	de .	1 19		Gal ADA Sellew 70 5 and above 701	e
Octob	er 2018 E	reptiona	il Student	Program	18-19	Least Rest	rictive			Math	LG All	47	54	T	ADA	-905	90 535	5-958
	1112	Informati	on	1000	Environment			10 C			LG Low 25%	36	47	*	N of Shed	14%	29%	37%
200	25		Numb	er with		84.49%				Science	e Achievment	61	67	*	_			
rogra			Except	tionality				120		US His	Achievment	75	71			- 25	A DESCRIPTION OF TAXABLE PARTY.	N
xcep	tional Stu	dents	1	47	0	rt 2018 Eng	lish Lan	punge Lear	ners	College	& Career Acc	68	67	*		1925 90.0	KIN * 195%	_
lifted	(* = <10)		- 1	82		Count	1	Percer	nt	PY Gra	d Rate	91	93	1	18-19	Average I	Daily Atten	dance
Carl Annual State	exercised with		5	29		67		2.3%	N.						Instructi	onal Staff	Stud	ants.
otal							_								1 . X.*	2%		7%





Vero Beach Senior High School School Profile



PROGRAMS

At VBHS, where inspirational education lives, we provide students with an experiential education that excites, engages, and enriches through unique, hands-on, real-world learning. Critical thinking, collaboration, communication, creativity, innovation and citizenship are skills we cultivate.

VBHS is "STEM-ulating" young Minds. VBHS inspires the next generation of STEM (Science, Technology, Engineering and Math) leaders by developing a passion for STEM careers at a young age.

We are a Science, Technology, Engineering, and Mathematics campus, promoting STEM through a variety of coursework as well as through various college and career pathways. At VBHS we are focusing on improving instruction and academic performance in science and mathematics-related subjects, with a goal of increasing the number of students who study and enter STEM careers.

VBHS's Advanced Scholar & Collegiate Academy is a premiere academy of choice that focuses on accelerated instruction with pre-advanced placement (grade 9), advanced placement, and dual enrollment(college) courses options available to prepare students for post-secondary education.

If your child enjoys science, technology, engineering, and mathematics; thrives in engaging educational settings in a flipped learning environment; and enjoys and engages in problem solving and utilizing the design process to learn, then the VBHS Collegiate Academy is right for your child!

Unique ways your child can learn and grow here:

o Create the perfect curriculum pathway that will lead and prepare students to take AP classes

o Project-based learning with an emphasis on science, technology, engineering, and mathematics

o Advanced placement and dual-enrollment(college) instruction that simulates or is the collegiate experience

Unique internships/off-campus programs/scholarships that provide hands-on opportunities in STEM fields

o Fosters an environment of academic rigor with high expectations for all

Coordinator provides support through monthly meetings

o ASC Support Class is available for students new to accelerated academics

Advanced Placement: A program that expands high quality learning to students of all backgrounds

Dual Enrollment: Students are able to experience taking college courses on a college campus while still in high school through IRSC, Univ of FL, and Embry-Riddle

Aviation Assembly & Fabrication (20-21): Students are provided instruction in the foundational skills necessary for working in the aviation assembly and fabrication industries.

Automotive Maintenance and Light Repair: Students are provided instruction in the current automotive industry standards, techniques, service, and repair.

BioTechnology: Students are provided instruction in the cutting-edge industry of Biotechnology and can earn an industry certification, becoming Biotechnician Assistants.

Business Management and Analysis: Students are provided instruction in communication skills, forms of business ownership and organizational structures, supervisory/management functions and skills, accounting concepts and practices, business law concepts, leadership skills, business ethics, governmental regulations, human resources and management issues, financial and data analysis, database

Culinary Arts: Students are provided instruction in the preparation and presentation of a variety of foods and in safe/efficient work practices.

Digital Video Technology: Students are provided instruction in communication skills, leadership skills, human relations and employability skills, safe and efficient work practices, and preparation to assume responsibility for the overall production of digital video activities (e.g., scripts, lighting, camera operation, electronic news gathering, field/studio production, video editing).

Drafting: Students are provided instruction in the preparation in freehand sketching, drafting by hand and computer and 3D modeling

Marketing, Management, & Entrepreneurial Principles: Students are provided instruction in the technical knowledge and skills needed to prepare for further education and careers in the Marketing, Sales and Service career cluster; provides technical skill proficiency, and includes competency-based applied learning that contributes to the academic knowledge, higher-order reasoning and problem-solving skills,

Nursing Assistant/Home Health Aide: Students are provided instruction in health science and can earn certification in nursing assistance.

Web Application Development (20-21): Students are provided instruction in the fundamentals of programming and software development; procedural and object-oriented programming; creating web-based applications, including testing, monitoring, debugging, documenting, and maintaining applications.



Vero Beach Senior High School School Profile



ELECTIVES		
2D and 3D Art	HSE Direct Study	Weight Training
Accounting Applications	Humanities	World Religions
AP Art	Individual and Dual Sports	
AP French	Uindustry COOP ED-OJT	
AP Human Geography	Instrumental Techniques	
AP Psychology	Intro to Aeronautical Science	
AP Spanish	Introduction to Social Sciences	
Aerospace Science	Jazz Ensemble	
African-American History	Journalism	
AP Computer Science Principles	Legal Aspects of Business	
Automotive Maintenance & Light Repair	Management of Human Resources	
Band	Music Theory	
Basketball	Nursing Assistant	
Carpentry	Orchestra	
Ceramics and Pottery	Paint	
Chorus	Peer Counseling	
Comprehensive Fitness	Power Weight Training	
Comprehensive Law	Prep for Entrepreneurship	
Constitutional Law	Private Pilot Operations	
Digital Information Technology	Psychology	
Digital Video Technology	Self-Determination	
Drawing	Social and Personal Skills	
Eurythmics	Sociology	
Executive Internship	Spanish	
Fitness Issues for Adolescents	Student Success	
Fitness Lifestyle Design	Team Sports	
French	Theatre	
Health - Anatomy and Physiology	Transportation OJT	
Home Health Aide	Unmanned Aircraft Systems	
HOPE	Vocal Ensemble	
Hospitality and Tourism Direct Study	Volleyball	



Vero Beach Senior High School School Profile

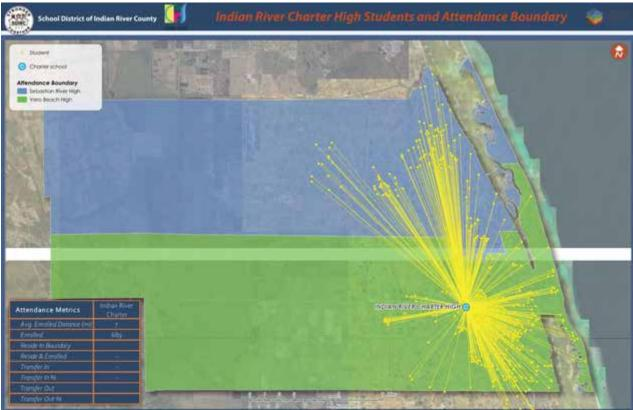


CLUBS		SPORTS	AWARDS
Vero's Helping Hearts Club	Q+ (Gender Acceptance) Club	Baseball - Boys	Advanced Ed Accredidation (2019)
Current Events Club	Green Team (Environmental Club)	Basketball - Boys/Girls	Gold & Silver School (18-19, 19-20)
International Club	H.O.S.A.	Cheerleading - Girls	5 Star School (2017, 2018, 2019)
TED-ED Student talks	Jam Club	Cross Country - Boys/Girls	"B" School - FLDOE (17-18, 18-19)
			Regeneron Science Talent Search
Youth Vote Iniative Club	Key Club (Dance Marathon)	Flag Football - Girls	2020 Scholar School
Tri-M Music Honor Society	Masterminds	Football - Boys	
Forces of Fusion Dance Team	Math Team/Math Competition	Golf - Boys/Girls	
Table Tennis	Model United Nations	Lacrosse - Boys/Girls	
#VBHS Magazine	Moot Court/ Mock Trial	Soccer - Boys/Girls	
Academic Games	Multicultural Club	Softball - Girls	
Arrowhead/Yearbook	Nintendopamine	Swimming - Boys/Girls	
Art & Mural Club MC	Red Cross Club	Tennis - Boys/Girls	
	Red Kettle Club (Student Arm of Salvation		
Arts and Crafts Club	Army)	Track - Boys/Girls	
Beach Volleyball	Republican Youth Group	Volleyball - Girls	
Best Buddies @ VBHS	Rowing Club	Weightlifting - Girls	
Campus Life	Sailing Club	Wrestling - Boys	
Chieftain	Science Research		
Coding Club	S.T.A.R.S.		
Comedy Club	Student Government		
Crossover Mission Club	Tribe Tutors		
D.A.R.E./S.A.D.D	The Vero Digital (Magazine)		
Dance Marathon	Yoga Club		
Debate Club	Young Adult Book Club		
Drama Club	Curlz		
Exchange Club			
Flavorz Latin Dance Club (Crew)			
F.R.I.E.N.D.S. (Finding Resources in Every			
Night & Day Situations)			



Indian River Charter High School School Profile







Wabasso School School Profile







School District of Indian River County

SDIR GE

Long-Range Facilities Master Planning Process

DRAFT

February 2021



TABLE OF CONTENTS

Acknowledgements	3
Introduction & Process	4
Data Background	
Facilities Condition	6
Enrollment	7
Capacity & Utilization	8
Proposed Programs	9
Next Steps	
Planning Challenges	11
Planning Process and Data Recommendations	12

ACKNOWLEDGMENTS

Development of a long-range facilities master plan requires input from many different sources. To develop the most comprehensive plan possible, this plan has been developed internally with District administration representing various departments.



Superintendent and Executive Leadership

Dr. David K. Moore, Superintendent Scott Bass, Deputy Superintendent of School Operations & Human Capital Pamela Dampier, Assistant Superintendent of Strategic Planning & Support Ron Fagan, Chief Financial Officer Cristen Maddux, Public Information Officer Richard Myhre, Assistant Superintendent of Curriculum & Instruction

School Board of Indian River County Brian M. Barefoot, Chairman District 5 Teri L. Barenborg, Vice-Chairman District 4 Dr. Mara Schiff, District 1 Jacqueline Rosario, District 2 Dr. Peggy Jones, District 3

District Committee Members

Nicholas Westenberger, Director of Facilities Planning & Construction Kelly Baysura, Director of Academic Success Jennifer Idlette, Director of Transportation Cynthia Emerson, Director of Instructional Innovation Camille Batory, Student Enrollment Coordinator

INTRODUCTION

Approach to Facilities Master Planning

Comprehensive facility planning requires an iterative process essential to maintaining the short and long-term well-being of a District's infrastructure. There is no 'boiler plate' approach to planning as every school district has a unique set of characteristics that set it apart from others. However, there are commonalities in the types of data and information that should be used to make both fact based and stakeholder-based decisions when the plan is developed.

We often use the analogy of a four-legged stool in which the seat represents the facilities, and that seat is supported by four legs of equal importance. The legs include:

- Educational Framework: Curriculum, Programs, Delivery Models, and Policy
- Demographics: Enrollment and the data that impact enrollment
- Condition: Physical Condition and Educational Adequacy
- Funding: Ability to fund and sources of funding

PURPOSE

Purpose of a Facilities Master Plan

The purpose of a facilities master plan is to create a road map for both short and long-term capital and maintenance needs of a District's educational and support facilities. The master plan should account for all facilities in the District's portfolio, as all are connected in a way in which the actions to one facility will have a domino impact as to what will happen to the next. Experience tells us that it is unlikely that any school district can fund all the facilities needs identified in the plan. Therefore, a plan becomes an exercise of identifying all the needs and utilizing a prioritization approach based on the data, educational framework, stakeholder input and the unique culture of the District.

PLANNING INFLUENCES

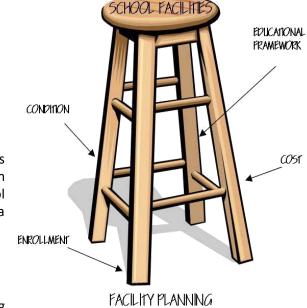
Considerations

The uniqueness of every District's facilities master plan is the factors that influence development of options and solutions. SDIRC is moving forward on exciting choice programs opportunities that will shape how facilities will be used in the future, and this was just one of the factors, other factors include:

- Aging Facilities
- Aligning to the African American Achievement Plan
- Grade configuration changes

- Charter School Influence
- Imbalance of utilizationPost COVID response to education
- This plan attempts to respond to these challenges, however, as in most planning processes, solving one factor can often conflict with solving other factors. Note, that this is a facilities plan that is influenced by operational and curricular factors, facilities are intended to support and react to these factors, but facilities are often not the holistic solution.





Facility Condition

Enrollment

Capacity

Programs

Facility Planning Data



PROCESS OVERVIEW

Data Collection & Analysis

Facility Condition

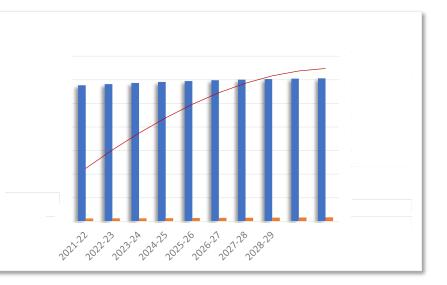
The educational facilities in SDIRC constitute approximately three-million square feet and have an original average age of 40 years. The estimate replacement value of school facilities is approximately \$660 million in 2021 dollars. Industry standards suggest that in order to maintain the physical condition of a facility, there should be an annual investment between 2% and 4% value for maintenance and upkeep. That calculates to an annual maintenance and repair budget of \$19.5 million annually just to maintain current condition of facilities with no improvement to the educational spaces for changing curriculum.

It is estimated the current systems deficiencies (age and repair) total \$280 million or a renovation vs. replace index of 44%. This is not a reflection of poor attention to the needs of facilities; it is typically due to lack of funding and resources necessary to keep up with deterioration of buildings and their systems. Overall, 44% does not warrant crisis, but does indicate need, and if left to continue at the current rate of spending, condition of facilities will decline if not supplanted with increased investments in the future.

The following chart and graph illustrate that if the escalation of deficiencies in 3% annually and facilities (only funding) is 4% annually, that after 10 years SDIRC would invest over \$72 million into facilities improvements (systems only) and would increase the costs of repairs in the future.

	Current Year*	Annual Escalation	2021-22	2022-23	2023-24	2024-25	2025-26	2026-27	2027-28	2028-29	2029-30	2030-31	Totals
Capital Renewal	\$ 280,000,000	1.03	\$ 288,400,000	\$ 290,872,000	\$ 293,170,960	\$ 295,281,801	\$ 297,188,595	\$ 298,874,527	\$ 300,321,848	\$ 301,511,832	\$ 302,424,729	\$ 303,039,714	
Estimated Funding Stream		1.04	\$ 6,000,000	\$ 6,240,000	\$ 6,489,600	\$ 6,749,184	\$ 7,019,151	\$ 7,299,917	\$ 7,591,914	\$ 7,895,591	\$ 8,211,414	\$ 8,539,871	\$ 72,036,643
Capital Renewal after funding			\$ 282,400,000	\$ 284,632,000	\$ 286,681,360	\$ 288,532,617	\$ 290,169,444	\$ 291,574,610	\$ 292,729,934	\$ 293,616,241	\$ 294,213,314	\$ 294,499,843	\$ (14,499,843)

*Estimated





PROCESS OVERVIEW

Enrollment

SDIRC's overall enrollment has remained stable during the previous 10-year period. Projections indicate that there is likely going to be a small decrease in enrollment in the next 5 years. The charts on the left indicate in colors where enrollment is lower (green) and where enrollment is increasing (red).

Due to the increased kindergarten and first grade enrollment SDIRC experienced in the 2010 to 2012 school years, SDIRC is currently experiencing growth in the middle and high school grade levels. This trend is likely to change as recent early grades enrollments have decreased in recent years, coupled with slight decline in birth rates in Indian River County, these factors will create this decrease in enrollment.

Declining projections for enrollment are not alarming for SDIRC as the trend lower is mild, therefore the impact on utilization of facilities will be minimal. Projections can also change based on factors beyond the control of the District and should be reviewed often in the process of implementing a facilities plan.

Response to COVID

It is still unclear how enrollment, birthrates, housing, all the factors when determining future enrollment, will be impacted by the COVID pandemic. Also, it is difficult to determine how much enrollment will impact utilization of facilities in the future, not knowing how educational delivery models, particularly virtual learning, will be post pandemic. This informaton is to suggest that enrollment and building usage should be monitored closely in coming months and years to understand the total impact of these times.

Historic Enrollment

Year	KG	1st	2nd	3rd	4th	5th	6th	7th	8th	9th	10th	11th	12th	Total
2009-10	1,298	1,364	1,319	1,350	1,312	1,322	1,365	1,343	1,340	1,590	1,338	1,271	1,238	17,450
2010-11	1,357	1,322	1,362	1,315	1,308	1,326	1,362	1,383	1,355	1,532	1,423	1,209	1,203	17,457
2011-12	1,385	1,402	1,352	1,390	1,299	1,325	1,317	1,375	1,413	1,539	1,389	1,304	1,152	17,642
2012-13	1,315	1,437	1,362	1,416	1,324	1,302	1,356	1,338	1,397	1,559	1,402	1,267	1,232	17,707
2013-14	1,306	1,377	1,429	1,449	1,331	1,343	1,323	1,396	1,375	1,611	1,387	1,236	1,190	17,753
2014-15	1,313	1,353	1,376	1,495	1,362	1,377	1,345	1,332	1,416	1,546	1,462	1,264	1,149	17,790
2015-16	1,247	1,342	1,355	1,467	1,425	1,389	1,381	1,379	1,373	1,514	1,398	1,290	1,227	17,787
2016-17	1,267	1,270	1,336	1,460	1,345	1,388	1,420	1,383	1,408	1,511	1,436	1,277	1,227	17,728
2017-18	1,200	1,324	1,274	1,409	1,377	1,395	1,403	1,399	1,359	1,512	1,411	1,362	1,257	17,682
2018-19	1,179	1,243	1,311	1,396	1,279	1,370	1,387	1,417	1,383	1,526	1,447	1,313	1,317	17,568
2019-20	1,279	1,222	1,259	1,406	1,296	1,304	1,351	1,403	1,433	1,606	1,398	1,373	1,232	17,562

Projected Enrollment

Year	KG	1st	2nd	3rd	4th	5th	6th	7th	8th	9th	10th	11th	12th	Total
2020-21	1,227	1,200	1,242	1,372	1,247	1,313	1,361	1,421	1,420	1,594	1,421	1,384	1,282	17,482
2021-22	1,225	1,173	1,220	1,353	1,215	1,294	1,351	1,429	1,429	1,613	1,422	1,404	1,292	17,421
2022-23	1,222	1,147	1,199	1,335	1,182	1,275	1,342	1,437	1,439	1,633	1,424	1,424	1,302	17,360
2023-24	1,220	1,120	1,177	1,316	1,150	1,256	1,333	1,445	1,448	1,653	1,425	1,444	1,312	17,299
2024-25	1,218	1,093	1,155	1,297	1,118	1,238	1,323	1,454	1,458	1,673	1,426	1,464	1,322	17,238
2025-26	1,215	1,067	1,133	1,279	1,085	1,219	1,314	1,462	1,467	1,693	1,427	1,485	1,332	17,177





PROCESS OVERVIEW

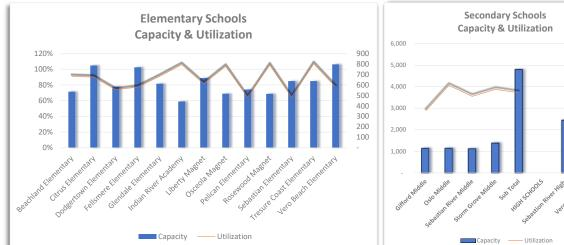
Enrollment & Capacity

A key objective to the facilities master plan is to align enrollment to the capacity of facilities. Ideally, schools will equally distribute student enrollment that align appropriately to the capacity of each building. What is of equal importance, is as students progress into higher grades, that the 'feeder pattern' of schools offers enough capacity as students matriculate.

This information will influence decisions and recommendations that include:

- Future boundaries of schools
- Additions or renovation actions for facilities
- Alignment of student enrollment and programs as students progress to next grade level buildings
- Number of Schools in the future

		FISH Capacity	SDIRC Capacity Permanent	Sq. Ft. Per Student	2019-20 Enrollment	Utilization (FISH)	Utilization (SDIRC)
grade level buildings	ELEMENTARY SCHOOLS						
0	Beachland Elementary	580	536	199.0	487	84%	91%
	Citrus Elementary	892	786	129.1	707	79%	90%
	Dodgertown Elementary	584	584	201.5	432	74%	74%
	Fellsmere Elementary	787	769	139.1	594	75%	77%
	Glendale Elementary	702	612	124.1	557	79%	91%
	Indian River Academy	604	442	148.8	468	77%	106%
	Liberty Magnet	666	666	158.8	543	82%	82%
	Osceola Magnet	557	517	158.3	536	96%	104%
	Pelican Elementary	654	556	132.3	357	55%	64%
ondary Schools city & Utilization	Rosewood Magnet	543	515	163.2	543	100%	105%
	Sebastian Elementary	637	637	134.5	411	65%	65%
120%	Tresure Coast Elementary	799	637	174.4	681	85%	107%
100%	Vero Beach Elementary	796	796	138.8	616	77%	77%
80%	Sub Total	8,801	8,053		6,932	79%	86%
00%	MIDDLE SCHOOLS						
60%	Gifford Middle	1,022	1,136	118.9	653	64%	57%
40%	Oslo Middle	1,026	1,140	133.4	926	90%	81%
	Sebastian River Middle	1,145	1,119	137.3	905	79%	81%
20%	Storm Grove Middle	1,243	1,382	121.4	1,071	86%	77%
0%	Sub Total	4,436	4,777		3,555	80%	74%
Made sub land the superior superior search the	HIGH SCHOOLS						
Made sur road scools and the sure and the sure of the	Sebastion River High	2,318	2,440	145.8	1,925	83%	79%
HIU Destion Vero	Vero Beach High	2,918	3,012	121.8	2,935	101%	97%
9 ⁶	Vero Beach Freshman Center						
Capacity —— Utilization	Sub Total	5,236	5,452		4,860	93%	89%



PROGRAM INFLUENCE

Elementary Choice

A primary influence on this facilities plan is district-wide elementary school choice. Offering schools of choice on a district-wide perspective can present a challenge for facilities for several reasons:

- 1. Offering appropriate educational spaces that support the program offering;
- 2. Creating an articulation of program and capacity for academic continuity;
- 3. Balancing 'neighborhood' opportunities with program accessibility;
- 4. Though not facilities, transportation impact and sustainability;

The facilities plan should reflect the academic and curriculum changes the district will make. A facilities plan should provide flexibility, as curriculum changes occur much more frequently than changes in facilities, therefore the plan should create ample capacity, appropriate flexible spaces, and updated systems for healthy, safe schools.

Schools	Program
Beachland Elementary	STEAM School of Enrichment
Citrus Elementary	School of Community Citizenship
Dodgertown Elementary	STEAM Tech
Fellsmere Elementary	Dual Language
Glendale Elementary	School of Science and Engineering
Indian River Academy	Aerospace & Robotics
Liberty Magnet	International Baccalaureate
Osceola Magnet	Mathematics & Engineering
Pelican Island Elementary	Environmental Science
Rosewood Magnet	STEAM & CORE Knowledge
Sebastian Elementary	School of the Arts
Treasure Coast Elementary	Marine Science
Vero Beach Elementary	Project Based Learning



Next Steps





Future Facilities Challenges

SDIRC's facilities master plan includes many data points that all have an influence on facilities. As referenced in the "4-Legged Stool" analogy, each of the data points presented necessitate facility actions that changes in the District that will occur.

Demographics & Enrollment

- Indicators of slightly declining enrollment
 - Decreased percentage of school age population
 - Stable but lower birth rates
 - Smaller enrollments replacing larger enrollments in the next five years
- Immediate pressures of middle and high school enrollment will change based on elementary enrollment
- Utilization of facilities is unbalanced
- Middle School capacity is much higher than enrollment needs
- African American Achievement plan compliance

Condition- Physical and Educational

- Current deficiencies estimated around \$280 million
 - Funding will not match facilities needs
 - Current funding levels will not maintain current condition of facilities
- Educational spaces will be challenged to meet future program needs
 - Specialized elementary programs

Educational Framework

- Impacts of district-wide elementary school choice
 - Why are boundaries important when there is school choice
- Elementary district wide magnet programs
 - Choice vs. Magnet
- High School Program Delivery
 - Future learning models, post COVID
- Middle School delivery models
 - Jr. High vs. Middle School teaming model
 - Impact on utilization

Financial

- Investment into existing facility systems maintenance and renovations
- Transportation costs of district-wide elementary choice
- Future replacement of schools



Facility Planning Recommendations

By identifying the challenges that SDIRC will experience through the data analysis, the District should now focus on a facility planning process that will put in place a road map for facilities that will meet the current and future facilities needs. The following are process and potential solutions that can be achieved by engaging in a formalized planning process.

Community Engagement

- It is recommended that SDIRC engage the community in the discussion regarding future facilities needs in the district.
- Process should include smaller focus groups and a broader reach to the community to provide feedback on potential facility options and solutions to the demands of the data.
- Community process should be conducted during the school year and not summer in an effort to engage the maximum number of participants as possible.
- Process could include both in person and online engagement opportunities.

Response to Data

- Enrollment
 - Balance of utilization and maximize space
 - School choice
 - boundary solutions
- Plan should include geographic and programmatic continuity.
- Explore grade configuration models within choice concept
 - Potential for K8 schools
- Conduct a facility condition assessment and educational adequacy assessment to provide accurate data source for current condition of existing facilities. This will assist SDIRC in budget planning for infrastructure improvements.
- Create a 5, 10, 15-year plan for facilities renovations and replacements.
- Financial
 - Utilize existing data that provides School Board with future facilities costs;
 - Explore limited boundary choice that achieves educational goals AND is operationally affordable

Process Recommendation

Facility Master Plan Community Engagement

March – June 2021

- Identify focus groups
 - Share data, feedback
 - Educational Framework feedback
 - School Choice, Magnets, Grade Configuration models, High School models
- Develop Options Scenarios based on focus group feedback
- Vetting of Options with broad-based community meetings
- Draft Recommendations
- Report to School Board

District-wide Boundary Planning

June - October 2021

- Data Development and Organization
- Establish Boundary Framework
- Identify Boundary Focus Groups
- Conduct Focus Group Work Sessions
- Work Session Analysis Boundary Scenario Development
- Broad based community meetings to provide feedback to boundary scenarios
- Develop Draft recommendations
- Report to School Board

Process descriptions are broad descriptions and will be specifically defined as the district engages into the planning process.



Joint Plan Section VIII – Transportation

Joint Plan Section VIII – Transportation

Required Goal: The School District will continue to operate under the requirements of the 1967 Order with respect to transportation, which mandate (1) no student shall be segregated or discriminated against on account of race or color in any service, activity, or program, including transportation, and that (2) where transportation is generally provided, buses must be routed to the maximum extent feasible in light of the geographic distribution of students, so as to serve students assigned in accordance with the provisions of this plan. *Joint Plan Section VIII Page 7*

Action Steps

- Provide school transportation depot stops district wide to schools of choice.
- Review school choice applications submitted for the 2021-2022 academic year to analyze and identify any revisions in needs related to school transportation depot stops for school choice.

Staff Responsible

S. Bass, Deputy Superintendent

J. Idlette, Director of Transportation

Considerations for Monitoring Progress

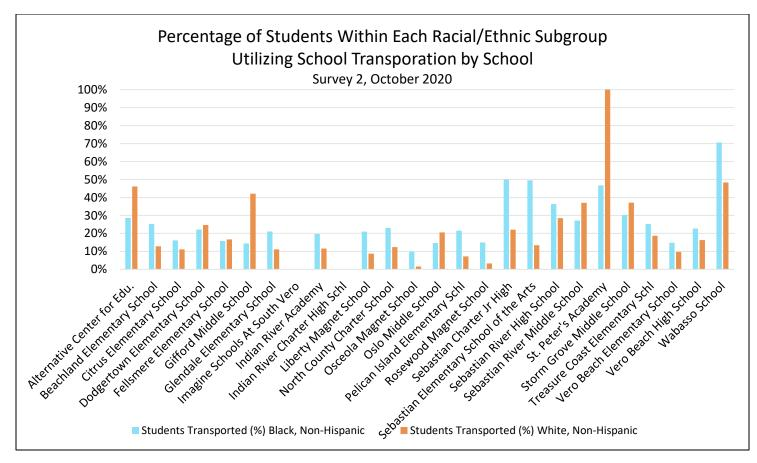
- How many depot stops are being offered districtwide to support access to school choice?
- What needed revisions were identified related to school transportation depot stops for the 2020-2021 academic year? What designated timelines have been set for implementation of these revisions?
- What percentage of students utilizing school transportation depot stops are African American?

Artifacts of Actions Taken: List of school transportation depot stops, summary of review of 2021-2022 school transportation depot stops needs.

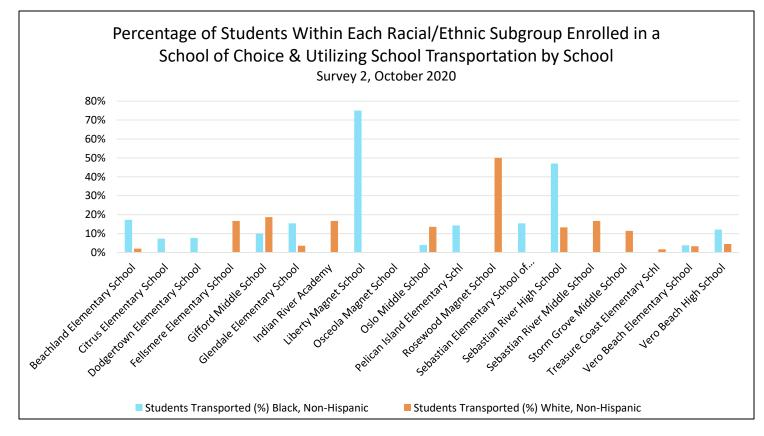
Progress Update

To increase student access to school choice, school transportation is provided through the District's Depot Stop program. Currently, all bus stops serve as bus depot stops for accessing transportation to a student's school of choice. With regard to students accessing bus depot stops for school choice, 31% of all students transported for school choice are African American students.

Through the School Choice Parent/Family Survey noted earlier in the Joint Plan Section VII – Student Assignments, parents have identified "expanded transportation" to a school of choice as a factor impacting enrollment in a school of choice. As a result, it is important that continued and focused efforts to publicize the availability of school transportation depot stops district wide be made as specifically related to school choice enrollment.



Note: Please note that charter schools are responsible for arranging school transportation for their school site. Imagine Schools at South Vero and Indian River Charter High School do not provide school transportation.



Joint Plan – District Progress Update – Action Steps & Artifacts January 2021 - March 2021



Joint Plan Explanation of Artifacts for Action Steps

School District of Indian River County #SDIRCStrongerTogether

Date: 2/19/2021

Office/Department(s): Office of Human Capital and Operations

Report generated by: Jennifer Idlette, Director of Transportation

Action Steps 1 & 2: Joint Plan Section VIII - Transportation Action Step:

- Provide school transportation depot stops district wide to schools of choice.
- Review school choice applications submitted for the 2021-2022 academic year to analyze and identify any revisions in needs related to school transportation depot stops for school choice.

Explanation of Evidence: The opportunity for every child in SDIRC to choose a school based on his/her interests as well as family preference has increased due to the expansion of our Depot Stop program. School Choice Applications were due January 15th. The attached Choice School enrollment data indicates the % of African American students approved to attend school of choice during the 2021-2022 school year. The window will re-open on March 1, 2021 as a rolling enrollment process. If a parent wishes to have his/her child attend a school of choice, transportation is provided through our Depot Stop Program. The parent must take the child to the closest bus stop for the choice school and the student will be transported from that Depot Stop to the choice school and back. Please see attached School Choice Expo flyer which explains the program. Also attached is the School Board Memo referencing approval for all bus routes for the 2020-2021 school year and the IRCSD School Bus Route Schedule information flyer.

Results of ActionAll bus stop locations will continue to serve as depot stops for choice schools. At this time,
African American students represent 30.6% of all students transported for choice school or
2.58% of the 8.41% of all choice enrolled students utilizing depot stops.

Reflection/Next Steps: There will be continued monitoring of choice enrollment data and the Director of Transportation will continue to be open to feedback from all stakeholders to improve the system if needed for the following school year.

		pred for zozz-z		
School	African American	Other	Total	Percent
BES	6	37	43	14%
CES	3	12	15	20%
DES	1	0	1	100%
FES	1	4	5	20%
GES	10	31	41	24%
IRA	5	3	8	63%
LMS	16	95	111	14%
OMES	22	82	104	21%
PIE	1	13	14	7%
RMS	30	66	96	31%
SES	4	2	6	67%
TCE	2	17	19	11%
VBE	4	17	21	19%
GMS	5	14	19	26%
OMS	9	14	23	39%
SRMS	7	30	37	19%
SGMS	13	54	67	19%
SRHS	1	6	7	14%
VBHS	0	4	4	0%
Total	140	501	641	22%

SDIRC Magnet and Choice Accepted for 2021-2022



School Choice Expo

Transportation Information

School District of Indian River County Transportation Department

We are excited to support families with school bus transportation to & from your school of choice!

> Once notified of acceptance to your school of choice, simply follow the steps below!

Call (772) 978-8801 and press #2 for the Routing Dept. stop by our office located @ 5235 41st Street

*the closest stop location for your school of choice will be provided. Stops are not guaranteed to be within walking distance; which may require parent's assistance. K and 1st grade parents must provide supervision at stop location during AM & PM

Safety First Is Safety Always!

SCHOOL BOARD MEMORANDUM THE SCHOOL DISTRICT OF INDIAN RIVER COUNTY 6500 57 th Street VERO BEACH, FL 32967 David K. Moore, Ed.D. • Superintendent	 Date/Time Completed <u>6/29/20 11:00 AM</u> Presentation: Provide talking points Consent: Renewal Action: New items, Items with significant changes Discussion: Board Workshop/Be Guest Contract Attached with scope of work to be completed Board Attorney Approved Contract(s) signed 			
TO: Scott Bass, Deputy Superintendent of Human Ca	apital & Operations			
FROM: Jennifer Idlette, Transportation Director	SUBJECT: 2020-2021 IRCSD School Bus Routes			
Board Meeting Date: July 21, 2020				
	n School Bus Routes. Stop locations along with AM & PM routes that will provide students transportation to and from			
An Equal	Opportunity Agency			

An Equal Opportunity Agency



School Opens Monday, August 10, 2020

IMPORTANT INFORMATION PLEASE READ CAREFULLY

- 1. Students residing within a two-mile radius of the school they attend are not eligible for transportation.
- 2. Bus transportation is not provided to the location of babysitters, day care facilities, work or to a friend's home.
- Students are expected to be at the designated bus stop location at least 5-7 minutes prior to the AM scheduled bus arrival time. In accordance with Florida Statues, parents must arrange for supervision at bus stop locations for PK/K/1st grade students.
- 4. Students are to respect the property of others and maintain good behavior while at bus stop locations. If misbehavior occurs at bus stop location, consequences will be assigned per the student Positive Climate Code of Conduct.
- Requests for stop changes or additions must be requested through the routing department and approved by the director of Transportation.
- 6. Registration forms will be distributed to students during the 1st week of school. It is mandatory that parents complete all required information including emergency contact information and return asap, so in the event we need to contact you, we can do so. In the event the bus registration is not returned; the student will lose the privilege of riding the bus until the form is submitted.
- 7. F.E.F.P.-SCHOOL Bus Funding Survey Periods will occur in the following months: Survey #2- October 11th 15th & Survey #3- February 7th 11th. The School District receives state funding for transporting students who reside 2 or more miles from their assigned school or lives in a hazardous walking area. To insure adequate funding (money to support providing transportation to your student) please be sure your children ride the bus at least once during these designated FEFP survey periods. Students enrolled under School Choice are eligible for school bus transportation.

ALL PRE-K/K/1ST GRADE PARENT/GUARDIAN INFO

Please purchase and place a bookbag tag with your student's full name, physical address, bus route number, grade level and School name. this helps transportation professionals to make sure students of this your age are getting off at the proper stop Location. Without proper identification, it is difficult for bus operators/attendants to assist. It is the parents' responsibility to arrange for supervision at 5-7 minutes prior to bus stop during AM/PM stop times. Failure to do so, will cause the driver to have to return to your stop beyond dropping all other students at their stop locations. At the 3rd occurrence of no supervision at stop location, the Department of Children Family Services will be contacted and informed on violation to the policy.

ALL PARENTS/GUARDIAN INFO

For the first ten days of school, until route times are firmly established, please have your student to the bus stop location at least ten minutes prior to scheduled pickup times. Please be aware as bus ridership increases/decreases, bus stop AM/PM times are subject to change.

During the school year buses, may be delayed due to a substitute driver being assigned, mechanical failures, road detours Train or rainy weather may occur at any time causing your child's bus to run late. Our first concern is always the safety and Well-being of our students. Thank you for your patience and understanding.

ACE/IB PROGRAM TRANSPORTATION

ACE/IB program students residing outside of the SRHS, attendance zone in need of transport to/from SRHS, must contact SRHS administration for transportation information/arrangements.

All school buses are owned and operated by the School District of Indian River County. Each are equipped with video Surveillance cameras. Videos are viewed randomly for ensuring proper school bus behavior and providing transportation Professionals ongoing training throughout the year.

The Director of Transportation, Operations Managers and/or Principal of students in which a bus violation is reported, will Have access to view for investigative purposes to determine actual events. Videos are confidential and are not open to Viewing by anyone outside of School District Personnel.

> SUB DRIVERS NEED – CDL TRAINING/TESTING PROVIDED @ NO COST PLEASE APPLY ONLINE @ www.indianriverschools.org or call (772) 564-3098

Joint Plan Section IX – Extracurricular

Joint Plan – District Progress Update – Action Steps & Artifacts January 2021 - March 2021

Joint Plan Section IX – Extracurricular

Required Goal: The School District will continue to operate under the requirements of the 1967 Order with respect to extracurricular activities, which mandates that no student shall be segregated or discriminated against on account of race or color in any service, activity or program, including athletics or other extracurricular activity, and all such programs conducted by the School District shall be conducted without regard to race or color. *Joint Plan Section IX Page 8*

Actio	n S [.]	ter	os
	··· •		

- Initiate the development of a resource to be made available via various forms of media to communicate the range of extracurricular activities available to students.¹
- Conduct needs analysis with secondary school athletic directors and administrators related to factors impacting equitable access to extracurricular activities.²
- Hold African American Student Council meetings at high schools to continue to gather feedback related to their perceptions of their school experiences.²
- Gather and summarize feedback from students related to perceptions and factors affecting equitable access to extracurricular activities.²

Staff Responsible

S. Bass, Deputy Superintendent P. Dampier, Assistant Superintendent of Strategic Planning & Support Services E. Seymour, Director of Advocacy, Athletics, & Student Activities C. Maddux, Public Information Officer Julie Kastensmidt, Program Specialist for Support Services Elizabeth Diehl, Data Analyst & Project Manager Considerations for Monitoring Progress

- What barriers have students identified related to the equitable participation in extracurricular activities?
- What is the overall percentage of African American students participating in school-sponsored extracurricular activities? Has this percentage increased over time?
- Are there specific extracurricular activities for which racial/ethnic disparities in participation can be identified?

Action steps also support the following recommendations made by the 2019 Equity Committee:

¹Ask extracurricular clubs to provide their requirements to participate.

²Establish resources and policies for equity with those activities.

Artifacts of Actions Taken: Draft of resource outlining extracurricular activities, summary of needs analysis related to extracurricular activities, meeting dates and agendas for African American Student Councils, summary of student feedback.

Progress Update

African American Student Achievement Councils have been established at secondary schools and continue to meet during Quarter 3 to gather feedback from African American students on their perceptions and feedback related to their school experiences. Updates on information gathered through these meetings will be provided through the Quarter 3 District Update on the African American Achievement Plan. In addition, on February 2, 2021, feedback was gathered from students participating the Superintendent's Student Advisory Council related to equitable access to extracurricular activities. Examples of barriers shared by students related to equitable access to extracurricular activities included: costs, transportation, time constraints, lack of experience with a sport, and a lack of awareness/poor communication about extracurricular opportunities. Based upon feedback provided by students at the December 2020 and February 2021 Superintendent's Student Advisory Councils, it was determined that a resource to communicate the range of extracurricular activities should be developed, with the development of this resource being initiated during Quarter 3. Additional feedback related to equitable access to extracurricular activities has been communicated to the Director of Advocacy, Athletics, & Student Activities for future action planning.

Due to school closures, numerous cancellations of extracurricular activities, and varied instructional models implemented during the 2020 calendar year, the data related to extracurricular activities for Quarters 1 and 2 is not considered a reliable reflection of student representation and participation in the range of extracurricular activities provided by the District. Given that the majority of students have returned to the brick and mortar settings for Quarter 3, an update on the representation of students in extracurricular activities will be provided through the District Quarter 3 Update for the District Strategic Plan and African American Achievement Plan. Additionally, an update will be provided to the Equity Committee at the next scheduled meeting.



Joint Plan Explanation of Artifacts for Action Steps

School District of Indian River County #SDIRCStrongerTogether

Date:

2/18/2021

Office/Department(s)	: Office of Communications
	Department of Advocacy, Athletics, & Students Activities
Report generated by:	Cristen Maddux, Public Information Officer
Action Step (please include the description provided in the District Progres Update Joint Plan):	Joint Plan Section IX – Extracurricular Action Steps: Initiate the development of a resource to be made available via various forms of media to communicate the range of extracurricular activities available to students.

Explanation of The Office of Communications worked with the Department of Student Advocacy **Evidence:** and Mr. Seymour to review athletic and extracurricular information submitted by schools and discussed ideas for collecting more information that would be helpful to our students and families. The Office of Communications reached out to high schools to confirm and request submission of additional athletic and/or extracurricular activities and provide the current demographic breakdown participating in each program. Our Superintendent's Student Advisory Council provided feedback regarding the activities and athletics available at their schools and whether or not they felt that these athletics and activities met and supported the needs of a diverse school population, both culturally and educationally. 11 out of 20 students on the Superintendent's Student Advisory Council "strongly agreed" that extracurricular activities offered on their campuses were still able to meet, and were available to everyone both in-person and/or online, with COVID-19 health and safety precautions in place. 2/20 students "strongly agreed" that the activities provided by the schools were considered "diverse." When asked about equitable participation of students in extracurricular activities, responses indicated that students thought there was the opportunity for all students to participate, however, there is a need for increased communication of the range of extracurricular activities available at each school. Based on this information, the Office of Communications researched various communication platforms to determine which would be best to create a resource for families, students, and staff that can communicate the extracurricular activities and athletics offered at each school, and districtwide.

Results of Action Taken:

Through the Office of Advocacy, we have collaborated to collect information and feedback regarding athletic and extracurricular activities from the Superintendent's Student Advisory Council and SRHS and VBHS African American Student Councils. This information gives us a foundation for our next steps of creating and advertising an activity/athletic resource guide for students and families that will be available and promoted on school campuses, and all SDIRC communication platforms both digitally and in hard copy, upon request.

Reflection/Next Steps: We will work collaboratively with the SDIRC Office of Advocacy to create a digital resource to highlight the extracurricular and athletic activities offered at each school. We will reach out to middle schools and elementary schools to collect information on each school's athletics and extracurricular activities to create an activity catalog for those grade levels, in addition to the catalog that we are creating for high schools. We will survey organizations and school councils/clubs with a high participation of African American students to elicit feedback regarding ideas for extracurricular activity offerings available at schools and responsive to the culture and interests of our students. We will collaborate with the Office of Advocacy to schedule a Facebook Live to highlight all athletics and activities that are available at each school. The Facebook Live will be promoted on all SDIRC communication platforms, and we will follow up with individuals and organizations that were contacted to ensure they have the materials available to assist in communicating the athletic and extracurricular offerings across the district. Our office will continue to contact community leaders to discuss the best places to distribute information regarding athletics/extracurricular activities to families who do not have access to the internet, and elicit input and ideas regarding areas to target with information, and the type of communication that is most appropriate for that area/population. An email distribution group of community leaders will be collected and compiled to share information quickly and efficiently, as it is shared online. This information can be printed and distributed directly by these community members and their organizations, or they can request for hard copies of the information to be delivered to specific locations. Based on the feedback from students in the community and the decisions made by our school leadership, additional extracurricular activities can be added to our digital activity/athletics resource guide as they are offered.



Joint Plan Explanation of Artifacts for Action Steps

School District of Indian River County #SDIRCStrongerTogether

2/19/2021 Date: Office/Department(s): Office of Human Capital and Operations Report generated by: Eric Seymour, Director of Advocacy, Athletics, and Extracurricular Activities **Action Steps:** Joint Plan Section IX - Extracurricular Action Steps: Initiate the development of a resource to be made available via various forms of media to communicate the range of extracurricular activities available to students. Conduct needs analysis with secondary school athletic directors and administrators related to factors impacting equitable access to extracurricular activities. Hold African American Student Council meetings at high schools to continue to gather feedback related to their perceptions of their school experiences. Gather and summarize feedback from students related to perceptions and factors • affecting equitable access to extracurricular activities. **Explanation of** Each school site as well as the district website advertises extra-curricular activities either **Evidence:** through social-media, newsletters, and/or school websites. Attached are monthly updates from the Director of Advocacy, Athletics, and Extracurricular Activities showing progress monitoring of extra-curricular activities available to students at the high-school level. Meeting dates for VBHS and SRHS's African American Student Council meetings are listed. Barriers are provided as well as possible solutions. These barriers listed are from discussions with the Athletic Directors and administration. Survey information from October 2020 is attached which lists barriers that may hinder a student's ability to properly prepare or hold a position throughout a season; athletic or academic. This feedback was solicited from students. **Results of Action** Continued progress monitoring of all activities will continue to ensure equitable access. The Taken: SDIRC Athletic Handbook has been finalized and will be distributed to all Athletic Directors. This handbook defines overall expectations of coaches including mandatory professional development which will include Diversity Training. The manual will be available on the District Manuals site. Continued advertising of all extra-curricular activities as well as athletics will be made a priority.

Reflection/Next Steps: The next step is to establish the Good Cause Committee and policies. This will define eligibility standards for extracurricular activities. Having structured standards will also provide equity across all campuses.

Develop a process to identify the current needs and supports for equitable participation in extracurricular activities (e.g., cheerleading, lacrosse, soccer and orchestra).

Evidence of Progress Monitoring:

• Results of student committee meetings to share opportunities to diversify extracurricular activities (schools)

Γ	Oct 8, 2020	11:20-11:50am	RM W-106	COMPLETE
F	Nov 5, 2020	11:20-11:50am	RM W-106	COMPLETE
F	Dec 3, 2020	11:20-11:50am	RM W-106	COMPLETE
F	Jan 14, 2021	11:20-11:50am	RM W-106	COMPLETE
F	Feb 4, 2021	11:20-11:50am	RM W-106	
F	Mar 4, 2021	11:20-11:50am	RM W-106	
F	April 1, 2021	11:20-11:50am	RM W-106	
F	May 6, 2021	11:20-11:50am	RM W-106	
_				

SRHS AASC MEETING SCHEDULE

VBHS AASC MEETING SCHEDULE

Oct 20, 2020	2:15-3:15pm	Conference Rm	COMPLETE
Nov 3, 2020	2:15-3:15pm	Conference Rm	COMPLETE
Nov 17, 2020	2:15-3:15pm	Conference Rm	COMPLETE
Dec 1, 2020	2:15-3:15pm	Conference Rm	COMPLETE
Dec 15, 2020	TBD	TBD	COMPLETE
Jan 5, 2021	2:15-3:15pm	Conference Rm	COMPLETE
Jan 19, 2021	2:15-3:15pm	Conference Rm	

Feb 2, 2021	2:15-3:15pm	Conference Rm	
Feb 16, 2021	2:15-3:15pm	Conference Rm	
Mar 2, 2021	2:15-3:15pm	Conference Rm	

Key Topics:

Fundraising - To provide support to athletes that struggle financially.

December 17, 2021

- Initiated the first conversations with parents of the African American Student Council students so that parents may reflect on concerns regarding participation in extracurricular activities. Meetings will be ongoing.
 - The conversations with parents have presented an interest in the development of an African American Parent support group in the community.
 - Three Zoom meetings have been held (December 17th, December 31st, January 14th).

January 14, 2021

- The SDIRC Athletic Handbook has been finalized and will be distributed to all Athletic Directors defining overall expectations of coaches including mandatory professional development which will incorporate Diversity training. The manual will now be available on the District Manuals site.
 - Three zoom meetings have been held (December 17th, December 31st, January 14th).

Develop a process to identify the current needs and supports for equitable participation in extracurricular activities (e.g., cheerleading, lacrosse, soccer).

Evidence of Progress Monitoring:

 Results of student committee meetings to share opportunities to diversify extracurricular activities (schools).

SRHS AASC MEETING SCHEDULE

Mar 4, 2021	11:20-11:50am	RM W-106	
April 1, 2021	11:20-11:50am	RM W-106	
May 6, 2021	11:20-11:50am	RM W-106	

VBHS AASC MEETING SCHEDULE

Feb 16, 2021	2:15-3:15pm	Conference Rm	
Mar 2, 2021	2:15-3:15pm	Conference Rm	

Key Topics:

Funding for Middle School Lacrosse and the postponement of two Middle School Lacrosse programs due to COVID.

January 7, 2021

The SDIRC Middle & High School Handbook was finalized and uploaded to the District website.

 Sections relative to this topic; Professional Development for Coaches, Gender Equity, & Eligibility of Athletes (Good Cause).

January 22, 2021

Barrier: Several High School students mentioned that there was less opportunity for a student to make a High School Lacrosse team if he or she did not have the proper training and finances to participate while in Middle School.

Solution: After several discussions with Middle School Athletic Directors, it was

apparent that two of the four Middle Schools would not host Lacrosse this school year. Prior to the start of the regular season schedule, a "Middle School Lacrosse Program" through the Recreation Department and under FHSAA guidelines was formed allowing under privileged students to represent each school that could not establish a team.

February 1, 2021

Good Cause Committee Policy Established

Good Cause Procedures, Athletics – Eligibility standards for extracurricular activities.

	White	Hispanic	Black/African Multiracial	Multiracial	Asian/	American
			American		Pacific Islander	Indian
SPORT						
Bowling	10	1				
Cheerleading	15	3	4	1		
Cross Country	15					
Football	32	5	20	6		
Golf	5				1	
Swimming	6	3		1		
Volleyball	19	6	3			
Basketball	18	6	19	2	1	1
Soccer	20	62	1			
Weightlifting	13	9	2	1		
Wrestling	13	4	1	1	2	1
Baseball	17	7				
Lacrosse	34	6		1	2	
Softball	11	2	2			
Tennis	10	4	1	1	1	
Track	13	12	32	6		
Water Polo	6	1				

October 20th Survey Results

Q: To increase African American Student Participation in extracurricular activities, there are barriers that may hinder a student's ability to properly prepare or hold a position throughout a season; athletic or academic.

Can you name three of the barriers?

Results:

- o Feeling of inferiority
- o Fear of asking for support with classwork
- o Referrals/suspensions
- o Lack of funding
- o Low self-efficacy
- o Lack of transportation
- o Fear of being turned down because of Race

Inferiority



Joint Plan Explanation of Artifacts for Action Steps

School District of Indian River County #SDIRCStrongerTogether

Date:	2/20/2021
Office/Department(s): Office of Strategic Planning & Support Services
Report generated by	: Julie Kastensmidt, Program Specialist Support Services
Action Step (please include the description provided in the District Progre Update Joint Plan):	
Explanation of Evidence:	The Superintendent's Student Advisory Council met on February 2, 2021 in the Joe Idlette, Jr. Teacher Education Center at the district office. This session of the Superintendent's Student Advisory Council focused on equitable access in extracurricular. A total of 17 students were present, representing all of our secondary schools. Students identified barriers and possible solutions to equitable access. Some examples of barriers identified include cost, transportation, time, lack of experience, and awareness. Attached is a summary of the student feedback, including possible solutions, and the PowerPoint from the session.
Results of Action Taken:	The information gathered from our students was shared with Mr. Eric Seymour, Director of Advocacy, Athletics, & Student Activities. Mr. Seymour is working in collaboration with the Office of Communications to increase awareness of extracurricular opportunities for our students. This is being done by creating a pamphlet with information of these opportunities at our secondary schools.

Reflection/Next Steps: The next step is to present the student's feedback to our school administrators with possible solutions schools can implement to ensure equitable access to extracurricular activities at each school by March 1, 2021. Next, Mr. Seymour will follow up with each school principal to ensure implementation and provide additional support.

Superintendent's Student Advisory Council Meeting February 2, 2021, 10:00 a.m. – 11:00 a.m. J. A. Thompson Administrative Center, Joe N. Idlette Jr. Teacher Education Center

Dr. Moore welcomed the students and announced that the activity for the meeting deals with equity and the power of opportunity with a focus on extracurricular activities for students.

The students were asked to brainstorm individually and in groups on the barriers and solutions for all students in regard to extracurricular activities. The Ground Rules were explained, and they included: Equity in Voice, Respectfulness in Spirit, and Balance in Perspective. The feedback protocol was reviewed, and the students were to pick a Facilitator, Recorder, Timekeeper, and a Reporter. Julie Kastensmidt and Libby Diehl asked the groups to brainstorm individually and write responses on their individual feedback sheet, for barriers and solutions. The process would be repeated with the students broken into groups. The final step for the students was to take one dot from their table and place it next to the solution they felt would have the greatest impact on students.

17 Students Participated

Barrier	Solution
Costs	Lower costs, offer fundraisers, get community
	members to sponsor, offer payment plans,
	school provided equipment
Transportation	Get rides from other students, more buses
Not enough time	Less homework
Awareness	Provide more information, better advertising
Don't meet the requirements	A Help Team
Some students are not as athletic as others	Offer conditioning before tryouts. Hire
	coaches with passion for the sport, provide
	different clubs.
No experience with a sport	Offer clinics prior to tryouts to teach
	fundamentals to students who have little to
	no experience with the activity.
Poor communication about opportunities	Posters or event board with dates and
	information, calls home about upcoming
	opportunities, ask teachers to share
	information, get students to make posters

Highlights from the individual brainstorming include:

Group brainstorming:

Group #1 – Dots placed

Barriers	Solutions
Transportation	Having buses, get rides from friends
Stress from schoolwork	Less homework, less of a prioritized deadline
	<mark>from teachers</mark> .
Mental block, feeling like you aren't good	More encouraging/positive mindset from
enough to join.	coaches, more inclusive mindset from players.
Having a job	

Group #2 – <mark>Dots</mark> placed	
Barriers	Solutions
Transportation	More afterschool transportation &
	afterschool buses, carpooling (afterschool
	buses should come at a more reasonable
	time.)
Cost	Schools should provide more equipment,
	lower prices, and uniforms.
COVID-19	Masks should be mandatory, and it could be
	more helpful to students/parents.
Physical forms/fitness	School nurse can help with keeping track of
	physical forms and may take them.
Need more information on topic & make topic	Students could make posters. It would be
more exciting	more exciting from a student point of view on
	the topic.

Group #3 – Dots placed

Barriers	Solutions			
Cost	A payment Plan			
Quality Coaches	Advisor evaluation from District (3 dots)			
Communication	Calendar of Events – set place			
	Use of technology for students			
Lack of ability	More conditioning – more information			
	More clubs			
Transportation	More afterschool buses for more than 1 or 2			
	days			
Cost	Grade activity scholarship (8 dots) (If student			
	maintains a certain grade, they receive a			
	scholarship to pay for he/she to participate in			
	the activity.)			

Poor Comunication Better Communication (newsletter)

Group #4 – Dots placed

Barriers	Solutions		
COVID	Increase social distance precautions and		
	informing students of the reasons why it is		
	important <mark>(1 Dot)</mark>		
Mind-Set	Creating a feeling of a safer environment,		
	including a more fun space to increase or		
	make a better mind-set.		
Expenses	Do school fundraisers to bring awareness or		
	creating a GoFundMe. <mark>(1 Dot)</mark>		
Transportation	Having more buses carry them home.		

Superintendent's Student Advisory Council

David K. Moore, Ed.D. School District of Indian River County February 2, 2021





1

Today's Focus

Extracurricular Activities

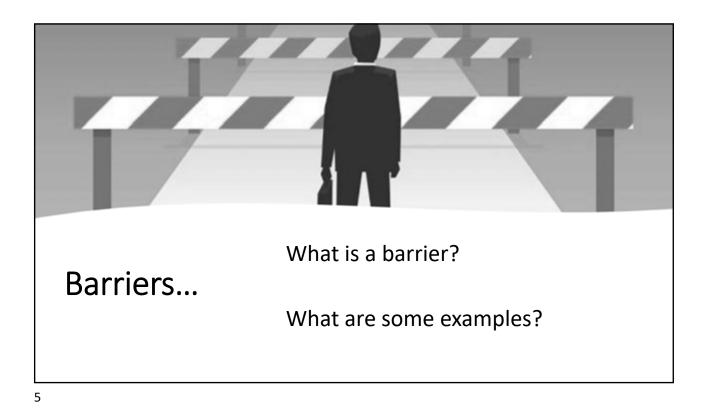


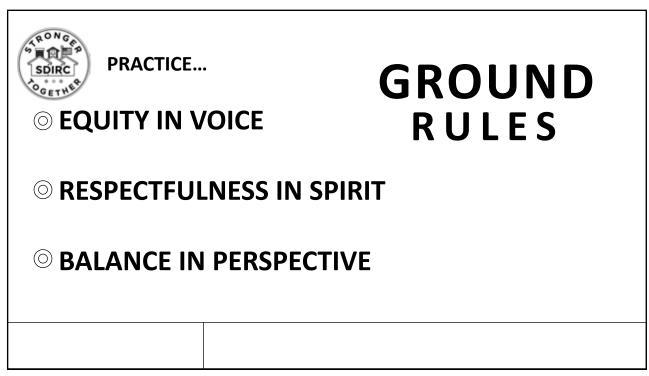
Extracurricular Activities

Strengths	Strongly Agree	Agree	Neither Agree Nor Disagree	Disagree	Strongly Disagree
Extracurricular activities are able to meet on standard grounds even with COVID precautions in place.	3	2		1	
Whether online or in person, extracurricular activities are available to everyone.	4		2		
Safety within these activities are taken as seriously as it would with any school activity.	4	1		1	1

Opportunities for Growth	Strongly Agree	Agree	Neither Agree Nor Disagree	Disagree	Strongly Disagree
Improve the hiring of athletic directors due to the unfortunate outcomes being presented.	2	3			
Implementing a person or a page on the district website that explains specific guidelines.	5	1			
Diversity in the activities provided by the schools.	2	4			
Reinforce COVID guidelines while still maintaining the joy of the activities.	10	1			

*When asked about equitable participation of students in extracurricular activities, responses indicated that students thought there was the opportunity for all students to participate, but there needs to be increased communication of the whole range of extracurricular activities available at schools.





FEEDBACK PROTOCOL

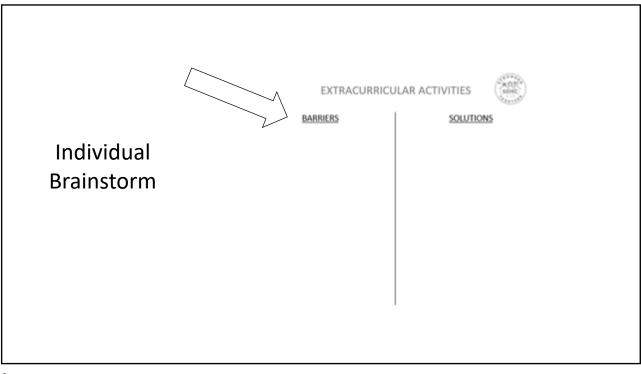
Getting Started

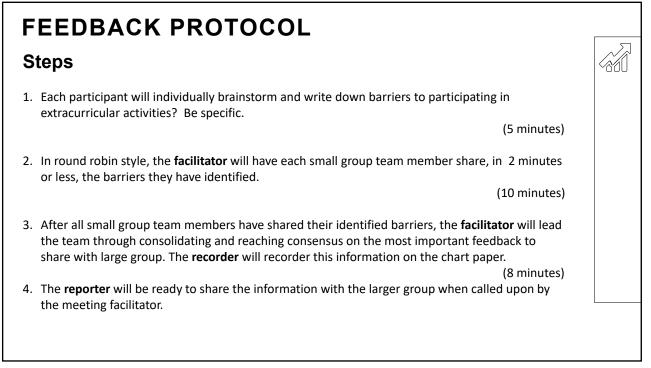
- 1. Identify a facilitator, recorder, timekeeper, and reporter.
 - **Facilitator:** Responsible for keeping the group on task and focused on the protocol.
 - **Recorder:** Record notes according to the protocol.
 - **Timekeeper:** Responsible for monitoring times and informing the facilitator when allotted times are exceeded.
 - **Reporter:** Responsible for sharing out the small group feedback with the large group in a succinct manner.

7

8

FEEDBACK PROTOCOL	
Steps	
 Each participant will individually brainstorm and write down barriers to participating in extracurricular activities? Be specific. 	
(5 minutes)	
In round robin style, the facilitator will have each small group team member share, in 2 minutes or less, the barriers they have identified.	
(10 minutes)	
 After all small group team members have shared their identified barriers, the facilitator will lead the team through consolidating and reaching consensus on the most important feedback to share with large group. The recorder will recorder this information on the chart paper. (8 minutes) 	
4. The reporter will be ready to share the information with the larger group when called upon by the meeting facilitator.	





Share Out

11




Possible Solutions...

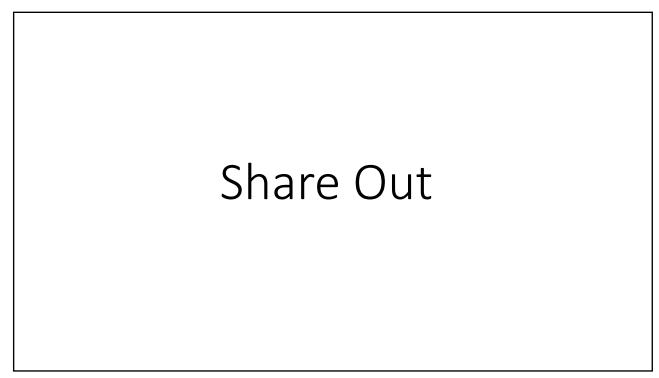
What is a solution?

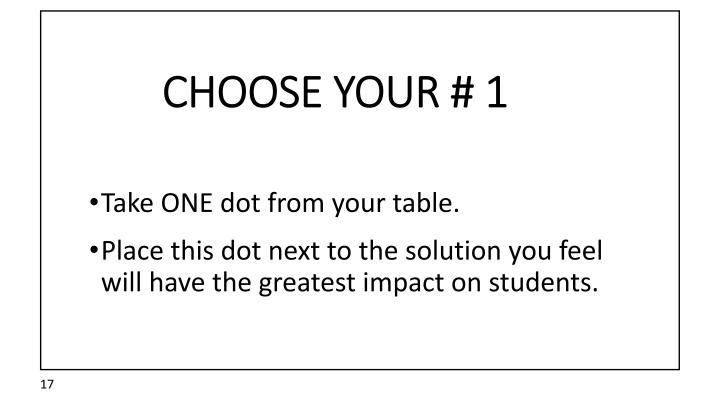
What are some examples?

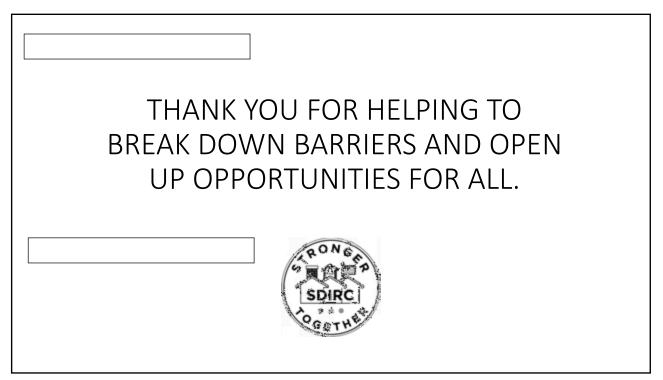
FEEDBACK PROTOCOL	
Steps	
 Each participant will individually brainstorm and write down possible solutions to participating in extracurricular activities? Be specific. 	
(5 minutes)	
2. In round robin style, the facilitator will have each small group team member share, in 2 minutes or less, the possible solutions they have identified.	
(10 minutes)	
 After all small group team members have shared their possible solutions, the facilitator will lead the team through consolidating and reaching consensus on the most important feedback to share with large group. The recorder will recorder this information on the chart paper. (8 minutes) 	
 The reporter will be ready to share the information with the larger group when called upon by the meeting facilitator. 	



FEEDBACK PROTOCOL	
Steps	
 Each participant will individually brainstorm and write down possible solutions to participating in extracurricular activities? Be specific. 	
(5 minutes)	
 In round robin style, the facilitator will have each small group team member share, in 2 minutes or less, the possible solutions they have identified. (10 minutes) 	
(10 minutes)	
 After all small group team members have shared their possible solutions, the facilitator will lead the team through consolidating and reaching consensus on the most important feedback to share with large group. The recorder will recorder this information on the chart paper. 	
(8 minutes) 4. The reporter will be ready to share the information with the larger group when called upon by	
the meeting facilitator.	









Joint Plan Explanation of Artifacts for Action Steps

School District of Indian River County #SDIRCStrongerTogether

Date:	2/18/2021
Office/Department(s)	: Office of Strategic Planning & Support Services (submitting documentation provided by secondary schools). Department of Strategic Initiatives & Systems Compliance
Report generated by:	Dr. Christina Jacobs, Director of Strategic Initiatives & Systems Compliance
Action Step (please include the description provided in the District Progres Update Joint Plan):	 Joint Plan Section IX - Extracurricular Hold African American Student Council meetings at high schools to continue to gather feedback related to their perceptions of their school experiences.
Explanation of Evidence:	The attached shows evidence (i.e., meeting agendas and meeting dates) of secondary schools that have held African American Student Council meetings from January 4, 2021 up through February 18, 2021 of Quarter 3 of the 2020-2021 academic year. African American Student Council meetings provide a leadership opportunity for African American secondary students. During these meetings, students are asked to provide feedback related to topics that impact their school experiences, as well as engage in planning for school events. The gathering of feedback from African American students on a consistent basis provides vital information in the identification of barriers that may or may not be unique to each school and contribute to inequitable school experiences and disparities in educational outcomes.
Results of Action Taken:	Updated information related to student feedback will be submitted by secondary schools through the Quarter 3 Update of the African American Achievement Plan.

Reflection/Next Steps: Feedback gathered during African American Student Council meetings should continue to be used to create culturally relevant learning experiences for African American students, as well as generate strategies and support improvements aimed at equitable access and positive, supportive school climates for African American students.



African American Student Council Meeting

January 20/21

9:30 A.M.

AGENDA

Old Business

Reading of Last Month's Minutes

Student Grades

New Business

Positive Rewards (PBIS)

Leadership

Black History Month

Sharing and Concerns



African American Student Council Meeting

January 20/21

9:30 A.M.

SIGN-IN SHEET

African American Student Council

Meeting Minutes

January, 2021

Meeting Time: 9:40 A.M. – 10:20 A.M.

Attendees:

Daryiall Brown – Principal

Sharette Ferguson – Sponsor



Meeting called to order- 9:40 A.M.

Read minutes from November/December, 2020

Adoption of the Minutes: 1st

Grades

Spoke with students briefly about maintaining grades

Move to Begin New Business: 1st -Mr. Brwon 2nd -

2nd -

New Business

PBIS

Mr. Brown Explained PBIS and asked for suggestions Suggestions:

Music Showcase, Card Games, Basketball Game, Grilling Kristie Shields – Treasure Coast College- Give talk about Vocation Dr. Katy Nall – IRSC- Give talk about Vocation offerings • Leadership

Mrs. Ferguson led a conversation regarding students conducting themselves as leaders on campus

Mrs. Ferguson is looking for candidates for Superintendent's Council

Black History

Students suggested having speakers come in and give talks Mr. Brown gave a brief Black History lesson about the Gifford area

• Shares/Concerns

Students have no concerns at this time

volunteered for Superintendent's Council

Mr. Brown moved to adjourn meeting - 2nd -

Meeting adjourned at 10:20 A.M.



6500 57th Street • Vero Beach, Florida, 32967 • Telephone: 772-564-3000 • Fax: 772-564-3054

MEETING /TRAINING AGENDA FORM

DATE: 1/14/2021

SUBJECT: African American Student Council Meeting - Honoring our commitment to improving ourselves, our school, and our community.

Follw-up from last month's meeting:

- **Review Individual Goal Setting Progress**
- Black History Month Activities (Finalize)
 - Morning Anouncement Bios
 - Door Decorating Contest
 - Spirit Week Activities

Recurring Agenda Items:

- Learning Environment suggestions
- Opportunities for inclusion in sports and other extracurricular activities
- Improvements for Distance Learning •

New Agenda Items:

- Service-Learning Project discussion
- Ideas for 3rd qtr. recoginitions

ATTENDEES:

Marsha Reese- Sponsor

3- 6th graders 6-7th graders 4-8th graders

"Educate and inspire every student to be successful"

Teri L. Barenborg Tiffany M. Justice District 1 District 2 District 3 District 4 **District 5** "Serving ALL students with excellence"

Equal Opportunity Educator and Employer

Meeting Agenda for 10/8/2020

- Ice Breaker
- Greeting/Introduction
- Group Purpose
- Wrap-up

Meeting Agenda for 11/5/2020

- Ice Breaker
- Briefing from District Personnel-Eric Seymour
- Student Feedback Survey
- Discussion/Shared Experiences

Meeting Agenda for 12/3/2020

- Ice Breaker Game
- Group Session (debrief of survey results)
- Sharing of personal experiences
- Wrap-up

Meeting Agenda for 1/14/2021

- Ice Breaker
- Planning of Black History Month event/activity
- Wrap-up

Meeting Agenda for 2/4/2021

- Ice Breaker
- Finalize plans of Black History Month event/activity
- Code of Conduct Meeting w/District Personnel
- Wrap-up

Storm Grove Middle School African American Achievement Student Council February 18, 2021 9:30am

- Sports do you play a sport? Why? Why not?
- Clubs are in any clubs? Why? Why not?
- Bootcamps incentives
 - o **Food**
 - o **Gym time**
 - Drawings for gift cards
 - Football/basketball tickets for high school
- Becoming a teacher in IRC
 - New future educator club
 - What would appeal to you?
- Extra class period if you had an extra class period in the day what would like as an enrichment class?
 - Time during the school day for homework
 - Tutoring
 - Learn something new (instrument, language, sport)
 - Science fair project

VBHS AFRICAN AMERICAN STUDENT COUNCIL MEETING AGENDA

January 14, 2021

Call to Order	START 2:15 - END 3:00		
Approval of Agenda Roll Call	Agenda Approved		
Approval of Minutes	Minutes approved		
Old Business			
Finance Report - no change still \$44.00 remain from candy cane sales			
Committee Report	Committee Report		
Announcements			
New Business			
New Fundraiser			
Black history month ide	235		
Door decorating			

Black history posters

Future ideas to be talked about in next meeting

VBHS AFRICAN AMERICAN STUDENT COUNCIL MEETING AGENDA

February 2, 2021

Call to (Drder	START 2:20 pm - END 2:45 pm					
Approv Roll Cal	al of Agenda	Agenda Approved, 9-0					
in car	δ,						
Approv	al of Minutes	Minutes Approved, 9-0					
Old Bus	Old Business						
	Finance Report - no change in finance, \$44.00 remain from candy cane sales						
	Committee Report- Announcements						
New Bu	isiness						
	Senior Skip Day						
	New Fundraiser Ideas						
	Black history month ideas						
	Door decorating						
	Black history posters						
	Recruitment						

Agenda SRMS African American Student Advisory Council Thursday, February 4, 2021

- I. Introductions & Welcome
- II. Updates on Extracurricular Clubs
- III. "I Can, I Will" presentation
- IV. Areas of Improvement (Sticky Note Activity)a. If you could improve one thing at SRMS what would it be?
- V. Next meeting date
 - a. March 4, 2021 in the Media Center
 - b. Council Ideas--upcoming events, activities, topics to address

GIFFORD MIDDLE SCHOOL

<u> African American Student Council</u>

We are committed to providing you with the best equitable educational experience possible, so we welcome your input and feedback. Please fill out this questionnaire and place it in the box in the bin. Thank you.

Do you feel that the instruction you are receiving from MOST of you teachers is preparing you for high school?

Yes-A		No-B			
Do you have trus	ted adult(S) on	campus?			
□ YES, if yes who?		□ NO			
Are you taking/involvec	d in				
Advanced Placement/High School Credit Class					
		□ Yes □ No			
Athletic Team		🗆 Yes 🗆 No			
Fine Arts(Art/Band/Cho	rus/Orchestra)	□ Yes □ No			
Of the years you have attended GMS have you received any special recognitions? (Student of the Month/Honor Roll/Perfect attendance etc.)					
□ Yes		0			
Do you receive enough activities/events?	information at	pout upcoming			
□ Yes		0			
If asked by a new family school to send their chil GMS as a school of cho Yes	dren would you ice?	recommend			
	1 1 1 1 1	\cap			
		0			
Please rate your overall experience at GMS?					
		ocial			

GIFFORD MIDDLE SCHOOL

Do your teachers actively communicate expectations?

□ Yes | □ No

Do you receive support from your teachers to be a successful student ?

□ Yes | □ No

	Why,	or	why	not?
--	------	----	-----	------

If you could change one thing at GMS what would it be?

Do you feel like diversity is celebrated/recognized?

Do your parent/guardians actively communicate with your teachers(email/phone calls/focus message) etc.

Please share any additional comments or suggestions.





<u>2/23/2021</u>

WELCOME/INTRODUCTIONS

PURPOSE/GOAL(S)

EXPECTATIONS OF THE AASC

COMPLETE THE SURVEY

NEXT MEETING 3/16

NOTES:

SIGN IN SHEET

LAST NAME	FIRST NAME